

BALLARAT NORTH

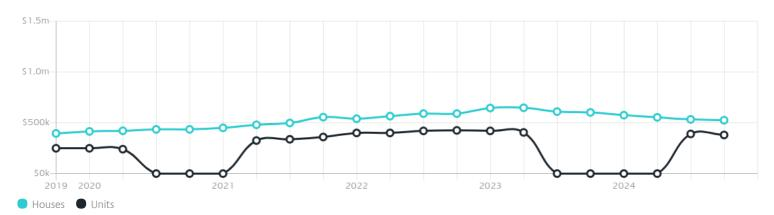
Suburb Report


# Know your neighbourhood.

## **Property Prices**

Median House Price		Median Unit Price	Median Unit Price <sup>*</sup>			
Median	Quarterly Price Change	Median	Quarterly Price Change			
\$525k	-1.59%↓	\$380k	-2.56%			

#### Quarterly Price Change<sup>\*</sup>





## Surrounding Suburbs

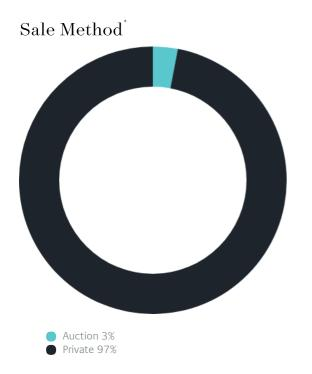
 $Median \ House \ Sale \ Price^{`}$ 

Lake Wendouree \$1,147,500	
Nerrina \$733,000	
Brown Hill \$625,000	
Alfredton \$610,000	
Newington \$590,000	
Black Hill \$577,000	
Invermay Park \$550,000	
Mount Pleasant \$460,000	
Ballarat East \$455,000	
Redan \$440,000	

#### Median Unit Sale $\operatorname{Price}^{^*}$

Lake Wendouree \$535,000	
Ballarat East \$395,000	
Brown Hill \$380,000	
Redan \$358,000	
Alfredton \$345,250	

#### Sales Snapshot



Median Days on Market<sup>^</sup> 75 days

 $Average \ Hold \ Period^*$ 

5.6 years

Insights

Dwelling Type <sup>^</sup>	Ownership
Houses 82% Units 18%	Owned Outright 39% • Mortgaged 33% • Rented 28%
Population <sup>^</sup>	Median Asking Rent per week <sup>*</sup>
4,041	\$393
Population Growth $$ $2.96\%$	Rental Yield <sup>*</sup> 3.89%
Median Age <sup>^</sup> 43 years	Median Household Size $$ 2.2 people

### Sold Properties<sup>~</sup>

#### Discover a snapshot of the most recent results for this suburb, to view the full 12 months of sales history, please go to jelliscraig.com.au/suburbinsights

Address		Bedrooms	Туре	Price	Sold
	334 Walker St Ballarat North	3	House	\$500,000	31 Jan 2025
	2/1204 Havelock St Ballarat North	3	Unit	\$477,500	28 Jan 2025
	916 Armstrong St.N Ballarat North	3	House	\$580,000	22 Jan 2025
	16 Howitt St Ballarat North	3	House	\$452,500	22 Jan 2025
	1/914 Ligar St Ballarat North	2	Unit	\$325,000	20 Jan 2025
	13/326 Walker St Ballarat North	2	Townhouse	\$290,000	16 Jan 2025
	226 Walker St Ballarat North	4	House	\$530,000	14 Jan 2025
	1107 Lydiard St.N Ballarat North	3	House	\$486,000	17 Dec 2024
	1103 Doveton St.N BALLARAT NORTH	3	House	\$417,500	17 Dec 2024
	3 GORDONIA Ct BALLARAT NORTH	3	House	\$565,000	17 Dec 2024
	4/326 Walker St Ballarat North	2	House	\$295,000	09 Dec 2024
	26/326 Walker St BALLARAT NORTH	2	Unit	\$309,950	09 Dec 2024

## Sold Properties<sup>~</sup>

Address		Bedrooms	Туре	Price	Sold
	324 Landsborough St Ballarat North	4	House	\$575,000	05 Dec 2024
	920 Havelock St BALLARAT NORTH	3	House	\$455,000	04 Dec 2024
	14 Robert Dr Ballarat North	4	House	\$635,000	26 Nov 2024
	37 Scenic Cr Ballarat North	3	House	\$567,000	25 Nov 2024
	1/1204 Havelock St Ballarat North	3	Townhouse	\$630,000	25 Nov 2024
	214 Simpson St Ballarat North	3	House	\$650,000	21 Nov 2024
	11 Lavinia Dr Ballarat North	3	Townhouse	\$420,000	19 Nov 2024
	18 Hillside Dr Ballarat North	4	House	\$770,000	19 Nov 2024
	1/16 Aquila Ct Ballarat North	2	House	\$260,000	18 Nov 2024
	7 Rumler Ct Ballarat North	4	House	\$710,000	15 Nov 2024
	19 Lilley St Ballarat North	3	House	\$447,300	15 Nov 2024
- U. I."	9 Paling St Ballarat North	3	House	\$480,000	15 Nov 2024

## Sold Properties<sup>\*</sup>

Address		Bedrooms	Туре	Price	Sold
	2/15 Aquila Ct Ballarat North	2	Unit	\$238,000	07 Nov 2024
	3 Dunrobin Ct Ballarat North	3	House	\$485,000	04 Nov 2024
	1/136 Moola St Ballarat North	2	Unit	\$372,600	01 Nov 2024
	4/905 Lydiard St.N Ballarat North	2	Unit	\$330,000	01 Nov 2024
	501 Walker St BALLARAT NORTH	3	House	\$620,000	31 Oct 2024
	4/315 Walker St Ballarat North	3	House	\$385,000	30 Oct 2024
	3 Loader Ct Ballarat North	4	House	\$700,000	25 Oct 2024
	1010 Lydiard St.N Ballarat North	3	House	\$470,000	24 Oct 2024
Dunut	2 Stanley St Ballarat North	3	House	\$550,000	24 Oct 2024
	10 Woodside Ct Ballarat North	5	House	\$825,000	20 Oct 2024
	9 Gordonia Ct Ballarat North	3	House	\$490,000	13 Oct 2024
	1022 Lydiard St.N Ballarat North	3	House	\$445,000	11 Oct 2024



Ballarat Office 1211 Sturt Street, Ballarat 03 5329 2500

jelliscraig.com.au

Data is current as of PDF generation date 01/02/2025

\* Updated Quarterly for the past 12 months

^ Updated daily for the past quarter

~ Updated daily: 33 recent results.

This publication contains data, analytics, statistics and other information supplied by PROPERTYDATAONLINE PTY LTD (PropertyData). The data provided in this publication is of a general nature and should not be construed as specific advice or relied upon in lieu of appropriate professional advice.

PropertyData relies upon data supplied by third parties and while the data is checked and reviewed, PropertyData does not warrant the accuracy or completeness of the information to the full extent permitted by the law and excludes all loss or damage howsoever arising (including through negligence) in connection with the data supplied by PropertyData. The State of Victoria owns the copyright in the Property Sales Data and reproduction of that data in any way without the consent of the State of Victoria will constitute a breach of the Copyright Act 1968 (cth). The State of Victoria does not warrant the accuracy or completeness of the Property Sales Data and any person using or relying upon such information does so on the basis that the State of Victoria accepts no responsibility or liability whatsoever for any errors, faults, defects or omissions in the information supplied.