

BAYSWATER NORTH

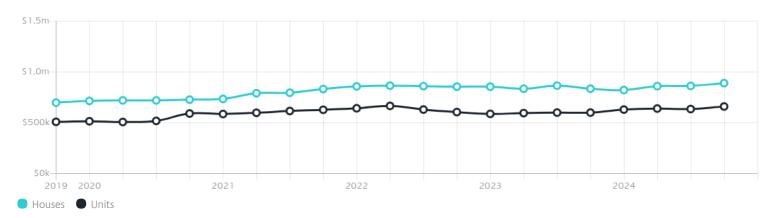
Suburb Report


Know your neighbourhood.

Property Prices

| Median House Price | | Median Unit Pric | Median Unit Price | | |
|--------------------|------------------------|------------------|------------------------|--|--|
| Median | Quarterly Price Change | Median | Quarterly Price Change | | |
| \$890k | 3.18% | \$660k | 3.93%↑ | | |

Quarterly Price Change^{*}





Surrounding Suburbs

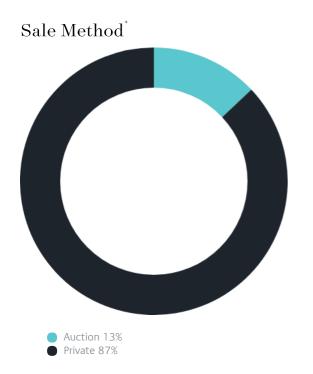
 ${\rm Median\ House\ Sale\ Price}^{^{*}}$

| Wantirna South \$1,260,000 |
|----------------------------|
| Croydon Hills \$1,190,000 |
| Wantirna \$1,100,000 |
| Heathmont \$1,030,000 |
| Ringwood East \$1,015,000 |
| Scoresby \$976,500 |
| The Basin \$915,000 |
| Bayswater North \$890,000 |
| Bayswater \$865,000 |
| Boronia \$839,000 |

$Median \ Unit \ Sale \ Price^{^*}$

| Scoresby \$740,000 | |
|---------------------------|--|
| Ringwood East \$729,000 | |
| Wantirna \$705,000 | |
| Wantirna South \$690,000 | |
| Heathmont \$681,500 | |
| Boronia \$666,000 | |
| Bayswater North \$660,000 | |
| Bayswater \$653,000 | |

Sales Snapshot



Auction Clearance Rate^{*} 88.89%

Median Days on Market

24 days

Average Hold Period^{*}

6.7 years

Insights

| Dwelling Type [^] Houses 80% Units 20% | Ownership [^] Owned Outright 30% Mortgaged 49% Rented 21% |
|--|---|
| Population | Median Asking Rent per week |
| 9,014 | \$600 |
| Population Growth | Rental Yield [*] |
| 2.56% | 3.55% |
| Median Age | Median Household Size |
| 38 years | 2.5 people |

Sold Properties[~]

Discover a snapshot of the most recent results for this suburb, to view the full 12 months of sales history, please go to jelliscraig.com.au/suburbinsights

| Address | | Bedrooms | Туре | Price | Sold |
|---------|--|----------|------------------|-----------|-------------|
| | 185 Bayswater Rd BAYSWATER NORTH | 3 | House | \$657,500 | 30 Jan 2025 |
| | 2 Huntingdon Av Bayswater North | 3 | House | \$790,000 | 29 Jan 2025 |
| | 2 Kendale Ct Bayswater North | 3 | House | \$930,000 | 23 Jan 2025 |
| | 28 Wonthulong Dr Bayswater North | 4 | House | \$910,000 | 23 Jan 2025 |
| | 22/191 Bayswater Rd Bayswater North | 3 | Townhouse | \$790,000 | 13 Jan 2025 |
| | 1 Hamilton Rd BAYSWATER NORTH | 4 | House | \$805,000 | 13 Jan 2025 |
| | 3/41 Elmhurst Rd Bayswater North | 3 | Townhouse | \$828,500 | 07 Jan 2025 |
| | 12/16-18 Hamilton Rd Bayswater North | 2 | Unit | \$590,000 | 28 Dec 2024 |
| | 21/346-354 Bayswater Rd Bayswater North | 2 | House | \$645,000 | 23 Dec 2024 |
| | 3/1-3 Elmhurst Rd Bayswater North | 3 | Unit | \$660,000 | 17 Dec 2024 |
| | 3/4 Fisher Ct Bayswater North | 3 | Strata Unit/Flat | \$720,000 | 13 Dec 2024 |
| | 7 White Av Bayswater North | 4 | House | \$680,000 | 12 Dec 2024 |

Sold Properties^{*}

| Address | | Bedrooms | Туре | Price | Sold |
|-------------|--|----------|---------------------|-------------|-------------|
| | 336 Colchester Rd Bayswater North | 4 | House | \$790,000 | 11 Dec 2024 |
| | 3/197 Bayswater Rd Bayswater North | 2 | Townhouse | \$630,000 | 10 Dec 2024 |
| | 2/266 Bayswater Rd Bayswater North | 2 | Unit | \$640,000 | 10 Dec 2024 |
| | 6 Fernhill La Bayswater North | 4 | House | \$1,106,500 | 08 Dec 2024 |
| | 266 Colchester Rd Bayswater North | 4 | House | \$805,000 | 07 Dec 2024 |
| | 45 Baker Rd Bayswater North | 4 | House | \$1,060,000 | 04 Dec 2024 |
| | 6 Gaine Ct Bayswater North | 4 | House | \$975,000 | 04 Dec 2024 |
| | 17/191 Bayswater Rd Bayswater North | 3 | Townhouse | \$795,000 | 02 Dec 2024 |
| | 11/6 Jasmine Rd Bayswater North | 3 | Flat/Unit/Apartment | \$795,000 | 01 Dec 2024 |
| | 28/346 Bayswater Rd Bayswater North | 2 | Flat/Unit/Apartment | \$506,000 | 30 Nov 2024 |
| 1 10 41 112 | 5 Fairford Ct Bayswater North | 3 | House | \$880,500 | 30 Nov 2024 |
| | 342 Colchester Rd Bayswater North | 3 | House | \$760,000 | 29 Nov 2024 |

Sold Properties^{*}

| Address | | Bedrooms | Туре | Price | Sold |
|--------------------|--|----------|------------------|-----------|-------------|
| | 31 Ramsay St Bayswater North | 4 | House | \$925,000 | 29 Nov 2024 |
| ATD | 9/191 Bayswater Rd Bayswater North | 2 | Townhouse | \$690,000 | 26 Nov 2024 |
| | 21 Wattle Rd Bayswater North | 2 | House | \$715,000 | 26 Nov 2024 |
| Lamper | 2/16 Central Av Bayswater North | 3 | Unit | \$800,000 | 25 Nov 2024 |
| | 10/24-28 Glen Park Rd BAYSWATER NORTH | 2 | Unit | \$560,000 | 22 Nov 2024 |
| Harden and Andreas | 318 Colchester Rd Bayswater North | 4 | House | \$865,000 | 22 Nov 2024 |
| | 2/41 Illawara Cr Bayswater North | 3 | Unit | \$665,000 | 21 Nov 2024 |
| | 1/2-6 Hamilton Rd BAYSWATER NORTH | 3 | Unit | \$670,000 | 20 Nov 2024 |
| | 14/6 Jasmine Rd Bayswater North | 3 | Strata Unit/Flat | \$705,741 | 19 Nov 2024 |
| Ray White | 17 Kalawar Av Bayswater North | 4 | House | \$980,000 | 16 Nov 2024 |
| | 27 Hamilton Rd Bayswater North | 3 | House | \$840,500 | 16 Nov 2024 |
| | 46 Sherman Dr Bayswater North | 3 | House | \$910,000 | 15 Nov 2024 |



Ringwood Office 90 Maroondah Hwy, Ringwood 03 9870 6211

jelliscraig.com.au

Data is current as of PDF generation date 01/02/2025

* Updated Quarterly for the past 12 months

^ Updated daily for the past quarter

~ Updated daily: 33 recent results.

This publication contains data, analytics, statistics and other information supplied by PROPERTYDATAONLINE PTY LTD (PropertyData). The data provided in this publication is of a general nature and should not be construed as specific advice or relied upon in lieu of appropriate professional advice.

PropertyData relies upon data supplied by third parties and while the data is checked and reviewed, PropertyData does not warrant the accuracy or completeness of the information to the full extent permitted by the law and excludes all loss or damage howsoever arising (including through negligence) in connection with the data supplied by PropertyData. The State of Victoria owns the copyright in the Property Sales Data and reproduction of that data in any way without the consent of the State of Victoria will constitute a breach of the Copyright Act 1968 (cth). The State of Victoria does not warrant the accuracy or completeness of the Property Sales Data and any person using or relying upon such information does so on the basis that the State of Victoria accepts no responsibility or liability whatsoever for any errors, faults, defects or omissions in the information supplied.