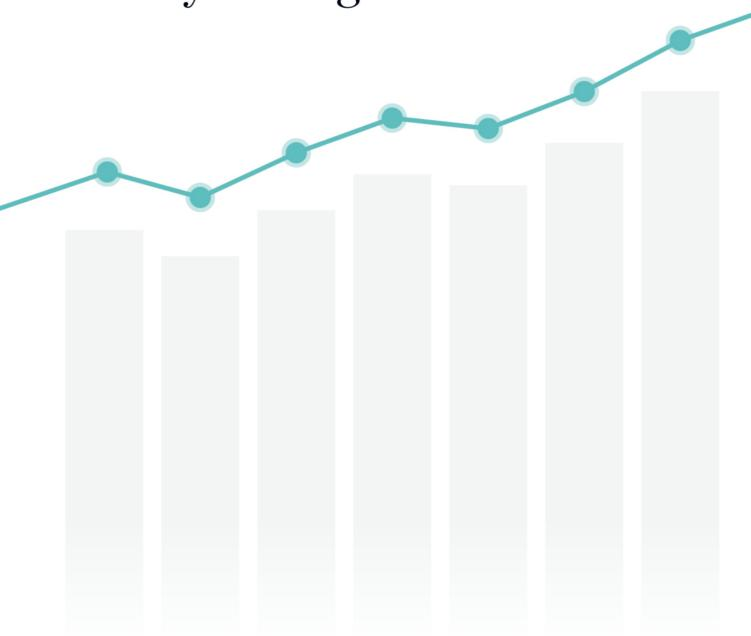


BAYSWATER NORTH

Suburb Report

Know your neighbourhood.



Property Prices

Median House Price

Median Unit Price

Median

Quarterly Price Change

Median

Quarterly Price Change

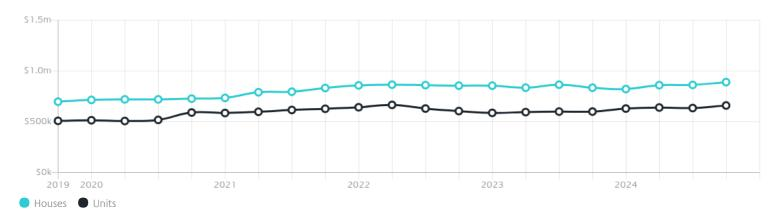
\$890k


3.18% ↑

\$660k

3.93% ↑

Quarterly Price Change





Surrounding Suburbs

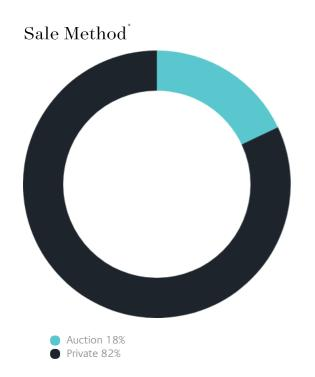
Median House Sale Price

Wantima South \$1,260,000
Croydon Hills \$1,190,000
Wantirna \$1,100,000
Heathmont \$1,030,000
Ringwood East \$1,015,000
Scoresby \$976,500
The Basin \$915,000
Bayswater North \$890,000
Bayswater \$865,000
Boronia \$839,000

Median Unit Sale Price

Scoresby \$740,000	
Ringwood East \$729,000	
Wantirna \$705,000	
Wantirna South \$690,000	
Heathmont \$681,500	
Boronia \$666,000	
Bayswater North \$660,000	
Bayswater \$653,000	

Sales Snapshot



Auction Clearance Rate

88.89%

Median Days on Market

23 days

Average Hold Period*

6.7 years

Insights

Dwelling Type

Houses 80%
Units 20%

Population [^]

9,014

Population Growth

2.56%

Median Age[^]

38 years

Ownership



Owned Outright 30% Mortgaged 49% Rented 21%

Median Asking Rent per week*

\$600

Rental Yield*

3.55%

Median Household Size

2.5 people

Sold Properties^a

Discover a snapshot of the most recent results for this suburb, to view the full 12 months of sales history, please go to jelliscraig.com.au/suburbinsights

Address		Bedrooms	Туре	Price	Sold
	21/1-3 Connolly Cr Bayswater North	2	Unit	\$543,000	24 Feb 2025
	10 Marraroo Cl Bayswater North	4	House	\$1,013,500	17 Feb 2025
	28 Baker Rd BAYSWATER NORTH	3	House	\$750,000	15 Feb 2025
	215 Bayswater Rd Bayswater North	3	House	\$765,000	15 Feb 2025
	10/37-41 Glen Park Rd Bayswater North	2	Unit	\$535,000	13 Feb 2025
	1 Aloah St.E Bayswater North	3	House	\$845,000	10 Feb 2025
	93 Canterbury Rd Bayswater North	3	House	\$869,000	10 Feb 2025
	65 Allambanan Dr Bayswater North	4	House	\$1,060,000	10 Feb 2025
	1/5 Bungalook Rd.E Bayswater North	2	Unit	\$647,000	08 Feb 2025
	8/56-60 Hamilton Rd Bayswater North	2	Unit	\$645,000	05 Feb 2025
	1/48 Elmhurst Rd Bayswater North	2	Unit	\$637,000	04 Feb 2025
	7 / 14 Tintern Av Bayswater North	2	Unit	\$467,200	31 Jan 2025

Sold Properties²

Address		Bedrooms	Туре	Price	Sold
	19/31-35 Glen Park Rd Bayswater North	2	Unit	\$565,000	31 Jan 2025
	185 Bayswater Rd BAYSWATER NORTH	3	House	\$657,500	30 Jan 2025
	2 Huntingdon Av Bayswater North	3	House	\$790,000	29 Jan 2025
	29/26-28 Hamilton Rd BAYSWATER NORTH	2	Unit	\$600,000	29 Jan 2025
TI Jun 1 1	2 Kendale Ct Bayswater North	3	House	\$930,000	23 Jan 2025
	28 Wonthulong Dr Bayswater North	4	House	\$910,000	23 Jan 2025
	22/191 Bayswater Rd Bayswater North	3	Townhouse	\$790,000	13 Jan 2025
	1 Hamilton Rd BAYSWATER NORTH	4	House	\$805,000	13 Jan 2025
	10/6 Jasmine Rd Bayswater North	3	Strata Unit/Flat	\$790,000	12 Jan 2025
	3/41 Elmhurst Rd Bayswater North	3	Townhouse	\$828,500	07 Jan 2025
	12/16-18 Hamilton Rd Bayswater North	2	Unit	\$590,000	28 Dec 2024
	21/346-354 Bayswater Rd Bayswater North	2	House	\$645,000	23 Dec 2024

Sold Properties²

Address		Bedrooms	Туре	Price	Sold
	3 / 1-3 Elmhurst Rd Bayswater North	3	Unit	\$660,000	17 Dec 2024
	6/361 Bayswater Rd Bayswater North	2	Flat/Unit/Apartment	\$520,000	14 Dec 2024
	3/4 Fisher Ct Bayswater North	2	Townhouse	\$720,000	13 Dec 2024
	7 White Av Bayswater North	4	House	\$680,000	12 Dec 2024
	336 Colchester Rd Bayswater North	4	House	\$790,000	11 Dec 2024
	2/266 Bayswater Rd Bayswater North	2	Unit	\$640,000	10 Dec 2024
	3/197 Bayswater Rd Bayswater North	2	Townhouse	\$630,000	10 Dec 2024
an i	6 Fernhill La Bayswater North	4	House	\$1,106,500	08 Dec 2024
Note of	266 Colchester Rd Bayswater North	4	House	\$805,000	07 Dec 2024
V.D. Marile	45 Baker Rd Bayswater North	4	House	\$1,060,000	04 Dec 2024
A Ten Pillian	6 Gaine Ct Bayswater North	4	House	\$975,000	04 Dec 2024
	17/191 Bayswater Rd Bayswater North	3	Townhouse	\$795,000	02 Dec 2024



Ringwood Office 90 Maroondah Hwy, Ringwood 03 9870 6211

jelliscraig.com.au

Data is current as of PDF generation date 01/03/2025

- * Updated Quarterly for the past 12 months
- ^ Updated daily for the past quarter
- ~ Updated daily: 33 recent results.

This publication contains data, analytics, statistics and other information supplied by PROPERTYDATAONLINE PTY LTD (PropertyData). The data provided in this publication is of a general nature and should not be construed as specific advice or relied upon in lieu of appropriate professional advice.

PropertyData relies upon data supplied by third parties and while the data is checked and reviewed, PropertyData does not warrant the accuracy or completeness of the information to the full extent permitted by the law and excludes all loss or damage howsoever arising (including through negligence) in connection with the data supplied by PropertyData. The State of Victoria owns the copyright in the Property Sales Data and reproduction of that data in any way without the consent of the State of Victoria will constitute a breach of the Copyright Act 1968 (cth). The State of Victoria does not warrant the accuracy or completeness of the Property Sales Data and any person using or relying upon such information does so on the basis that the State of Victoria accepts no responsibility or liability whatsoever for any errors, faults, defects or omissions in the information supplied.