

BAYSWATER NORTH

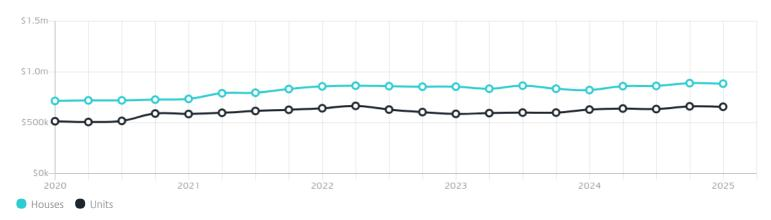
Suburb Report


Know your neighbourhood.

Property Prices

Median House Price		Median Unit Price [*]	
Median	Quarterly Price Change	Median	Quarterly Price Change
\$885k	-0.56%	\$658k	-0.60%↓

Quarterly Price Change^{*}





Surrounding Suburbs

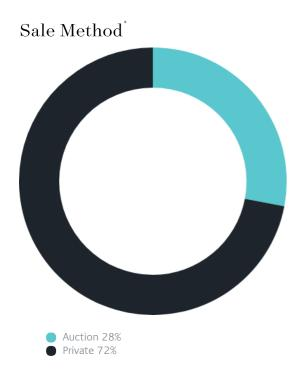
${\rm Median\ House\ Sale\ Price}^{^{*}}$

Wantirna South \$1,250,000	
Croydon Hills \$1,155,600	
Wantirna \$1,100,000	
Heathmont \$1,035,000	
Ringwood East \$1,001,500	
Scoresby \$975,000	
Bayswater North \$885,000	
Bayswater \$879,000	
The Basin \$867,500	
Boronia \$849,000	

${\rm Median}\ {\rm Unit}\ {\rm Sale}\ {\rm Price}^{^*}$

Scoresby \$767,500	
Ringwood East \$720,000	
Wantirna \$702,750	
Wantirna South \$690,000	
Bayswater \$687,500	
Heathmont \$681,500	
Boronia \$677,500	
Bayswater North \$661,500	

Sales Snapshot



Auction Clearance Rate^{*} 92.86%

Median Days on Market

22 days

 $Average \ Hold \ Period^*$

6.7 years

Insights

Dwelling Type [^] Houses 80% Units 20%	Ownership [^] Owned Outright 30% • Mortgaged 49% • Rented 21%
Population	Median Asking Rent per week
9,014	\$600
${\rm Population}\ {\rm Growth}^{}$	${\rm Rental} \; {\rm Yield}^{*}$
2.56%	3.55%
Median Age [^]	Median Household Size
38 years	2.5 people

Sold Properties[~]

Discover a snapshot of the most recent results for this suburb, to view the full 12 months of sales history, please go to jelliscraig.com.au/suburbinsights

Address		Bedrooms	Туре	Price	Sold
	11 Westwood Dr Bayswater North	5	House	\$920,000	26 Apr 2025
	1/15 Wattle Rd Bayswater North	3	Townhouse	\$808,000	17 Apr 2025
	28/191 Bayswater Rd Bayswater North	2	Townhouse	\$695,000	14 Apr 2025
	111 Canterbury Rd Bayswater North	3	House	\$750,000	12 Apr 2025
	7 Leighton Rd Bayswater North	4	House	\$897,000	11 Apr 2025
	2/31 Bungalook Rd.E Bayswater North	3	Unit	\$690,000	05 Apr 2025
	28 Sherman Dr Bayswater North	4	House	\$1,000,000	05 Apr 2025
	6/43 Glen Park Rd Bayswater North	2	Unit	\$580,000	03 Apr 2025
	12/31-35 Glen Park Rd Bayswater North	2	Unit	\$581,000	03 Apr 2025
	93 Allambanan Dr Bayswater North	5	House	\$1,190,000	01 Apr 2025
	244 Bayswater Rd Bayswater North	4	House	\$1,110,000	01 Apr 2025
	8/191 Bayswater Rd Bayswater North	3	Townhouse	\$840,000	31 Mar 2025

Sold Properties[~]

Address		Bedrooms	Туре	Price	Sold
	25 Ramsay St Bayswater North	4	House	\$960,000	31 Mar 2025
	7/16-18 Elmhurst Rd Bayswater North	3	House	\$715,000	28 Mar 2025
	2d Tintern Av Bayswater North	3	Townhouse	\$1,020,000	27 Mar 2025
	7/26-28 Hamilton Rd Bayswater North	2	Unit	\$618,000	26 Mar 2025
	346 Colchester Rd Bayswater North	3	House	\$805,000	26 Mar 2025
	37 Baker Rd Bayswater North	4	House	\$1,250,000	22 Mar 2025
	53 Burdekin Av Bayswater North	3	House	\$815,000	20 Mar 2025
	667 Dorset Rd Bayswater North	4	House	\$782,000	15 Mar 2025
AND DE LE CONTRACTOR	16 Wimborne Ct Bayswater North	4	House	\$1,229,500	08 Mar 2025
	6/273 Canterbury Rd Bayswater North	2	Flat/Unit/Apartment	\$640,000	24 Feb 2025
	21/1-3 Connolly Cr Bayswater North	4	House	\$543,000	24 Feb 2025
	6/191 Bayswater Rd Bayswater North	3	Strata Unit/Flat	\$835,000	23 Feb 2025

Sold Properties[~]

Address		Bedrooms	Туре	Price	Sold
	10 Marraroo Cl Bayswater North	4	House	\$1,013,500	17 Feb 2025
	28 Baker Rd BAYSWATER NORTH	3	House	\$750,000	15 Feb 2025
	215 Bayswater Rd Bayswater North	3	House	\$765,000	15 Feb 2025
	15 Blandford Cr Bayswater North	3	House	\$830,000	14 Feb 2025
	10/37-41 Glen Park Rd Bayswater North	2	Unit	\$535,000	13 Feb 2025
	65 Allambanan Dr Bayswater North	4	House	\$1,060,000	10 Feb 2025
	1 Aloah St.E Bayswater North	3	House	\$845,000	10 Feb 2025
Come of the second	93 Canterbury Rd Bayswater North	3	House	\$869,000	10 Feb 2025
	1/5 Bungalook Rd.E Bayswater North	2	Unit	\$647,000	08 Feb 2025
	8/56-60 Hamilton Rd Bayswater North	2	Unit	\$645,000	05 Feb 2025
	1/48 Elmhurst Rd Bayswater North	2	Unit	\$637,000	04 Feb 2025
	16/191 Bayswater Rd Bayswater North	3	Strata Unit/Flat	\$840,000	04 Feb 2025



Ringwood Office 90 Maroondah Hwy, Ringwood 03 9870 6211

jelliscraig.com.au

Data is current as of PDF generation date 01/05/2025

* Updated Quarterly for the past 12 months

^ Updated daily for the past quarter

~ Updated daily: 33 recent results.

This publication contains data, analytics, statistics and other information supplied by PROPERTYDATAONLINE PTY LTD (PropertyData). The data provided in this publication is of a general nature and should not be construed as specific advice or relied upon in lieu of appropriate professional advice.

PropertyData relies upon data supplied by third parties and while the data is checked and reviewed, PropertyData does not warrant the accuracy or completeness of the information to the full extent permitted by the law and excludes all loss or damage howsoever arising (including through negligence) in connection with the data supplied by PropertyData. The State of Victoria owns the copyright in the Property Sales Data and reproduction of that data in any way without the consent of the State of Victoria will constitute a breach of the Copyright Act 1968 (cth). The State of Victoria does not warrant the accuracy or completeness of the Property Sales Data and any person using or relying upon such information does so on the basis that the State of Victoria accepts no responsibility or liability whatsoever for any errors, faults, defects or omissions in the information supplied.