Jellis Craig

BELL PARK

Suburb Report

Know your neighbourhood.



Property Prices

Median House Price

Median Unit Price

Median

Quarterly Price Change

Median

Quarterly Price Change

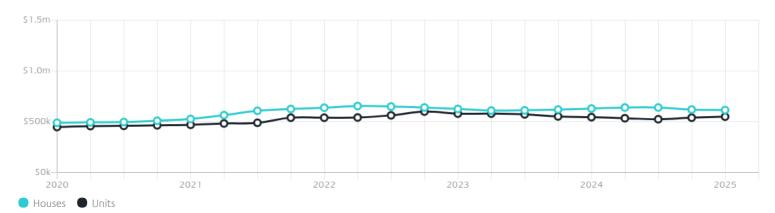
\$615k


-0.80% \

\$550k

1.85% ↑

Quarterly Price Change

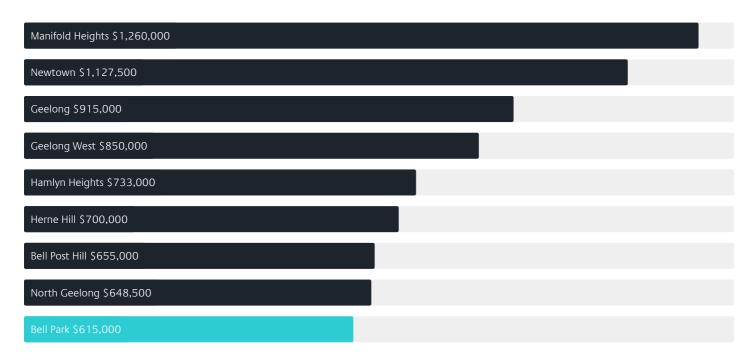




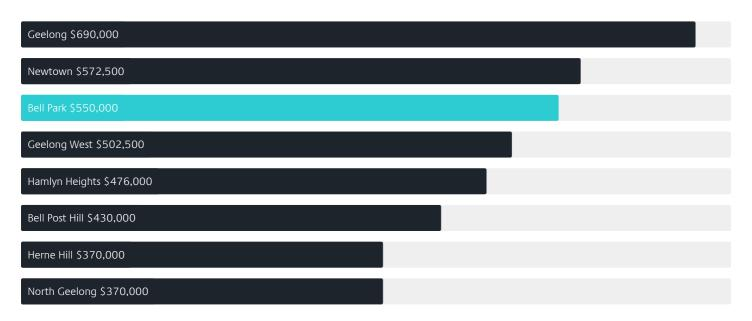
1

Surrounding Suburbs

Median House Sale Price



Median Unit Sale Price



Sales Snapshot



Median Days on Market

38 days

Average Hold $Period^*$

6.8 years

Insights

Dwelling Type

● Houses 81% ● Units 19%

 $Population^{\hat{\ }}$

5,602

Median Age[^]

41 years

Ownership



Owned Outright 46% Mortgaged 28% Rented 26%

Median Asking Rent per week*

\$490

Rental Yield*

3.81%

Median Household Size

2.2 people

Sold Properties

Discover a snapshot of the most recent results for this suburb, to view the full 12 months of sales history, please go to jelliscraig.com.au/suburbinsights

| Address | | Bedrooms | Туре | Price | Sold |
|---------|--------------------------------|----------|-----------|-----------|-------------|
| | 140 Separation St Bell Park | 3 | House | \$550,000 | 17 Jun 2025 |
| | 3 Korakin Ct Bell Park | 3 | House | \$750,000 | 13 Jun 2025 |
| | 1/18 Anakie Rd Bell Park | 2 | House | \$443,000 | 04 Jun 2025 |
| | 2 Ozone Cr Bell Park | 3 | House | \$641,000 | 04 Jun 2025 |
| | 29 Willow Cr Bell Park | 3 | House | \$585,000 | 29 May 2025 |
| | 6/45-47 Bruce St Bell Park | 2 | Townhouse | \$535,000 | 12 May 2025 |
| TO TENE | 51 Shannahan Dr Bell Park | 4 | House | \$730,000 | 07 May 2025 |
| | 75 Mcclelland St Bell Park | 3 | House | \$505,000 | 07 May 2025 |
| | 2/19 Alicia St Bell Park | 2 | Unit | \$530,000 | 01 May 2025 |
| THUE | 2/3 Malcolm St Bell Park | 3 | Townhouse | \$530,000 | 26 Apr 2025 |
| | 35 Libau Av Bell Park | 3 | House | \$590,000 | 15 Apr 2025 |
| | 2a Libau Av Bell Park | 2 | House | \$509,000 | 11 Apr 2025 |

Sold Properties²

| Address | | Bedrooms | Туре | Price | Sold |
|---------|----------------------------------|----------|-----------|-----------|-------------|
| | 101 Mcclelland St Bell Park | 2 | Unit | \$532,500 | 08 Apr 2025 |
| C. | 29 Hughes St Bell Park | 3 | House | \$535,000 | 07 Apr 2025 |
| | 3 Manooka Ct Bell Park | 3 | House | \$645,000 | 31 Mar 2025 |
| | 32 Thorburn St BELL PARK | 4 | House | \$697,500 | 26 Mar 2025 |
| | 36 Prestige Av BELL PARK | 4 | House | \$800,000 | 24 Mar 2025 |
| | 15 Karlovac Ct Bell Park | 3 | House | \$620,000 | 21 Mar 2025 |
| | 35 Bruce St Bell Park | 3 | House | \$620,000 | 21 Mar 2025 |
| | 56 Bruce St Bell Park | 3 | House | \$650,000 | 20 Mar 2025 |
| | 60 Bruce St Bell Park | 3 | House | \$675,000 | 19 Mar 2025 |
| | 2/116 Anakie Rd Bell Park | 3 | House | \$422,000 | 13 Mar 2025 |
| | 18 Malinda Cr Bell Park | 3 | House | \$691,500 | 10 Mar 2025 |
| | 1/180 Separation St Bell Park | 3 | Townhouse | \$700,000 | 05 Mar 2025 |

Sold Properties²

| Address | | Bedrooms | Туре | Price | Sold |
|---------|------------------------------|----------|---------------------|-----------|-------------|
| | 1/23 Ralph Ct Bell Park | 3 | Townhouse | \$520,000 | 01 Mar 2025 |
| | 12 Anakie Rd Bell Park | 4 | House | \$480,000 | 28 Feb 2025 |
| | 51 Bruce St Bell Park | 3 | House | \$672,500 | 26 Feb 2025 |
| | 17 Elsie St Bell Park | 4 | House | \$816,000 | 21 Feb 2025 |
| | 57 Thorburn St Bell Park | 4 | House | \$535,000 | 21 Feb 2025 |
| | 1 Milan St Bell Park | 2 | House | \$512,500 | 20 Feb 2025 |
| | 27 Barton St Bell Park | 3 | House | \$550,000 | 19 Feb 2025 |
| | 69 Bruce St Bell Park | 3 | House | \$730,000 | 13 Feb 2025 |
| | 2/36 Alicia St Bell Park | 2 | Flat/Unit/Apartment | \$500,000 | 11 Feb 2025 |
| | 15 Carissa Mews Bell Park | 3 | House | \$800,000 | 11 Feb 2025 |
| | 1/35 Maple Cr Bell Park | 3 | House | \$600,000 | 08 Feb 2025 |
| | 15 Vistula Av Bell Park | 3 | House | \$640,000 | 07 Feb 2025 |



Geelong Office 205 Pakington Street, Geelong West (03) 5222 7772

jelliscraig.com.au

Data is current as of PDF generation date 01/07/2025

- * Updated Quarterly for the past 12 months
- ^ Updated daily for the past quarter
- ~ Updated daily: 33 recent results.

This publication contains data, analytics, statistics and other information supplied by PROPERTYDATAONLINE PTY LTD (PropertyData). The data provided in this publication is of a general nature and should not be construed as specific advice or relied upon in lieu of appropriate professional advice.

PropertyData relies upon data supplied by third parties and while the data is checked and reviewed, PropertyData does not warrant the accuracy or completeness of the information to the full extent permitted by the law and excludes all loss or damage howsoever arising (including through negligence) in connection with the data supplied by PropertyData. The State of Victoria owns the copyright in the Property Sales Data and reproduction of that data in any way without the consent of the State of Victoria will constitute a breach of the Copyright Act 1968 (cth). The State of Victoria does not warrant the accuracy or completeness of the Property Sales Data and any person using or relying upon such information does so on the basis that the State of Victoria accepts no responsibility or liability whatsoever for any errors, faults, defects or omissions in the information supplied.