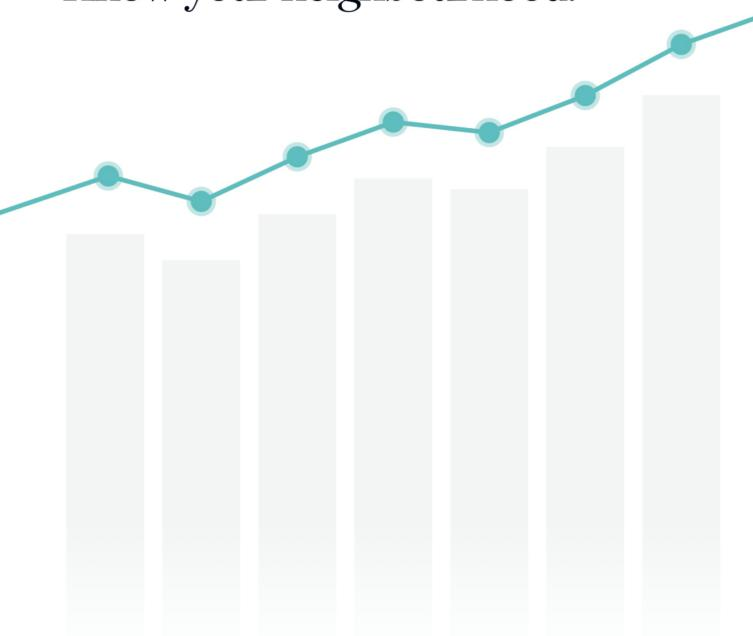


BENTLEIGH EAST

# Suburb Report

Know your neighbourhood.



## Property Prices

Median House Price

Median Unit Price

Median

Quarterly Price Change

Median

Quarterly Price Change

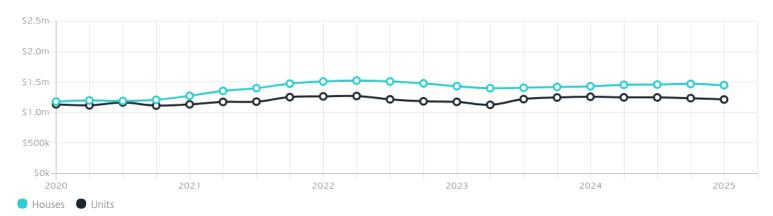
\$1.45m


-1.36%

\$1.22m

-1.77%  $\downarrow$ 

### Quarterly Price Change





1

# Surrounding Suburbs

#### Median House Sale Price

Hampton \$2,475,000
Ormond \$1,820,000
Mckinnon \$1,802,500
Bentleigh \$1,620,990
South Melbourne \$1,565,000
Bentleigh East \$1,450,000
Highett \$1,435,000
Hampton East \$1,405,000
Moorabbin \$1,245,000
Cheltenham \$1,245,000

#### Median Unit Sale Price

Bentleigh East \$1,215,000
Hampton East \$1,151,000
Hampton \$950,000
Bentleigh \$854,000
Moorabbin \$819,250
Mckinnon \$800,000
Cheltenham \$774,500
Highett \$702,500
Ormond \$608,000
South Melbourne \$545,000

## Sales Snapshot



Auction Clearance Rate

90.09%

Median Days on Market

25 days

Average Hold Period<sup>\*</sup>

7.0 years

## Insights

Dwelling Type

Houses 69%
Units 31%

Ownership

Owned Outright 37% Mortgaged 42% Rented 21%

Population <sup>^</sup>

30,159

Median Asking Rent per week\*

\$725

Population Growth

9.13%

Rental Yield\*

2.54%

Median Age<sup>^</sup>

40 years

Median Household Size

2.7 people

## Sold Properties<sup>a</sup>

Discover a snapshot of the most recent results for this suburb, to view the full 12 months of sales history, please go to jelliscraig.com.au/suburbinsights

Address		Bedrooms	Туре	Price	Sold
TITLE	21 Barrani St Bentleigh East	4	House	\$2,475,000	28 Jun 2025
	43 Brooks St BENTLEIGH EAST	5	House	\$3,575,000	26 Jun 2025
	7 Dromana Av Bentleigh East	4	House	\$1,700,000	21 Jun 2025
	1/95 Victor Rd Bentleigh East	3	House	\$1,216,000	21 Jun 2025
	10a Normdale Rd BENTLEIGH EAST	3	Unit	\$1,020,000	21 Jun 2025
MEKINDON SEHDOL ZONE	54 Barrington St Bentleigh East	3	House	\$1,705,000	21 Jun 2025
TIC.	23 Bevis St BENTLEIGH EAST	4	House	\$1,750,000	20 Jun 2025
	501/669 Centre Rd Bentleigh East	2	Apartment	\$575,000	17 Jun 2025
	8b Adrian St Bentleigh East	5	Townhouse	\$1,650,000	14 Jun 2025
	20 Molden St Bentleigh East	3	House	\$2,320,000	14 Jun 2025
	3/26 Monash St Bentleigh East	3	Unit	\$810,000	14 Jun 2025
	30 Clifton St Bentleigh East	3	Unit	\$790,000	11 Jun 2025

# Sold Properties<sup>a</sup>

Address		Bedrooms	Туре	Price	Sold
	13 Leigh St Bentleigh East	4	House	\$1,410,000	07 Jun 2025
	1/6 Valerie St Bentleigh East	3	House	\$1,041,500	06 Jun 2025
	83 Brady Rd Bentleigh East	4	House	\$1,880,000	04 Jun 2025
	29 Abbin Av Bentleigh East	5	House	\$1,950,000	03 Jun 2025
	14b Brooks St Bentleigh East	4	Townhouse	\$2,120,000	03 Jun 2025
	16 Wards Gr Bentleigh East	4	House	\$2,120,000	31 May 2025
	110 Marlborough St Bentleigh East	2	House	\$1,615,000	31 May 2025
No.	7 Belinda Ct Bentleigh East	4	House	\$1,365,000	31 May 2025
	1/59 Tudor St Bentleigh East	3	Unit	\$1,010,000	31 May 2025
T.	5a Mackie Rd Bentleigh East	3	Townhouse	\$1,060,000	31 May 2025
	103/170 East Boundary Rd Bentleigh East	1	Apartment	\$420,000	29 May 2025
	2/85 Orange St Bentleigh East	2	Townhouse	\$737,000	28 May 2025

#### BENTLEIGH EAST SUBURB REPORT

# Sold Properties<sup>a</sup>

Address		Bedrooms	Туре	Price	Sold
	1/27 Beddoe Av Bentleigh East	3	House	\$1,020,000	24 May 2025
	3 Namron St Bentleigh East	3	House	\$1,358,888	23 May 2025
	1 Dromana Av Bentleigh East	3	House	\$1,940,000	23 May 2025
	21a Melva St Bentleigh East	4	Townhouse	\$1,715,000	22 May 2025
	14 Watt St Bentleigh East	3	House	\$2,200,000	22 May 2025
	17b England St Bentleigh East	4	Townhouse	\$1,601,000	21 May 2025
	74a Kennedy St Bentleigh East	4	Townhouse	\$1,330,000	21 May 2025
	3/7 Monash St Bentleigh East	2	Unit	\$665,000	20 May 2025
	824a North Rd Bentleigh East	4	Townhouse	\$1,622,000	17 May 2025
	7 Kenjulie Dr Bentleigh East	3	House	\$1,365,000	17 May 2025
	98a Deakin St Bentleigh East	3	House	\$205,000	16 May 2025
	1/36 Bonny St Bentleigh East	3	Townhouse	\$1,210,000	13 May 2025



Bentleigh Office Level 1, 277 - 279 Centre Road, Bentleigh 03 9593 4500

jelliscraig.com.au

Data is current as of PDF generation date 01/07/2025

- \* Updated Quarterly for the past 12 months
- ^ Updated daily for the past quarter
- ~ Updated daily: 33 recent results.

This publication contains data, analytics, statistics and other information supplied by PROPERTYDATAONLINE PTY LTD (PropertyData). The data provided in this publication is of a general nature and should not be construed as specific advice or relied upon in lieu of appropriate professional advice.

PropertyData relies upon data supplied by third parties and while the data is checked and reviewed, PropertyData does not warrant the accuracy or completeness of the information to the full extent permitted by the law and excludes all loss or damage howsoever arising (including through negligence) in connection with the data supplied by PropertyData. The State of Victoria owns the copyright in the Property Sales Data and reproduction of that data in any way without the consent of the State of Victoria will constitute a breach of the Copyright Act 1968 (cth). The State of Victoria does not warrant the accuracy or completeness of the Property Sales Data and any person using or relying upon such information does so on the basis that the State of Victoria accepts no responsibility or liability whatsoever for any errors, faults, defects or omissions in the information supplied.