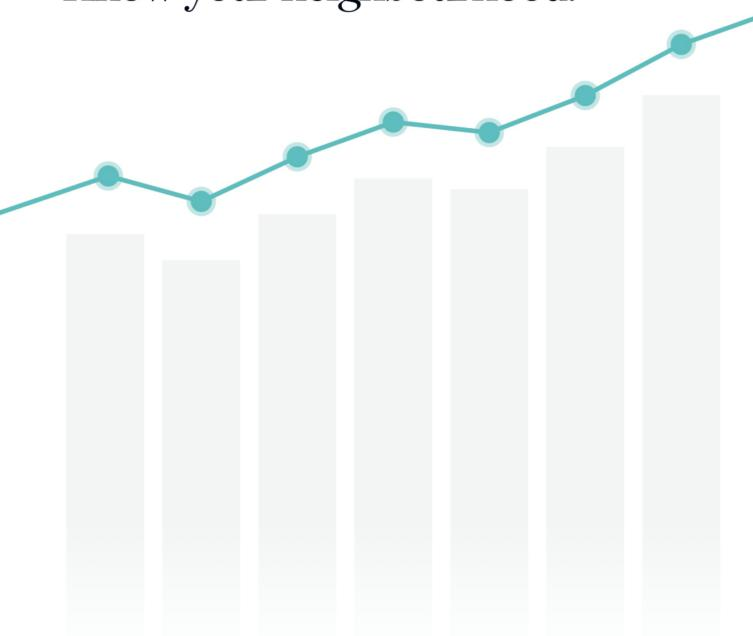


BENTLEIGH EAST

Suburb Report

Know your neighbourhood.



Property Prices

Median House Price

Median Unit Price

Median

Quarterly Price Change

Median

Quarterly Price Change

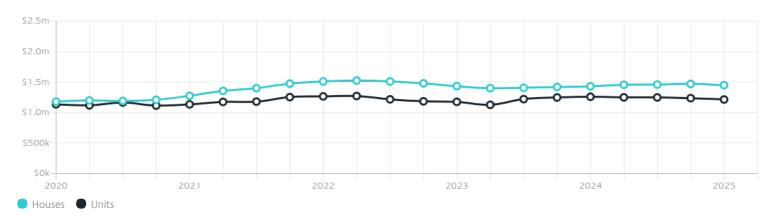
\$1.45m


-1.36%

\$1.22m

-1.77% \downarrow

Quarterly Price Change





1

Surrounding Suburbs

Median House Sale Price

Hampton \$2,475,000
Ormond \$1,820,000
Mckinnon \$1,802,500
Bentleigh \$1,620,990
South Melbourne \$1,565,000
Bentleigh East \$1,450,000
Highett \$1,435,000
Hampton East \$1,405,000
Moorabbin \$1,245,000
Cheltenham \$1,245,000

Median Unit Sale Price

Bentleigh East \$1,215,000
Hampton East \$1,151,000
Hampton \$950,000
Bentleigh \$854,000
Moorabbin \$819,250
Mckinnon \$800,000
Cheltenham \$774,500
Highett \$702,500
Ormond \$608,000
South Melbourne \$545,000

Sales Snapshot



Auction Clearance Rate

83.21%

Median Days on Market

25 days

Average Hold Period^{*}

7.0 years

Insights

Dwelling Type

Houses 69%
Units 31%

Ownership

Owned Outright 37% Mortgaged 42% Rented 21%

Population [^]

30,159

Median Asking Rent per week*

\$725

Population Growth

9.13%

Rental Yield*

2.54%

Median Age[^]

40 years

Median Household Size

2.7 people

Sold Properties

Discover a snapshot of the most recent results for this suburb, to view the full 12 months of sales history, please go to jelliscraig.com.au/suburbinsights

Address		Bedrooms	Туре	Price	Sold
	16 Wards Gr Bentleigh East	4	House	\$2,120,000	31 May 2025
	1/59 Tudor St Bentleigh East	3	Unit	\$1,010,000	31 May 2025
	5a Mackie Rd Bentleigh East	3	Townhouse	\$1,060,000	31 May 2025
	7 Belinda Ct Bentleigh East	4	House	\$1,365,000	31 May 2025
	110 Marlborough St Bentleigh East	2	House	\$1,615,000	31 May 2025
	9a Murrong Av Bentleigh East	4	Townhouse	\$1,680,000	31 May 2025
	1/27 Beddoe Av Bentleigh East	3	House	\$1,020,000	24 May 2025
	1 Dromana Av Bentleigh East	3	House	\$1,940,000	23 May 2025
	21a Melva St Bentleigh East	4	Townhouse	\$1,715,000	22 May 2025
	14 Watt St Bentleigh East	3	House	\$2,200,000	22 May 2025
	17b England St Bentleigh East	4	Townhouse	\$1,601,000	21 May 2025
	74a Kennedy St Bentleigh East	4	Townhouse	\$1,330,000	21 May 2025

BENTLEIGH EAST SUBURB REPORT

Sold Properties^a

Address		Bedrooms	Туре	Price	Sold
	824a North Rd Bentleigh East	4	Townhouse	\$1,622,000	17 May 2025
	7 Kenjulie Dr Bentleigh East	3	House	\$1,365,000	17 May 2025
	1/36 Bonny St Bentleigh East	3	Townhouse	\$1,210,000	13 May 2025
	2/47 Blamey St Bentleigh East	2	Unit	\$835,000	10 May 2025
	7 Barrington St Bentleigh East	3	House	\$1,640,000	10 May 2025
	20 Almurta Rd Bentleigh East	3	House	\$1,400,000	06 May 2025
	3/13 Gardeners Rd Bentleigh East	2	Apartment	\$470,000	05 May 2025
	32a Wamba Rd Bentleigh East	3	Townhouse	\$1,656,000	04 May 2025
	29a Bradford St Bentleigh East	4	Townhouse	\$1,681,000	03 May 2025
	1 Pasadena Cr Bentleigh East	4	House	\$1,360,000	01 May 2025
	23 England St Bentleigh East	3	Flat/Unit/Apartment	\$830,000	01 May 2025
	3/8 Chauvel St Bentleigh East	2	Unit	\$705,000	01 May 2025

Sold Properties

Address		Bedrooms	Туре	Price	Sold
	28b Brooks St Bentleigh East	4	Townhouse	\$1,290,000	01 May 2025
	1/1 St Georges Av Bentleigh East	3	Apartment	\$880,000	30 Apr 2025
	10/1126 North Rd Bentleigh East	2	Apartment	\$375,000	29 Apr 2025
	86 Tambet St Bentleigh East	5	House	\$1,850,000	17 Apr 2025
	5d Mackie Rd Bentleigh East	3	Townhouse	\$1,050,000	17 Apr 2025
	11 Charles St Bentleigh East	4	House	\$1,850,000	17 Apr 2025
	12 Rowan Av Bentleigh East	4	Townhouse	\$1,760,000	16 Apr 2025
	20/27 Dromana Av Bentleigh East	3	Townhouse	\$1,200,800	15 Apr 2025
	8b Lilac St Bentleigh East	3	Townhouse	\$1,900,000	15 Apr 2025
Sold	30 Surrey St Bentleigh East	3	House	\$1,480,000	13 Apr 2025
	28a Chauvel St Bentleigh East	3	Unit	\$950,000	12 Apr 2025
	7 Moray St Bentleigh East	3	House	\$1,250,000	12 Apr 2025



Bentleigh Office Level 1, 277 - 279 Centre Road, Bentleigh 03 9593 4500

jelliscraig.com.au

Data is current as of PDF generation date 01/06/2025

- * Updated Quarterly for the past 12 months
- ^ Updated daily for the past quarter
- ~ Updated daily: 33 recent results.

This publication contains data, analytics, statistics and other information supplied by PROPERTYDATAONLINE PTY LTD (PropertyData). The data provided in this publication is of a general nature and should not be construed as specific advice or relied upon in lieu of appropriate professional advice.

PropertyData relies upon data supplied by third parties and while the data is checked and reviewed, PropertyData does not warrant the accuracy or completeness of the information to the full extent permitted by the law and excludes all loss or damage howsoever arising (including through negligence) in connection with the data supplied by PropertyData. The State of Victoria owns the copyright in the Property Sales Data and reproduction of that data in any way without the consent of the State of Victoria will constitute a breach of the Copyright Act 1968 (cth). The State of Victoria does not warrant the accuracy or completeness of the Property Sales Data and any person using or relying upon such information does so on the basis that the State of Victoria accepts no responsibility or liability whatsoever for any errors, faults, defects or omissions in the information supplied.