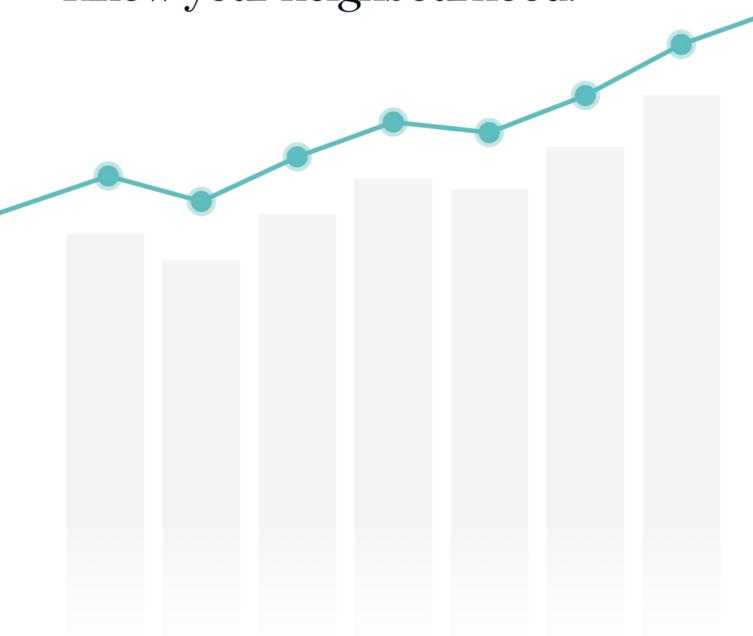


BENTLEIGH EAST

Suburb Report

Know your neighbourhood.



Property Prices

Median House Price*

Median Unit Price

Median

Quarterly Price Change

Median

Quarterly Price Change

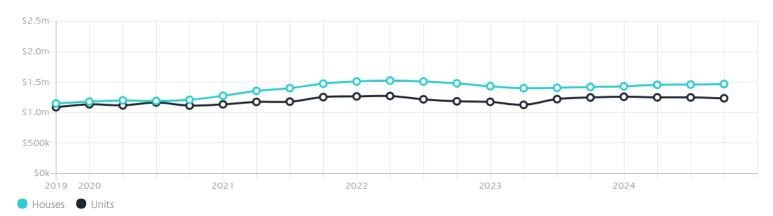
\$1.47m

0.51% ↑

\$1.24m

-1.12%

Quarterly Price Change





1

Surrounding Suburbs

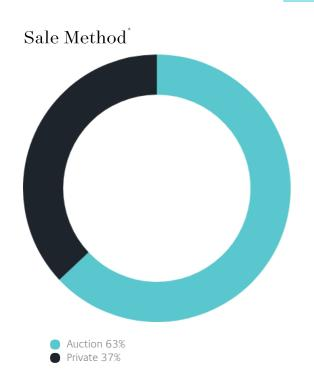
Median House Sale Price

Hampton \$2,495,000
Mckinnon \$1,795,000
Ormond \$1,792,000
Bentleigh \$1,600,000
South Melbourne \$1,545,000
Bentleigh East \$1,467,500
Highett \$1,420,500
Hampton East \$1,402,500
Cheltenham \$1,265,000
Moorabbin \$1,252,500

Median Unit Sale Price

Bentleigh East \$1,235,000
Hampton East \$1,105,000
Hampton \$952,500
Bentleigh \$858,000
Mckinnon \$810,000
Moorabbin \$808,500
Cheltenham \$773,000
Highett \$717,500
Ormond \$620,000
South Melbourne \$550,000

Sales Snapshot



Auction Clearance Rate

82.81%

Median Days on Market

25 days

Average Hold Period^{*}

7.0 years

Insights

Dwelling Type

● Houses 69% ● Units 31%

Ownership

Owned Outright 37% Mortgaged 42% Rented 21%

Population[^]

30,159

Median Asking Rent per week

\$730

Population Growth

9.13%

Rental Yield*

2.54%

Median Age[^]

40 years

Median Household Size

2.7 people

Sold Properties

Discover a snapshot of the most recent results for this suburb, to view the full 12 months of sales history, please go to jelliscraig.com.au/suburbinsights

Address		Bedrooms	Туре	Price	Sold
	16b Keswick St Bentleigh East	4	Townhouse	\$1,530,000	27 Feb 2025
	23a Celia St Bentleigh East	4	Townhouse	\$1,910,000	25 Feb 2025
	8a Tudor St Bentleigh East	4	Townhouse	\$1,550,000	25 Feb 2025
3612	9/23 Elizabeth St Bentleigh East	2	Apartment	\$512,000	24 Feb 2025
	4a John St Bentleigh East	4	Townhouse	\$1,729,000	22 Feb 2025
11	395a Chesterville Rd Bentleigh East	3	Townhouse	\$1,350,000	22 Feb 2025
	21 Warwick St Bentleigh East	3	House	\$935,000	22 Feb 2025
	1/26 Norville St Bentleigh East	3	House	\$870,000	22 Feb 2025
	2/55 Victor Rd Bentleigh East	3	Townhouse	\$1,256,500	22 Feb 2025
	25 Stockdale Av Bentleigh East	3	House	\$1,436,000	19 Feb 2025
	42 Pasadena Cr Bentleigh East	4	House	\$1,510,000	19 Feb 2025
	2 Stockdale Av Bentleigh East	4	House	\$1,450,000	15 Feb 2025

BENTLEIGH EAST SUBURB REPORT

Sold Properties

Address		Bedrooms	Туре	Price	Sold
	8/33 Hill St Bentleigh East	3	Townhouse	\$1,190,000	15 Feb 2025
	1/4a Bevis St Bentleigh East	3	Unit	\$1,305,000	15 Feb 2025
	6 Elswill St Bentleigh East	5	House	\$1,435,000	15 Feb 2025
	30 Orange St Bentleigh East	3	House	\$1,445,000	15 Feb 2025
	121 Mackie Rd Bentleigh East	4	House	\$1,501,000	08 Feb 2025
	12 Rudyard St Bentleigh East	3	House	\$1,280,000	03 Feb 2025
	1/4-6 Matthews Rd Bentleigh East	2	Apartment	\$560,000	30 Jan 2025
	1/10 francesco St Bentleigh East	2	Flat/Unit/Apartment	\$835,000	29 Jan 2025
	3/14 Blenheim St Bentleigh East	2	Unit	\$658,000	23 Jan 2025
	7 Greendale Rd Bentleigh East	3	House	\$1,175,000	23 Jan 2025
	108/1a Vivien St Bentleigh East	1	Apartment	\$390,000	18 Jan 2025
	101/170 East Boundary Rd Bentleigh East	2	Strata Unit/Flat	\$527,000	18 Jan 2025

Sold Properties^a

Address		Bedrooms	Туре	Price	Sold
	3/3 Wonga Ct Bentleigh East	2	Townhouse	\$725,000	10 Jan 2025
	3/646 Centre Rd Bentleigh East	2	Unit	\$734,000	09 Jan 2025
	203/36 Browns Rd Bentleigh East	1	Apartment	\$290,000	09 Jan 2025
	44 Paloma St Bentleigh East	3	House	\$1,488,000	27 Dec 2024
	104/815 Centre Rd Bentleigh East	2	Strata Unit/Flat	\$550,000	27 Dec 2024
	105a Deakin St Bentleigh East	4	Townhouse	\$1,475,000	24 Dec 2024
	38a Parkmore Rd Bentleigh East	4	Townhouse	\$1,547,500	23 Dec 2024
	2/6 Brad St Bentleigh East	2	Unit	\$670,000	22 Dec 2024
	23a York St Bentleigh East	4	Townhouse	\$1,648,000	21 Dec 2024
THE THE DE	9 Kurrajong St Bentleigh East	5	House	\$1,719,000	19 Dec 2024
	6/927A Centre Rd Bentleigh East	2	Unit	\$619,000	19 Dec 2024
	39a Warwick St Bentleigh East	4	Townhouse	\$1,559,000	18 Dec 2024



Bentleigh Office Level 1, 277 - 279 Centre Road, Bentleigh 03 9593 4500

jelliscraig.com.au

Data is current as of PDF generation date 01/03/2025

- * Updated Quarterly for the past 12 months
- ^ Updated daily for the past quarter
- ~ Updated daily: 33 recent results.

This publication contains data, analytics, statistics and other information supplied by PROPERTYDATAONLINE PTY LTD (PropertyData). The data provided in this publication is of a general nature and should not be construed as specific advice or relied upon in lieu of appropriate professional advice.

PropertyData relies upon data supplied by third parties and while the data is checked and reviewed, PropertyData does not warrant the accuracy or completeness of the information to the full extent permitted by the law and excludes all loss or damage howsoever arising (including through negligence) in connection with the data supplied by PropertyData. The State of Victoria owns the copyright in the Property Sales Data and reproduction of that data in any way without the consent of the State of Victoria will constitute a breach of the Copyright Act 1968 (cth). The State of Victoria does not warrant the accuracy or completeness of the Property Sales Data and any person using or relying upon such information does so on the basis that the State of Victoria accepts no responsibility or liability whatsoever for any errors, faults, defects or omissions in the information supplied.