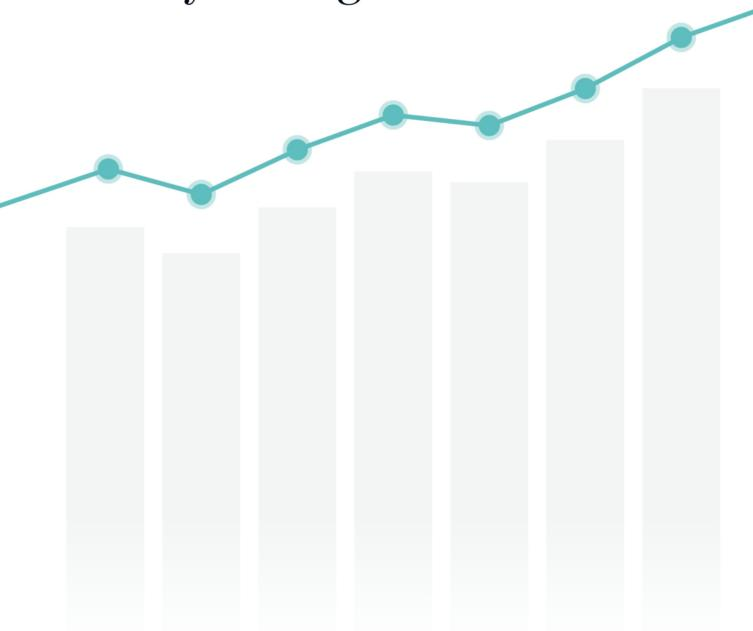
Jellis Craig

BENTLEIGH

Suburb Report

Know your neighbourhood.



Property Prices

Median House Price

Median Unit Price

Median

Quarterly Price Change

Median

Quarterly Price Change

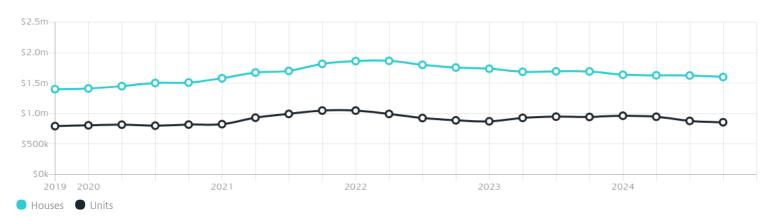
\$1.60m

-1.53% \(\psi \)

\$858k

-2.50% \

Quarterly Price Change





1

Surrounding Suburbs

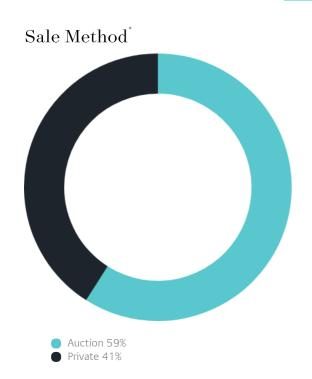
Median House Sale Price

Hampton \$2,495,000
Mckinnon \$1,795,000
Ormond \$1,792,000
Carnegie \$1,725,000
Bentleigh \$1,600,000
South Melbourne \$1,545,000
Bentleigh East \$1,467,500
Highett \$1,420,500
Hampton East \$1,402,500
Moorabbin \$1,252,500

Median Unit Sale Price

Bentleigh East \$1,235,000
Hampton East \$1,105,000
Hampton \$952,500
Bentleigh \$858,000
Mckinnon \$810,000
Moorabbin \$808,500
Highett \$717,500
Carnegie \$631,000
Ormond \$620,000
South Melbourne \$550,000

Sales Snapshot



Auction Clearance Rate

86.36%

Median Days on Market

24 days

Average Hold Period^{*}

6.1 years

Insights

Dwelling Type

Houses 60% Units 40%

Ownership

Owned Outright 37% Mortgaged 38% Rented 25%

Population [^]

17,921

Median Asking Rent per week*

\$795

Population Growth

10.95%

Rental Yield*

2.5%

Median Age[^]

39 years

Median Household Size

2.6 people

Sold Properties

Discover a snapshot of the most recent results for this suburb, to view the full 12 months of sales history, please go to jelliscraig.com.au/suburbinsights

Address		Bedrooms	Туре	Price	Sold
Curtifut	33 The Hwy Bentleigh	4	House	\$2,150,000	29 Mar 2025
	33 The Highway Bentleigh	4	House	\$2,150,000	29 Mar 2025
	3/10a Eddys Gr Bentleigh	2	Apartment	\$641,000	26 Mar 2025
380	28 Glenmer St Bentleigh	3	House	\$1,150,000	22 Mar 2025
	1c Loranne St Bentleigh	3	Townhouse	\$1,760,000	22 Mar 2025
	18/27 Patterson Rd Bentleigh	2	Unit	\$760,000	15 Mar 2025
	6 Lockwood St Bentleigh	3	House	\$1,820,000	14 Mar 2025
	3/37 Gilbert Gr Bentleigh	2	Apartment	\$522,000	13 Mar 2025
	12a Harding St Bentleigh	4	Townhouse	\$1,755,000	12 Mar 2025
	111/25 Nicholson St Bentleigh	2	Apartment	\$635,000	12 Mar 2025
TQ.	2/44 Lindsay St Bentleigh	3	Townhouse	\$1,355,000	08 Mar 2025
	550a Centre Rd Bentleigh	2	Townhouse	\$865,000	04 Mar 2025

Sold Properties²

Address		Bedrooms	Туре	Price	Sold
	27 Wavell St Bentleigh	4	House	\$1,782,000	01 Mar 2025
	45 Luckins Rd Bentleigh	3	House	\$1,180,000	27 Feb 2025
	202/451 South Rd Bentleigh	2	Apartment	\$510,000	26 Feb 2025
	301/82 Mitchell St Bentleigh	2	Unit	\$890,000	23 Feb 2025
Transmitted in the second	21a Sunnyside Gr Bentleigh	1	House	\$1,775,000	22 Feb 2025
	5 Railway Cr Bentleigh	3	House	\$1,081,000	22 Feb 2025
	1/150A Tucker Rd Bentleigh	3	Unit	\$600,000	21 Feb 2025
	301/2 Blair St Bentleigh	2	Apartment	\$755,000	20 Feb 2025
	12/22 South Av Bentleigh	2	Townhouse	\$725,000	20 Feb 2025
	72 Jasper Rd Bentleigh	2	House	\$1,445,000	18 Feb 2025
	41 Paschal St Bentleigh	3	House	\$1,415,000	17 Feb 2025
	12/1d Tovan Akas Av Bentleigh	3	Townhouse	\$932,500	15 Feb 2025

Sold Properties

Address		Bedrooms	Туре	Price	Sold
Tall and the second	5/12 Vickery St Bentleigh	2	Apartment	\$535,000	14 Feb 2025
	10/29 Loranne St Bentleigh	2	Strata Unit/Flat	\$626,000	14 Feb 2025
	104/22 Bent St Bentleigh	2	House	\$570,000	12 Feb 2025
	8/187 Tucker Rd Bentleigh	3	Apartment	\$675,000	06 Feb 2025
	13 The Highway Bentleigh	3	House	\$1,069,547	04 Feb 2025
January Val	1a Hobart St Bentleigh	4	Townhouse	\$1,910,000	24 Jan 2025
	1/12 Vickery St Bentleigh	2	Apartment	\$555,000	24 Jan 2025
du da	105/8 Railway Cr Bentleigh	2	Unit	\$527,000	24 Jan 2025
	203/22 Bent St Bentleigh	2	Strata Unit/Flat	\$595,000	24 Jan 2025
	32 Pascoe Av Bentleigh	4	House	\$2,415,000	23 Jan 2025
	137 Tucker Rd Bentleigh	3	House	\$1,480,000	21 Jan 2025
	24b Scotts St Bentleigh	4	Townhouse	\$2,100,000	20 Jan 2025



Bentleigh Office Level 1, 277 - 279 Centre Road, Bentleigh 03 9593 4500

jelliscraig.com.au

Data is current as of PDF generation date 01/04/2025

- * Updated Quarterly for the past 12 months
- ^ Updated daily for the past quarter
- ~ Updated daily: 33 recent results.

This publication contains data, analytics, statistics and other information supplied by PROPERTYDATAONLINE PTY LTD (PropertyData). The data provided in this publication is of a general nature and should not be construed as specific advice or relied upon in lieu of appropriate professional advice.

PropertyData relies upon data supplied by third parties and while the data is checked and reviewed, PropertyData does not warrant the accuracy or completeness of the information to the full extent permitted by the law and excludes all loss or damage howsoever arising (including through negligence) in connection with the data supplied by PropertyData. The State of Victoria owns the copyright in the Property Sales Data and reproduction of that data in any way without the consent of the State of Victoria will constitute a breach of the Copyright Act 1968 (cth). The State of Victoria does not warrant the accuracy or completeness of the Property Sales Data and any person using or relying upon such information does so on the basis that the State of Victoria accepts no responsibility or liability whatsoever for any errors, faults, defects or omissions in the information supplied.