# Jellis Craig

BLACK ROCK

# Suburb Report

Know your neighbourhood.



## Property Prices

Median House Price

Median Unit Price

Median

Quarterly Price Change

Median

Quarterly Price Change

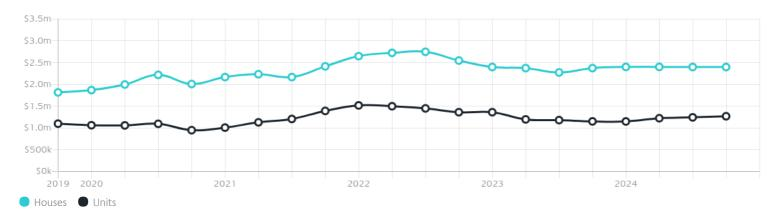
\$2.40m


-0**.**02% \( \psi \)

\$1.27m

2.00%

#### Quarterly Price Change





## Surrounding Suburbs

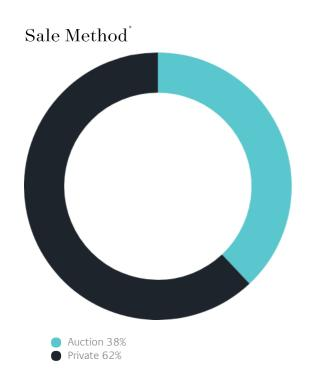
#### Median House Sale Price

Hampton \$2,495,000
Black Rock \$2,399,500
Sandringham \$2,170,000
Beaumaris \$1,995,000
South Melbourne \$1,545,000
Highett \$1,420,500
Hampton East \$1,402,500
Mentone \$1,400,500
Cheltenham \$1,265,000
Moorabbin \$1,252,500

#### Median Unit Sale Price

Beaumaris \$1,398,000
Black Rock \$1,270,000
Hampton East \$1,105,000
Hampton \$952,500
Sandringham \$850,000
Moorabbin \$808,500
Cheltenham \$773,000
Highett \$717,500
Mentone \$680,000
South Melbourne \$550,000

## Sales Snapshot



Auction Clearance Rate

84.62%

Median Days on Market

31 days

Average Hold Period\*

6.8 years

### Insights

## Dwelling Type

● Houses 56% ● Units 44%

Ownership

Owned Outright 53% Mortgaged 33% Rented 15%

Population <sup>^</sup>

6,389

Median Asking Rent per week\*

\$1,100

Population Growth

3.73%

Rental Yield\*

2.39%

Median Age<sup>^</sup>

49 years

Median Household Size

2.5 people

## Sold Properties

Discover a snapshot of the most recent results for this suburb, to view the full 12 months of sales history, please go to jelliscraig.com.au/suburbinsights

Address		Bedrooms	Туре	Price	Sold
	1/9 Percy St Black Rock	2	Villa	\$920,000	24 Jan 2025
	2/46 Second St Black Rock	3	Townhouse	\$1,625,000	19 Dec 2024
	24 Iluka St Black Rock	3	Flat/Unit/Apartment	\$1,175,000	17 Dec 2024
	10/1 Karrakatta St Black Rock	1	Apartment	\$540,000	14 Dec 2024
	42b Bayview Cr Black Rock	3	House	\$1,570,000	11 Dec 2024
	44 Stanley St Black Rock	4	House	\$3,425,000	10 Dec 2024
th Productives	3/43b Arkaringa Cr Black Rock	4	Townhouse	\$1,850,000	09 Dec 2024
	2/67 Red Bluff St Black Rock	4	Flat/Unit/Apartment	\$1,421,000	30 Nov 2024
	2/6 Stanley St Black Rock	2	Unit	\$876,000	16 Nov 2024
	2/310 Beach Rd Black Rock	2	Apartment	\$750,000	15 Nov 2024
	23 Potter St Black Rock	4	House	\$2,500,000	15 Nov 2024
	25 Bayview Cr Black Rock	5	House	\$3,925,000	12 Nov 2024

# Sold Properties

Address		Bedrooms	Туре	Price	Sold
	8a Seaview Cr Black Rock	3	Townhouse	\$2,395,000	12 Nov 2024
	1/2 Munro St Black Rock	3	House	\$1,550,000	09 Nov 2024
	90 Stanley St Black Rock	4	House	\$2,055,000	09 Nov 2024
ADD.	2/14 Ebden Av Black Rock	3	Unit	\$1,501,000	08 Nov 2024
Toma &	5/15 Red Bluff St Black Rock	3	Unit	\$950,000	08 Nov 2024
	2/18 First St Black Rock	3	House	\$2,000,000	28 Oct 2024
	72 Stanley St Black Rock	5	House	\$2,050,000	26 Oct 2024
	221 Beach Rd Black Rock	4	House	\$3,420,000	26 Oct 2024
	26 Ardoyne St Black Rock	4	House	\$2,700,000	24 Oct 2024
	4/27 Third St Black Rock	2	Unit	\$800,000	23 Oct 2024
	228b Beach Rd Black Rock	3	Townhouse	\$1,285,000	19 Oct 2024
	7/4 Karrakatta St Black Rock	2	Unit	\$950,000	16 Oct 2024

## Sold Properties<sup>2</sup>

Address		Bedrooms	Туре	Price	Sold
	5/1 Karrakatta St Black Rock	2	Townhouse	\$770,000	15 Oct 2024
	3/19 Second St Black Rock	2	Unit	\$925,000	05 Oct 2024
ALIVIE	22 Fourth St Black Rock	3	House	\$1,770,000	21 Sep 2024
	1a Seaview Cr Black Rock	4	Townhouse	\$2,055,000	19 Sep 2024
	4 Mcgregor Av Black Rock	4	House	\$2,620,000	14 Sep 2024
	4/45 Second St Black Rock	2	Unit	\$845,000	14 Sep 2024
	147 Bluff Rd Black Rock	2	Flat/Unit/Apartment	\$661,500	13 Sep 2024
	4/22A Bluff Rd Black Rock	2	Flat/Unit/Apartment	\$637,000	13 Sep 2024
	4/22 Bluff Rd Black Rock	2	Unit	\$637,000	11 Sep 2024
	11b Champion St Black Rock	4	Townhouse	\$2,275,000	11 Sep 2024
The same of the sa	63b Ardoyne St Black Rock	4	Townhouse	\$4,200,000	07 Sep 2024
	2/16 Eliza St Black Rock	3	Townhouse	\$1,595,000	24 Aug 2024



Brighton Office Level 1, 181 Bay Street, Brighton 03 9194 1200

jelliscraig.com.au

Data is current as of PDF generation date 01/02/2025

- \* Updated Quarterly for the past 12 months
- ^ Updated daily for the past quarter
- ~ Updated daily: 33 recent results.

This publication contains data, analytics, statistics and other information supplied by PROPERTYDATAONLINE PTY LTD (PropertyData). The data provided in this publication is of a general nature and should not be construed as specific advice or relied upon in lieu of appropriate professional advice.

PropertyData relies upon data supplied by third parties and while the data is checked and reviewed, PropertyData does not warrant the accuracy or completeness of the information to the full extent permitted by the law and excludes all loss or damage howsoever arising (including through negligence) in connection with the data supplied by PropertyData. The State of Victoria owns the copyright in the Property Sales Data and reproduction of that data in any way without the consent of the State of Victoria will constitute a breach of the Copyright Act 1968 (cth). The State of Victoria does not warrant the accuracy or completeness of the Property Sales Data and any person using or relying upon such information does so on the basis that the State of Victoria accepts no responsibility or liability whatsoever for any errors, faults, defects or omissions in the information supplied.