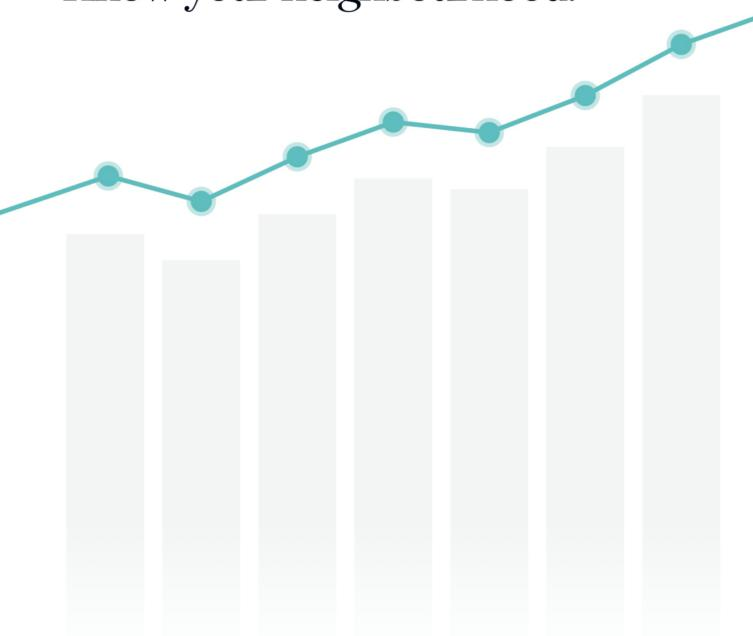


BLACKBURN SOUTH

# Suburb Report

Know your neighbourhood.



## Property Prices

Median House Price

Median Unit Price

Median

Quarterly Price Change

Median

Quarterly Price Change

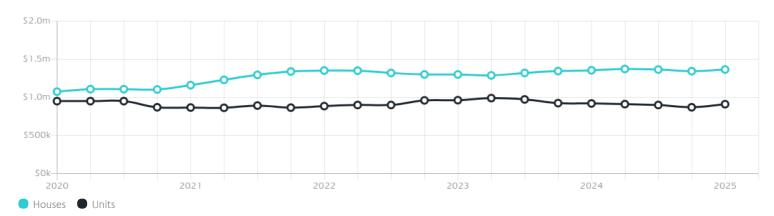
\$1.37m


1.60% ↑

\$910k

4.59% ↑

### Quarterly Price Change





1

# Surrounding Suburbs

#### Median House Sale Price

Box Hill \$1,679,000
Mont Albert North \$1,653,800
Blackburn \$1,541,000
Box Hill South \$1,450,500
Burwood \$1,395,000
Blackburn South \$1,365,000
Box Hill North \$1,341,000
Blackburn North \$1,320,000
Forest Hill \$1,190,000
Nunawading \$1,180,000

#### Median Unit Sale Price

Mont Albert North \$1,152,500
Blackburn North \$950,000
Blackburn South \$910,000
Box Hill South \$900,444
Box Hill North \$888,000
Burwood \$843,500
Forest Hill \$815,000
Nunawading \$740,000
Blackburn \$701,000
Box Hill \$560,000

## Sales Snapshot



Auction Clearance Rate

93.33%

Median Days on Market

26 days

Average Hold Period\*

8.7 years

## Insights

Dwelling Type

● Houses 76% ● Units 24%

Ownership

Owned Outright 42% Mort

Owned Outright 42% Mortgaged 39% Rented 19%

Population <sup>^</sup>

10,939

Median Asking Rent per week\*

\$640

Population Growth

1.35%

Rental Yield\*

2.28%

Median Age<sup>^</sup>

42 years

Median Household Size

2.6 people

# Sold Properties<sup>a</sup>

Discover a snapshot of the most recent results for this suburb, to view the full 12 months of sales history, please go to jelliscraig.com.au/suburbinsights

Address		Bedrooms	Туре	Price	Sold
F5 30 V	5 Grenville Ct Blackburn South	4	House	\$1,785,500	12 Apr 2025
	44 Swan St Blackburn South	4	House	\$1,750,000	12 Apr 2025
	37 Aldinga St Blackburn South	5	House	\$1,601,000	05 Apr 2025
123-16-15	22 Lana St Blackburn South	3	House	\$1,225,000	05 Apr 2025
AD LOT TOO	1/37 Edinburgh Rd Blackburn South	3	Unit	\$985,000	05 Apr 2025
	13 Lee Ann St Blackburn South	5	House	\$1,622,000	05 Apr 2025
	29 Bermuda Dr Blackburn South	3	House	\$1,170,000	05 Apr 2025
	10 Violet Ct Blackburn South	4	House	\$1,814,500	05 Apr 2025
	28 Canterbury Rd Blackburn South	3	House	\$975,000	02 Apr 2025
	107/90 Middleborough Rd Blackburn South	2	Apartment	\$558,000	02 Apr 2025
	6 Reuben Ct Blackburn South	3	House	\$1,160,000	01 Apr 2025
	5 Calrossie Rd Blackburn South	4	House	\$1,525,000	29 Mar 2025

# Sold Properties

Address		Bedrooms	Туре	Price	Sold
	2/143 Eley Rd Blackburn South	2	Unit	\$749,000	29 Mar 2025
	9 Hastings Av Blackburn South	3	House	\$2,388,888	21 Mar 2025
	32 Swan St Blackburn South	3	House	\$1,389,000	15 Mar 2025
	7 Ralph St Blackburn South	4	House	\$2,442,000	15 Mar 2025
	222 Canterbury Rd Blackburn South	3	House	\$1,070,000	14 Mar 2025
THE WAY	6/6-10 Rosslyn St Blackburn South	4	Unit	\$1,000,000	01 Mar 2025
Sold	4 Mahala Ct Blackburn South	4	House	\$1,365,000	22 Feb 2025
	38 Westminster Cl Blackburn South	5	House	\$2,002,000	22 Feb 2025
	27 Brazeel St Blackburn South	2	Townhouse	\$775,000	22 Feb 2025
	3/2-6 Charlotte St Blackburn South	2	Unit	\$720,000	21 Feb 2025
	10A York St Blackburn South	3	Townhouse	\$1,200,000	15 Feb 2025
	3/2 Charlotte St Blackburn South	2	Strata Unit/Flat	\$719,999	13 Feb 2025

# Sold Properties<sup>a</sup>

Address		Bedrooms	Туре	Price	Sold
	2/27 Richmond St Blackburn South	3	Strata Unit/Villa Unit/Townhouse	\$1,040,000	11 Feb 2025
	73 Baratta St Blackburn South	4	House	\$1,442,000	08 Feb 2025
9 AVISIDE	1/17 Wreford Rd Blackburn South	4	Unit	\$985,000	08 Feb 2025
	12 Samuel Rd Blackburn South	3	House	\$1,200,000	06 Feb 2025
	26 Henwood St Blackburn South	4	House	\$1,230,000	05 Feb 2025
	2/22 Jenner St Blackburn South	2	Townhouse	\$1,160,000	01 Feb 2025
T AIR D	40 Jenner St Blackburn South	4	House	\$1,402,500	25 Jan 2025
	1/5 Lucia St Blackburn South	3	Unit	\$948,000	24 Jan 2025
	3/11 Eley Rd Blackburn South	2	Strata Unit/Flat	\$940,000	17 Jan 2025
	20 Forest Glen Av Blackburn South	4	House	\$1,720,000	14 Jan 2025
	11 Bond Av Blackburn South	3	House	\$1,125,000	21 Dec 2024
TT A	33 Lawrence St Blackburn South	3	House	\$1,265,000	17 Dec 2024



Whitehorse Office 166 Whitehorse Road, Blackburn 03 9908 5700

jelliscraig.com.au

Data is current as of PDF generation date 01/05/2025

- \* Updated Quarterly for the past 12 months
- ^ Updated daily for the past quarter
- ~ Updated daily: 33 recent results.

This publication contains data, analytics, statistics and other information supplied by PROPERTYDATAONLINE PTY LTD (PropertyData). The data provided in this publication is of a general nature and should not be construed as specific advice or relied upon in lieu of appropriate professional advice.

PropertyData relies upon data supplied by third parties and while the data is checked and reviewed, PropertyData does not warrant the accuracy or completeness of the information to the full extent permitted by the law and excludes all loss or damage howsoever arising (including through negligence) in connection with the data supplied by PropertyData. The State of Victoria owns the copyright in the Property Sales Data and reproduction of that data in any way without the consent of the State of Victoria will constitute a breach of the Copyright Act 1968 (cth). The State of Victoria does not warrant the accuracy or completeness of the Property Sales Data and any person using or relying upon such information does so on the basis that the State of Victoria accepts no responsibility or liability whatsoever for any errors, faults, defects or omissions in the information supplied.