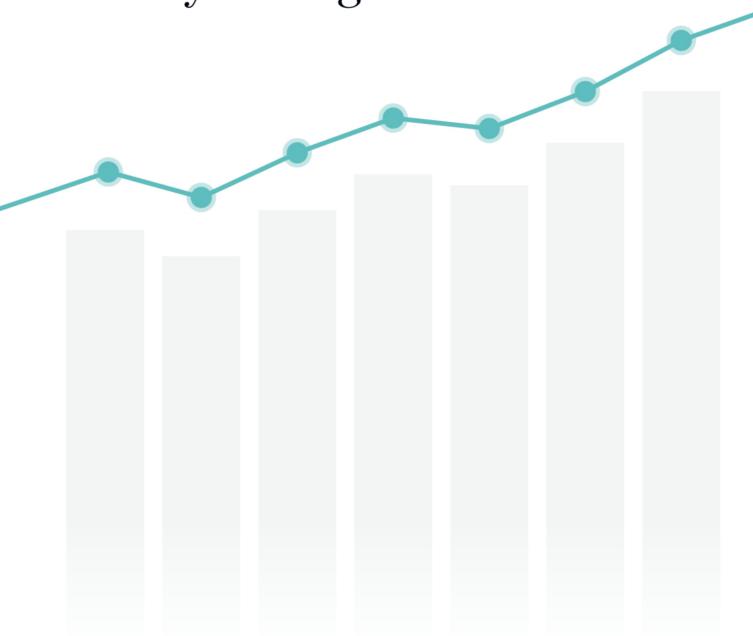
# Jellis Craig

BOX HILL NORTH

# Suburb Report

Know your neighbourhood.



### Property Prices

Median House Price

Median Unit Price

Median

Quarterly Price Change

Median

Quarterly Price Change

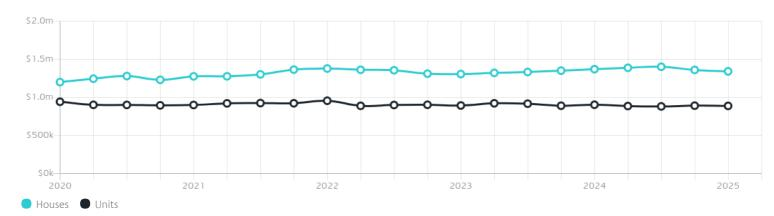
\$1.34m


-1.39% \

\$888k

-0.33% \

#### Quarterly Price Change





### Surrounding Suburbs

#### Median House Sale Price

Mont Albert \$2,423,000	
Surrey Hills \$2,300,000	
Box Hill \$1,679,000	
Mont Albert North \$1,653,800	
Blackburn \$1,541,000	
Doncaster \$1,467,000	
Box Hill South \$1,450,500	
Blackburn South \$1,365,000	
Box Hill North \$1,341,000	
Blackburn North \$1,320,000	

#### Median Unit Sale Price

Mont Albert North \$1,152,500
Blackburn North \$950,000
Blackburn South \$910,000
Box Hill South \$900,444
Box Hill North \$888,000
Surrey Hills \$855,000
Mont Albert \$800,000
Blackburn \$701,000
Doncaster \$655,000
Box Hill \$560,000

### Sales Snapshot



Auction Clearance Rate

85.37%

Median Days on Market

27 days

Average Hold Period\*

7.0 years

### Insights

Dwelling Type

Houses 62%
Units 38%

Population <sup>^</sup>

12,337

Population Growth

3.90%

Median Age<sup>^</sup>

37 years

Ownership



Owned Outright 38% Mortgaged 33% Rented 29%

Median Asking Rent per week\*

\$650

Rental Yield\*

2.42%

Median Household Size

2.6 people

### Sold Properties<sup>a</sup>

Discover a snapshot of the most recent results for this suburb, to view the full 12 months of sales history, please go to jelliscraig.com.au/suburbinsights

Address		Bedrooms	Туре	Price	Sold
	19 Packham St Box Hill North	3	House	\$1,450,000	26 Apr 2025
	34 Heathfield Rise Box Hill North	3	House	\$1,328,888	26 Apr 2025
	5 Lexton Rd Box Hill North	3	House	\$1,280,000	23 Apr 2025
	8/102-106 Watts St Box Hill North	3	Townhouse	\$1,080,000	14 Apr 2025
	58 Packham St Box Hill North	2	House	\$1,445,000	12 Apr 2025
	140 Woodhouse Gr Box Hill North	4	House	\$1,442,000	12 Apr 2025
	28 Garden St Box Hill North	4	House	\$1,642,500	12 Apr 2025
	3 Rainbow La Box Hill North	4	Townhouse	\$1,253,000	12 Apr 2025
0	1/883 Station St Box Hill North	4	Unit	\$1,015,000	12 Apr 2025
	2/18 Simmons St Box Hill North	2	Unit	\$753,000	10 Apr 2025
	105/761 Station St Box Hill North	2	Apartment	\$480,000	09 Apr 2025
	57 Watts St Box Hill North	3	House	\$1,565,000	08 Apr 2025

## Sold Properties<sup>2</sup>

Address		Bedrooms	Туре	Price	Sold
	3/11 Mersey St Box Hill North	2	Townhouse	\$882,000	05 Apr 2025
	467A Middleborough Rd Box Hill North	3	House	\$1,180,000	05 Apr 2025
	46 Peter St Box Hill North	3	House	\$1,190,000	05 Apr 2025
	76 Dorking Rd Box Hill North	4	House	\$1,655,000	29 Mar 2025
1 121 10 101	4 Kneale Dr Box Hill North	5	House	\$2,018,000	28 Mar 2025
	4/78 Severn St Box Hill North	2	Unit	\$735,000	21 Mar 2025
	8/142-144 Thames St Box Hill North	3	Townhouse	\$695,000	20 Mar 2025
	495 Middleborough Rd Box Hill North	4	House	\$1,250,000	20 Mar 2025
	2/38 Peter St BOX HILL NORTH	3	Townhouse	\$1,252,000	15 Mar 2025
	3 Harrison St Box Hill North	3	House	\$1,238,000	15 Mar 2025
	5 Packham St Box Hill North	3	House	\$1,406,000	15 Mar 2025
HEAVYSIDE	2/41 Medway St Box Hill North	2	Unit	\$710,000	14 Mar 2025

# Sold Properties

Address		Bedrooms	Туре	Price	Sold
	1/4 Ovens St Box Hill North	3	Townhouse	\$960,000	10 Mar 2025
	35 Marshall Rd Box Hill North	3	House	\$1,265,000	06 Mar 2025
	1 Tynong St Box Hill North	3	House	\$1,320,000	01 Mar 2025
	3/32 Severn St BOX HILL NORTH	2	Unit	\$728,000	27 Feb 2025
	23 Heathfield Rise Box Hill North	4	House	\$1,270,000	25 Feb 2025
	8/10 Fortune St Box Hill North	5	Flat/Unit/Apartment	\$1,450,000	24 Feb 2025
	6 Mitta St Box Hill North	2	House	\$1,482,000	22 Feb 2025
	33 Morley Cr Box Hill North	5	House	\$1,775,000	22 Feb 2025
	37 Werder St Box Hill North	6	House	\$1,900,000	20 Feb 2025
	2/465 Middleborough Rd Box Hill North	3	Townhouse	\$975,000	19 Feb 2025
	830 Station St Box Hill North	4	House	\$1,660,000	19 Feb 2025
	12 Dane St Box Hill North	3	House	\$2,650,000	16 Feb 2025



Whitehorse Office 166 Whitehorse Road, Blackburn 03 9908 5700

jelliscraig.com.au

Data is current as of PDF generation date 01/05/2025

- \* Updated Quarterly for the past 12 months
- ^ Updated daily for the past quarter
- ~ Updated daily: 33 recent results.

This publication contains data, analytics, statistics and other information supplied by PROPERTYDATAONLINE PTY LTD (PropertyData). The data provided in this publication is of a general nature and should not be construed as specific advice or relied upon in lieu of appropriate professional advice.

PropertyData relies upon data supplied by third parties and while the data is checked and reviewed, PropertyData does not warrant the accuracy or completeness of the information to the full extent permitted by the law and excludes all loss or damage howsoever arising (including through negligence) in connection with the data supplied by PropertyData. The State of Victoria owns the copyright in the Property Sales Data and reproduction of that data in any way without the consent of the State of Victoria will constitute a breach of the Copyright Act 1968 (cth). The State of Victoria does not warrant the accuracy or completeness of the Property Sales Data and any person using or relying upon such information does so on the basis that the State of Victoria accepts no responsibility or liability whatsoever for any errors, faults, defects or omissions in the information supplied.