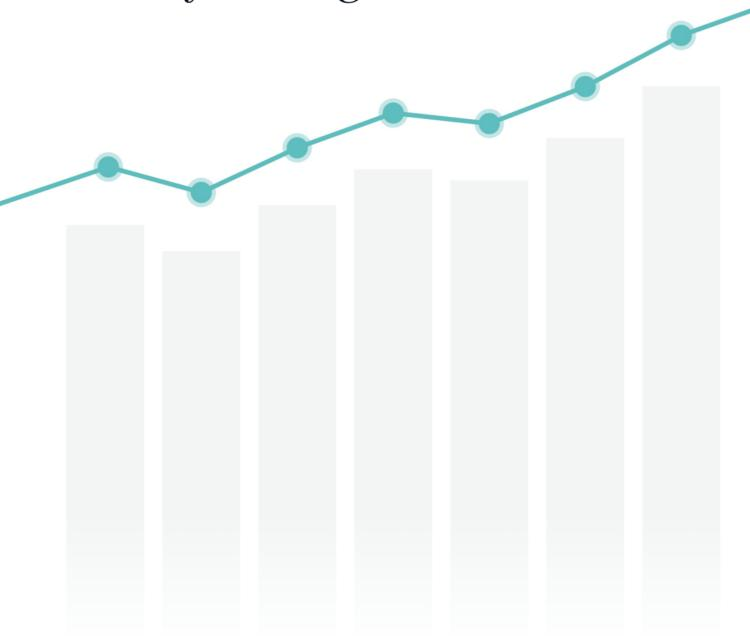
Jellis Craig

BOX HILL

Suburb Report

Know your neighbourhood.



Property Prices

Median House Price

Median Unit Price

Median

Quarterly Price Change

Median

Quarterly Price Change

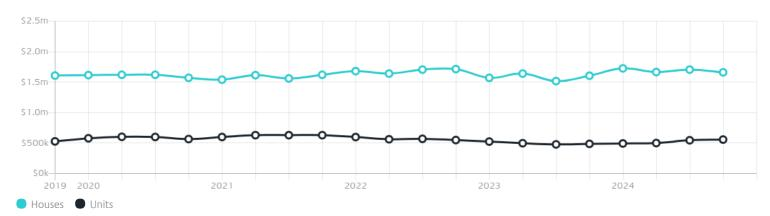
\$1.66m

-2.63% \

\$558k

2.08% ↑

Quarterly Price Change





Surrounding Suburbs

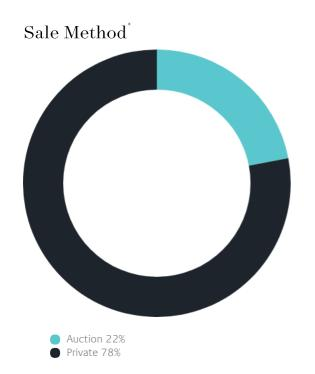
Median House Sale Price

Mont Albert \$2,332,000
Surrey Hills \$2,281,500
Box Hill \$1,660,000
Mont Albert North \$1,590,000
Blackburn \$1,517,000
Box Hill South \$1,441,500
Burwood \$1,390,000
Box Hill North \$1,360,000
Blackburn South \$1,343,500
Blackburn North \$1,268,000

Median Unit Sale Price

Mont Albert North \$1,220,000		
Blackburn North \$953,200		
Box Hill North \$900,000		
Box Hill South \$895,000		
Surrey Hills \$874,000		
Blackburn South \$870,000		
Burwood \$830,000		
Mont Albert \$750,000		
Blackburn \$670,000		
Box Hill \$557,900		

Sales Snapshot



Auction Clearance Rate

76.47%

Median Days on Market

54 days

Average Hold Period^{*}

6.0 years

Insights

Dwelling Type



Population [^]

14,353

Population Growth

25.96%

Median Age[^]

33 years

Ownership



Owned Outright 23% Mortgaged 21% Rented 56%

Median Asking Rent per week*

\$580

Rental Yield*

1.71%

Median Household Size

2.2 people

Sold Properties

Discover a snapshot of the most recent results for this suburb, to view the full 12 months of sales history, please go to jelliscraig.com.au/suburbinsights

Address		Bedrooms	Туре	Price	Sold
	503/712 Station St Box Hill	2	Apartment	\$435,000	27 Mar 2025
	315/6 John St Box Hill	1	Apartment	\$140,500	26 Mar 2025
	3/10 Simpsons Rd Box Hill	3	Townhouse	\$896,000	22 Mar 2025
	28 Collins St Box Hill	3	House	\$1,725,000	22 Mar 2025
	1509/545 Station St Box Hill	2	Apartment	\$582,000	15 Mar 2025
	10/14-16 James St Box Hill	1	Apartment	\$310,000	13 Mar 2025
	407/19-21 Poplar St Box Hill	2	Apartment	\$410,000	10 Mar 2025
	1423/850 Whitehorse Rd Box Hill	2	Apartment	\$465,000	06 Mar 2025
	35/16 Poplar St Box Hill	1	Unit	\$112,000	06 Mar 2025
	1/55 Bank St Box Hill	2	Unit	\$670,000	04 Mar 2025
	20 Standard Av Box Hill	2	House	\$850,000	27 Feb 2025
	906/36 Prospect St Box Hill	1	Strata Unit/Flat	\$500,000	25 Feb 2025

Sold Properties²

Address		Bedrooms	Туре	Price	Sold
	7/1093 Whitehorse Rd Box Hill	4	Flat/Unit/Apartment	\$1,135,000	24 Feb 2025
	1/15 Bishop St Box Hill	2	Unit	\$805,000	22 Feb 2025
	2023/850 Whitehorse Rd Box Hill	2	Subdivided Flat - Single OYO Flat	\$450,000	21 Feb 2025
	2709/850 Whitehorse Rd Box Hill	2	Apartment	\$670,000	19 Feb 2025
	1402/11 Prospect St Box Hill	3	Subdivided Flat - Single OYO Flat	\$655,790	19 Feb 2025
	4/21 Thames St Box Hill	2	Unit	\$682,000	15 Feb 2025
	1/95 Albion Rd Box Hill	2	Unit	\$700,000	15 Feb 2025
	50/5 Archibald St Box Hill	1	Apartment	\$95,000	12 Feb 2025
	3/9-11 Kent Rd Box Hill	1	Unit	\$275,000	12 Feb 2025
	LG2/1 Archibald St Box Hill	2	Subdivided Flat - Single OYO Flat	\$439,000	12 Feb 2025
	204/95 Thames St Box Hill	2	Apartment	\$490,000	11 Feb 2025
	802/15 Irving Av Box Hill	2	Subdivided Flat - Single OYO Flat	\$525,000	11 Feb 2025

Sold Properties

Address		Bedrooms	Туре	Price	Sold
	312/712 Station St Box Hill	2	Apartment	\$430,000	10 Feb 2025
	1505/6 Wellington Rd Box Hill	2	Strata Unit/Flat	\$499,000	08 Feb 2025
	113/6 John St Box Hill	1	Unit	\$132,000	07 Feb 2025
	404/9 Ellingworth Pde Box Hill	2	Subdivided Flat - Single OYO Flat	\$538,000	03 Feb 2025
	603/17 Arnold St Box Hill	3	Subdivided Flat - Single OYO Flat	\$755,000	03 Feb 2025
	3/30 Simpsons Rd Box Hill	2	Unit	\$718,000	01 Feb 2025
	604/1 Watts St Box Hill	2	Apartment	\$470,000	31 Jan 2025
	5/28 Ashted Rd Box Hill	2	Strata Flat - Single OYO Flat	\$380,000	22 Jan 2025
	404/1 Wellington Rd Box Hill	1	Apartment	\$127,000	21 Jan 2025
	19 Poplar St Box Hill	2	House	\$510,000	20 Jan 2025
	101/17 Poplar St Box Hill	2	Subdivided Flat - Single OYO Flat	\$430,000	20 Jan 2025
	17/41-45 Harrow St Box Hill	2	Apartment	\$555,000	19 Jan 2025



Whitehorse Office 166 Whitehorse Road, Blackburn 03 9908 5700

jelliscraig.com.au

Data is current as of PDF generation date 01/04/2025

- * Updated Quarterly for the past 12 months
- ^ Updated daily for the past quarter
- ~ Updated daily: 33 recent results.

This publication contains data, analytics, statistics and other information supplied by PROPERTYDATAONLINE PTY LTD (PropertyData). The data provided in this publication is of a general nature and should not be construed as specific advice or relied upon in lieu of appropriate professional advice.

PropertyData relies upon data supplied by third parties and while the data is checked and reviewed, PropertyData does not warrant the accuracy or completeness of the information to the full extent permitted by the law and excludes all loss or damage howsoever arising (including through negligence) in connection with the data supplied by PropertyData. The State of Victoria owns the copyright in the Property Sales Data and reproduction of that data in any way without the consent of the State of Victoria will constitute a breach of the Copyright Act 1968 (cth). The State of Victoria does not warrant the accuracy or completeness of the Property Sales Data and any person using or relying upon such information does so on the basis that the State of Victoria accepts no responsibility or liability whatsoever for any errors, faults, defects or omissions in the information supplied.