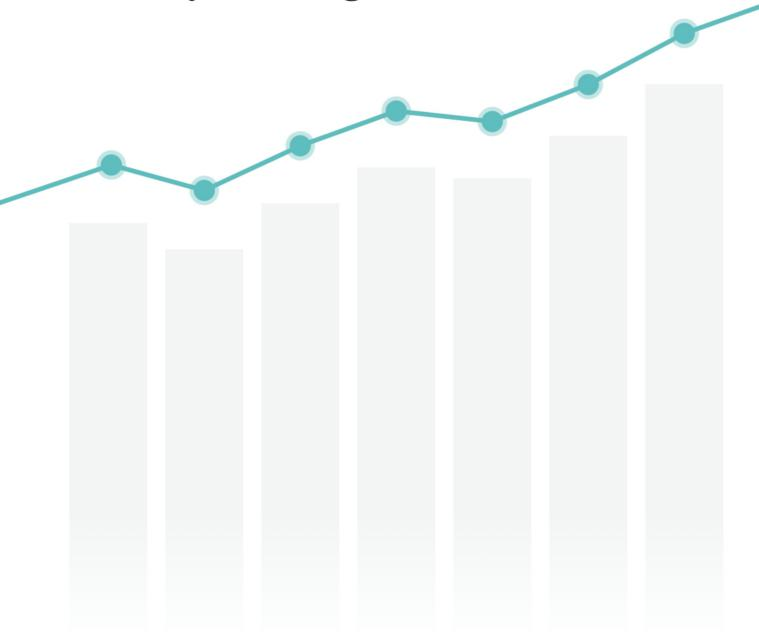
# Jellis Craig

BOX HILL SOUTH

# Suburb Report

Know your neighbourhood.



## Property Prices

Median House Price

Median Unit Price

Median

Quarterly Price Change

Median

Quarterly Price Change

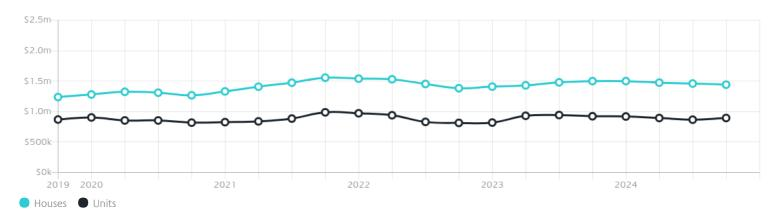
\$1.44m


-1.26%  $\checkmark$ 

\$895k

3.17% ↑

#### Quarterly Price Change





1

## Surrounding Suburbs

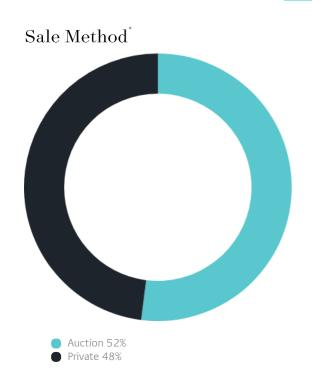
#### Median House Sale Price

Mont Albert \$2,332,000
Surrey Hills \$2,281,500
Box Hill \$1,660,000
Mont Albert North \$1,590,000
Blackburn \$1,517,000
Box Hill South \$1,441,500
Burwood \$1,390,000
Box Hill North \$1,360,000
Blackburn South \$1,343,500
Blackburn North \$1,268,000

#### Median Unit Sale Price

Mont Albert North \$1,220,000
Blackburn North \$953,200
Box Hill North \$900,000
Box Hill South \$895,000
Surrey Hills \$874,000
Blackburn South \$870,000
Burwood \$830,000
Mont Albert \$750,000
Blackburn \$670,000
Box Hill \$557,900

## Sales Snapshot



Auction Clearance Rate

78.57%

Median Days on Market

40 days

Average Hold Period\*

7.6 years

## Insights

### Dwelling Type

Houses 66%
Units 34%

Ownership

Owned Outright 36% Mortgaged 40% Rented 24%

Population <sup>^</sup>

8,491

Median Asking Rent per week\*

\$650

Population Growth

0.68%

Rental Yield\*

2.14%

Median Age<sup>^</sup>

39 years

Median Household Size

2.6 people

# Sold Properties

Discover a snapshot of the most recent results for this suburb, to view the full 12 months of sales history, please go to jelliscraig.com.au/suburbinsights

Address		Bedrooms	Туре	Price	Sold
	23 Kingswood Rise Box Hill South	3	Townhouse	\$1,125,000	26 Feb 2025
	2a Grandview Rd BOX HILL SOUTH	2	House	\$822,000	22 Feb 2025
	2/22 Frank St Box Hill South	4	Townhouse	\$1,660,000	15 Feb 2025
	36 Hill St Box Hill South	0	House	\$1,417,000	08 Feb 2025
	17 Duncan St Box Hill South	3	House	\$1,550,000	01 Jan 2025
	1/18 Foch St Box Hill South	4	Townhouse	\$1,272,000	20 Dec 2024
	26 Penrose St Box Hill South	4	House	\$1,750,000	18 Dec 2024
	30 Boardman Cl Box Hill South	3	House	\$911,000	18 Dec 2024
H	1/1 Verona St Box Hill South	2	Unit	\$655,000	14 Dec 2024
	922 Canterbury Rd Box Hill South	3	House	\$2,400,000	14 Dec 2024
	102/154 Elgar Rd Box Hill South	1	Subdivided Flat - Single OYO Flat	\$315,000	13 Dec 2024
	36/916 Canterbury Rd Box Hill South	2	Flat/Unit/Apartment	\$515,000	11 Dec 2024

# Sold Properties<sup>a</sup>

Address		Bedrooms	Туре	Price	Sold
	5 Gibson St Box Hill South	3	House	\$1,550,000	10 Dec 2024
	33 Massey St BOX HILL SOUTH	5	House	\$1,412,500	07 Dec 2024
	5 Nash Rd Box Hill South	4	House	\$1,451,000	02 Dec 2024
	12 Begonia St Box Hill South	3	House	\$1,250,000	30 Nov 2024
	31 Brook Cr Box Hill South	4	House	\$1,890,000	30 Nov 2024
	1/380 Station St Box Hill South	3	Flat/Unit/Apartment	\$1,668,000	23 Nov 2024
	12 Roberts Av Box Hill South	4	House	\$1,665,000	23 Nov 2024
THE THE	29 Haig St Box Hill South	3	House	\$1,423,000	23 Nov 2024
	2 Haughton Ct Box Hill South	4	House	\$2,450,000	23 Nov 2024
	3/52 Birdwood St Box Hill South	2	Unit	\$687,000	19 Nov 2024
	16 Nash Rd Box Hill South	3	House	\$1,411,000	16 Nov 2024
a de la constante de la consta	20 Surrey St Box Hill South	5	House	\$3,231,000	09 Nov 2024

# Sold Properties<sup>2</sup>

Address		Bedrooms	Туре	Price	Sold
	1a Asquith St Box Hill South	3	Townhouse	\$950,000	09 Nov 2024
	51 Roberts Av Box Hill South	3	House	\$1,305,000	09 Nov 2024
	15 Chaucer St Box Hill South	3	House	\$1,680,000	09 Nov 2024
1 2 C AND	2/89 Eley Rd Box Hill South	2	Unit	\$870,000	06 Nov 2024
	2a Arcadia St Box Hill South	3	House	\$957,500	02 Nov 2024
	17 Cadorna St Box Hill South	4	House	\$1,470,000	31 Oct 2024
	2/7 Halsey St Box Hill South	4	Townhouse	\$1,518,000	26 Oct 2024
	5 Kingswood Rise Box Hill South	4	Townhouse	\$1,243,000	26 Oct 2024
	810 Canterbury Rd Box Hill South	3	House	\$1,365,000	26 Oct 2024
	3 Nash Rd Box Hill South	4	House	\$1,310,000	26 Oct 2024
IM Cause	45 Monash St Box Hill South	2	House	\$3,160,000	25 Oct 2024
	17/7 Hay St Box Hill South	3	Townhouse	\$630,000	24 Oct 2024



Whitehorse Office 166 Whitehorse Road, Blackburn 03 9908 5700

jelliscraig.com.au

Data is current as of PDF generation date 01/03/2025

- \* Updated Quarterly for the past 12 months
- ^ Updated daily for the past quarter
- ~ Updated daily: 33 recent results.

This publication contains data, analytics, statistics and other information supplied by PROPERTYDATAONLINE PTY LTD (PropertyData). The data provided in this publication is of a general nature and should not be construed as specific advice or relied upon in lieu of appropriate professional advice.

PropertyData relies upon data supplied by third parties and while the data is checked and reviewed, PropertyData does not warrant the accuracy or completeness of the information to the full extent permitted by the law and excludes all loss or damage howsoever arising (including through negligence) in connection with the data supplied by PropertyData. The State of Victoria owns the copyright in the Property Sales Data and reproduction of that data in any way without the consent of the State of Victoria will constitute a breach of the Copyright Act 1968 (cth). The State of Victoria does not warrant the accuracy or completeness of the Property Sales Data and any person using or relying upon such information does so on the basis that the State of Victoria accepts no responsibility or liability whatsoever for any errors, faults, defects or omissions in the information supplied.