# Suburb INSIGHTS

3187 BRIGHTON EAST









Jellis Craig

## Property Prices

Median House Price

Median Unit Price

Median

Quarterly Price Change

Median

Quarterly Price Change

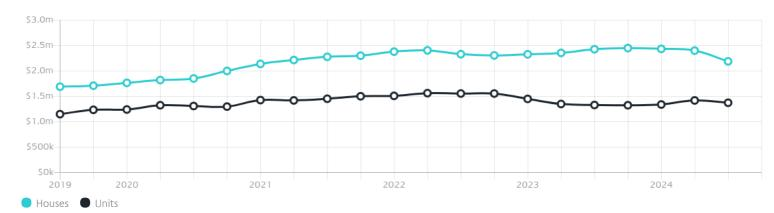
\$2.19m

-8.83% \

\$1.37m

*-*3.23%↓

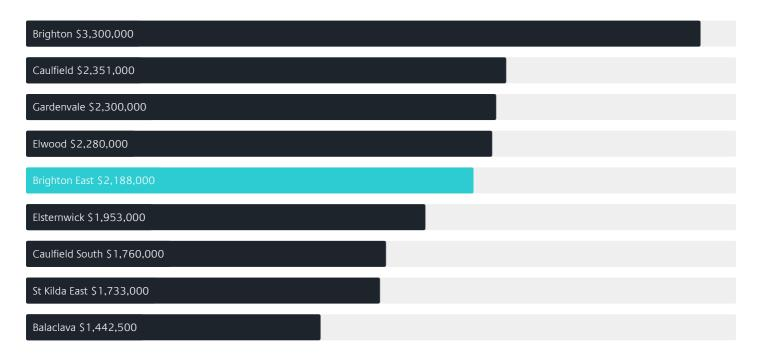
#### Quarterly Price Change



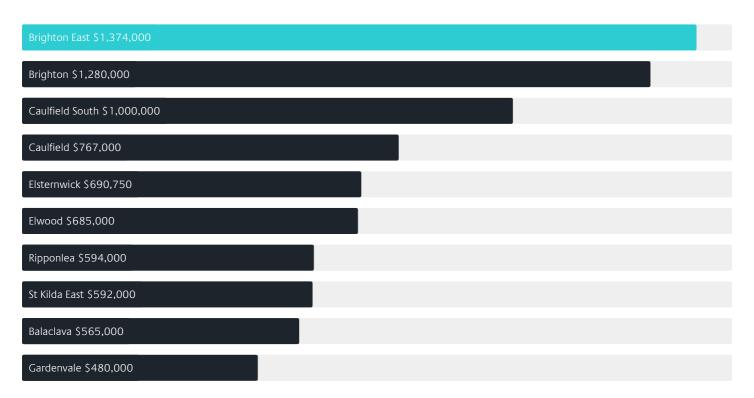


### Surrounding Suburbs

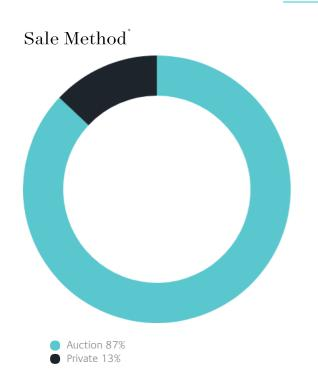
#### Median House Sale Price



#### Median Unit Sale Price



### Sales Snapshot



Auction Clearance Rate

65.79%

Median Days on Market

25 days

Average Hold Period<sup>\*</sup>

6.6 years

### Insights

Dwelling Type

Houses 68%
Units 32%

Ownership

Owned Outright 45% Mortgaged 38% Rented 17%

Population

16,757

Median Asking Rent per week\*

\$990

Population Growth

4.74%

Rental Yield\*

2.36%

Median Age<sup>^</sup>

45 years

Median Household Size

2.6 people

### Sold Properties<sup>a</sup>

Discover a snapshot of the most recent results for this suburb, to view the full 12 months of sales history, please go to jelliscraig.com.au/suburbinsights

Address		Bedrooms	Туре	Price	Sold
	676 Hawthorn Rd Brighton East	3	Townhouse	\$1,413,000	30 Nov 2024
	2/37 Regent St Brighton East	3	Unit	\$1,025,000	23 Nov 2024
T.E.	2/133 Thomas St BRIGHTON EAST	2	Apartment	\$585,000	19 Nov 2024
	76a Hodder St Brighton East	4	Townhouse	\$1,925,000	16 Nov 2024
	66 Hodder St Brighton East	3	House	\$1,950,000	26 Oct 2024
	56 Hodder St Brighton East	3	Townhouse	\$1,600,000	24 Oct 2024
	3 Carween Av Brighton East	2	House	\$1,390,000	19 Oct 2024
	2a Letchworth Av Brighton East	2	House	\$815,000	18 Oct 2024
	30 Charles St Brighton East	3	House	\$1,800,000	12 Oct 2024
	34 Camperdown St Brighton East	4	House	\$2,635,000	06 Oct 2024
	4/60-62 Milroy St Brighton East	3	Townhouse	\$1,240,000	05 Oct 2024
	25 Davey Av Brighton East	5	House	\$2,526,000	05 Oct 2024

## Sold Properties

Address		Bedrooms	Туре	Price	Sold
	66 Thomas St Brighton East	4	House	\$2,550,000	03 Oct 2024
12.0	7/126 Centre Rd BRIGHTON EAST	2	Unit	\$605,000	26 Sep 2024
	14 Melosa Av Brighton East	3	House	\$1,560,000	26 Sep 2024
- Wing	4 Henry St Brighton East	4	House	\$2,036,000	25 Sep 2024
	56A Baird St Brighton East	3	House	\$1,550,000	21 Sep 2024
	3 Agnew St Brighton East	2	House	\$981,000	21 Sep 2024
	6/745 Hawthorn Rd Brighton East	2	Unit	\$870,000	20 Sep 2024
	2/5 Billson St Brighton East	2	Flat/Unit/Apartment	\$915,000	19 Sep 2024
	174 Dendy St Brighton East	3	House	\$2,300,000	17 Sep 2024
	3 Elizabeth St Brighton East	4	House	\$2,090,000	17 Sep 2024
	18a Blanche St Brighton East	3	Townhouse	\$1,975,000	14 Sep 2024
	26 Binnie St Brighton East	3	House	\$3,100,000	14 Sep 2024

## Sold Properties

Address		Bedrooms	Туре	Price	Sold
	2/743 Nepean Hwy Brighton East	3	Townhouse	\$1,000,000	07 Sep 2024
	3a Sunnyside Av Brighton East	3	Townhouse	\$1,826,000	07 Sep 2024
	13/373 South Rd Brighton East	2	Unit	\$850,000	05 Sep 2024
	32 Letchworth Av Brighton East	4	House	\$2,500,000	04 Sep 2024
	306 North Rd Brighton East	4	House	\$1,355,000	31 Aug 2024
	7/38 Union St Brighton East	3	Townhouse	\$1,350,000	29 Aug 2024
	387 South Rd Brighton East	4	House	\$1,570,000	29 Aug 2024
	3/1 Gleniffer Av Brighton East	3	Flat/Unit/Apartment	\$1,398,000	27 Aug 2024
A Shelle	17b Bright St Brighton East	4	Townhouse	\$1,450,000	26 Aug 2024
	1 Percival St Brighton East	3	Townhouse	\$1,646,000	24 Aug 2024
	219b South Rd Brighton East	3	Townhouse	\$1,495,000	23 Aug 2024
TOTAL CONTROL OF THE PARTY OF T	17 Dunoon Ct Brighton East	4	House	\$1,880,000	22 Aug 2024



Brighton Office Level 1, 181 Bay Street, Brighton 03 9194 1200

jelliscraig.com.au

Data is current as of PDF generation date 01/12/2024

- \* Updated Quarterly for the past 12 months
- ^ Updated daily for the past quarter
- ~ Updated daily: 33 recent results.

This publication contains data, analytics, statistics and other information supplied by PROPERTYDATAONLINE PTY LTD (PropertyData). The data provided in this publication is of a general nature and should not be construed as specific advice or relied upon in lieu of appropriate professional advice.

PropertyData relies upon data supplied by third parties and while the data is checked and reviewed, PropertyData does not warrant the accuracy or completeness of the information to the full extent permitted by the law and excludes all loss or damage howsoever arising (including through negligence) in connection with the data supplied by PropertyData. The State of Victoria owns the copyright in the Property Sales Data and reproduction of that data in any way without the consent of the State of Victoria will constitute a breach of the Copyright Act 1968 (cth). The State of Victoria does not warrant the accuracy or completeness of the Property Sales Data and any person using or relying upon such information does so on the basis that the State of Victoria accepts no responsibility or liability whatsoever for any errors, faults, defects or omissions in the information supplied.