

BRIGHTON EAST

Suburb Report

Know your neighbourhood.



Property Prices

Median House Price

Median Unit Price

Median

Quarterly Price Change

Median

Quarterly Price Change

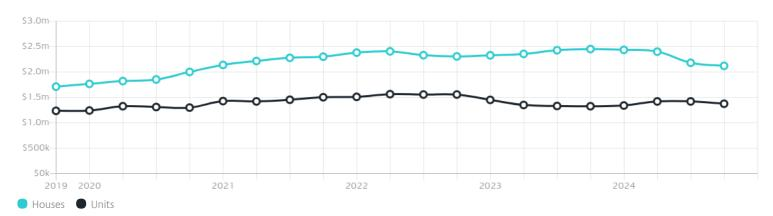
\$2.12m

*-*2.75% ↓

\$1.37m

*-*3.23%↓

Quarterly Price Change

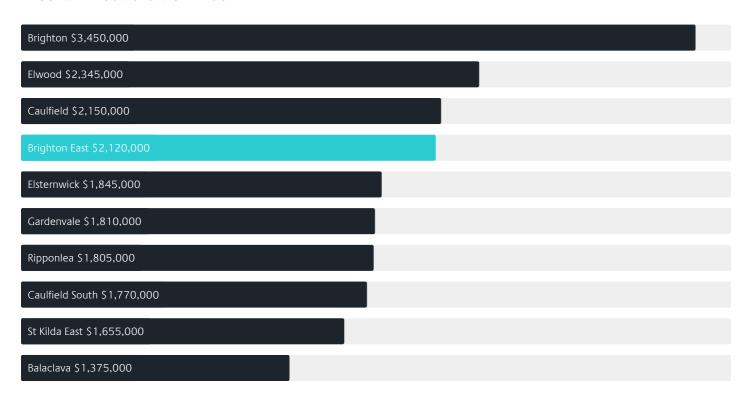




1

Surrounding Suburbs

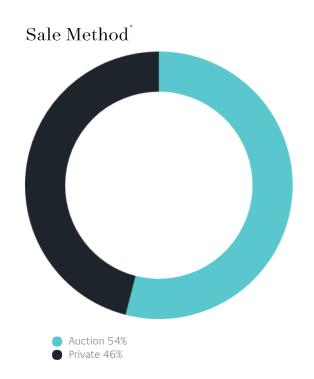
Median House Sale Price



Median Unit Sale Price

Brighton East \$1,374,000
Brighton \$1,315,500
Caulfield South \$990,000
Caulfield \$818,500
Elsternwick \$690,750
Elwood \$670,000
Ripponlea \$630,000
Balaclava \$590,000
St Kilda East \$574,500
Gardenvale \$535,000

Sales Snapshot



Auction Clearance Rate

84%

Median Days on Market

25 days

Average Hold Period^{*}

6.6 years

Insights



Houses 68%
Units 32%

Ownership

Owned Outright 45% Mortgaged 38% Rented 17%

Population

16,757

Median Asking Rent per week*

\$1,000

Population Growth

4.74%

Rental Yield*

2.36%

Median Age[^]

45 years

Median Household Size

2.6 people

Sold Properties

Discover a snapshot of the most recent results for this suburb, to view the full 12 months of sales history, please go to jelliscraig.com.au/suburbinsights

Address		Bedrooms	Туре	Price	Sold
	14 Valanne St Brighton East	3	House	\$1,680,000	22 Feb 2025
	25 Charles St Brighton East	4	House	\$2,365,000	20 Feb 2025
	6 Tuxen Ct Brighton East	5	House	\$2,900,000	01 Feb 2025
	8 Ratho Av Brighton East	3	House	\$1,740,000	19 Jan 2025
Char	12 Canberra Gr Brighton East	4	House	\$3,600,000	15 Jan 2025
	2a Oxford St Brighton East	4	House	\$1,940,000	05 Jan 2025
	29 Northern Av Brighton East	2	Townhouse	\$1,050,000	23 Dec 2024
	14 Holmhurst Ct Brighton East	5	House	\$2,670,000	19 Dec 2024
	20 Agnew St Brighton East	4	House	\$2,017,500	12 Dec 2024
	54 Milroy St Brighton East	3	House	\$2,050,000	09 Dec 2024
	1a Dumaresq St Brighton East	3	Townhouse	\$1,200,000	07 Dec 2024
	4 Alford St Brighton East	5	House	\$2,829,250	07 Dec 2024

Sold Properties

Address		Bedrooms	Туре	Price	Sold
	255 Dendy St Brighton East	4	House	\$3,115,000	05 Dec 2024
	10 Milliara Gr Brighton East	4	House	\$2,300,000	05 Dec 2024
	17 Cummins Rd Brighton East	3	House	\$1,800,000	05 Dec 2024
	5/21 Cluden St Brighton East	3	Unit	\$1,203,000	04 Dec 2024
	8 Shasta Av Brighton East	5	House	\$2,621,000	03 Dec 2024
	676 Hawthorn Rd Brighton East	3	House	\$1,413,000	30 Nov 2024
	2/37 Regent St Brighton East	3	Unit	\$1,025,000	23 Nov 2024
	2/11 Elizabeth St Brighton East	3	Unit	\$1,840,000	23 Nov 2024
	87 Union St Brighton East	2	House	\$1,520,000	20 Nov 2024
	1 Ward St Brighton East	4	House	\$2,400,000	20 Nov 2024
	18 Milliara Gr Brighton East	5	House	\$2,905,000	20 Nov 2024
	2/133 Thomas St BRIGHTON EAST	2	Apartment	\$585,000	19 Nov 2024

Sold Properties²

Address		Bedrooms	Туре	Price	Sold
	14 Brown St Brighton East	2	House	\$1,030,000	19 Nov 2024
13 day	3 Henslow Ct Brighton East	4	House	\$1,890,000	16 Nov 2024
	16b Caramar Av Brighton East	4	Townhouse	\$2,032,000	16 Nov 2024
	76a Hodder St Brighton East	4	Townhouse	\$1,925,000	16 Nov 2024
	3 Connor St Brighton East	5	House	\$3,185,000	16 Nov 2024
	1 Perry Ct Brighton East	3	Townhouse	\$1,700,000	15 Nov 2024
	6 Chapman St Brighton East	3	House	\$2,550,000	14 Nov 2024
	55 Baird St Brighton East	4	House	\$2,675,000	11 Nov 2024
	26 Clinton St Brighton East	3	House	\$1,750,000	11 Nov 2024
9,000	18 Northern Av Brighton East	4	House	\$1,956,200	08 Nov 2024
	34b Cluden St Brighton East	4	House	\$3,180,000	08 Nov 2024
	4/133 Thomas St Brighton East	2	Apartment	\$605,000	06 Nov 2024



Brighton Office Level 1, 181 Bay Street, Brighton 03 9194 1200

jelliscraig.com.au

Data is current as of PDF generation date 01/03/2025

- * Updated Quarterly for the past 12 months
- ^ Updated daily for the past quarter
- ~ Updated daily: 33 recent results.

This publication contains data, analytics, statistics and other information supplied by PROPERTYDATAONLINE PTY LTD (PropertyData). The data provided in this publication is of a general nature and should not be construed as specific advice or relied upon in lieu of appropriate professional advice.

PropertyData relies upon data supplied by third parties and while the data is checked and reviewed, PropertyData does not warrant the accuracy or completeness of the information to the full extent permitted by the law and excludes all loss or damage howsoever arising (including through negligence) in connection with the data supplied by PropertyData. The State of Victoria owns the copyright in the Property Sales Data and reproduction of that data in any way without the consent of the State of Victoria will constitute a breach of the Copyright Act 1968 (cth). The State of Victoria does not warrant the accuracy or completeness of the Property Sales Data and any person using or relying upon such information does so on the basis that the State of Victoria accepts no responsibility or liability whatsoever for any errors, faults, defects or omissions in the information supplied.