

BRUNSWICK EAST

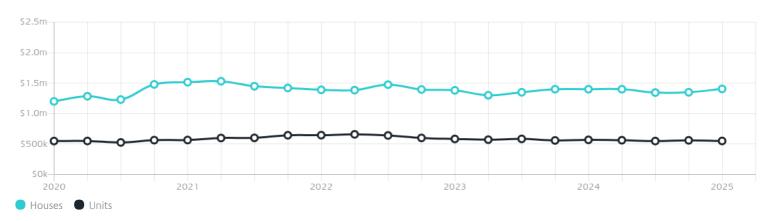
Suburb Report


Know your neighbourhood.

Property Prices

| Median House Price | | Median Unit Price | |
|--------------------|------------------------|-------------------|------------------------|
| Median | Quarterly Price Change | Median | Quarterly Price Change |
| \$1.41m | 4. 07%↑ | \$551k | -1.87%↓ |

Quarterly Price Change^{*}





Surrounding Suburbs

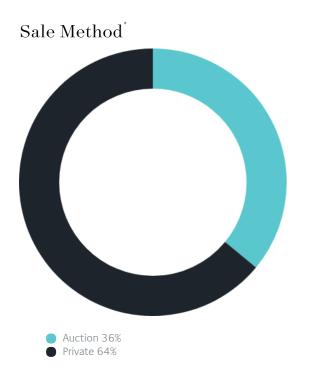
 ${\rm Median\ House\ Sale\ Price}^{^{*}}$

| Carlton North \$1,680,000 |
|----------------------------|
| Princes Hill \$1,677,500 |
| Clifton Hill \$1,625,000 |
| Northcote \$1,605,000 |
| Fitzroy North \$1,525,000 |
| Thornbury \$1,455,000 |
| Brunswick East \$1,405,000 |
| Carlton \$1,370,000 |
| Brunswick \$1,300,000 |
| Brunswick West \$1,286,250 |

${\rm Median}\ {\rm Unit}\ {\rm Sale}\ {\rm Price}^{^*}$

| Clifton Hill \$872,500 |
|--------------------------|
| Carlton North \$730,000 |
| Fitzroy North \$710,000 |
| Northcote \$665,000 |
| Brunswick \$600,000 |
| Thornbury \$572,000 |
| Brunswick East \$551,250 |
| Carlton \$509,500 |
| Brunswick West \$497,500 |

Sales Snapshot



Auction Clearance Rate^{*} 81.82%

Median Days on Market

24 days

Average Hold Period^{*}

6.6 years

Insights

| Dwelling Type [^] Houses 23% Units 77% | Ownership Owned Outright 20% • Mortgaged 29% • Rented 51% | | | |
|--|--|--|--|--|
| Population | Median Asking Rent per week | | | |
| 13,279 | \$795 | | | |
| Population $\operatorname{Growth}^{}$ | Rental Yield [*] | | | |
| 15.43% | 3.04% | | | |
| Median Age [^] | Median Household Size | | | |
| 33 years | 2 people | | | |

Sold Properties[~]

Discover a snapshot of the most recent results for this suburb, to view the full 12 months of sales history, please go to jelliscraig.com.au/suburbinsights

| Address | | Bedrooms | Туре | Price | Sold |
|---------|--|----------|-----------|-------------|-------------|
| | 9 Nunan St Brunswick East | 4 | House | \$1,245,000 | 31 May 2025 |
| | 22 Roberts St Brunswick East | 3 | House | \$1,550,000 | 31 May 2025 |
| | 60 Glenmorgan St Brunswick East | 4 | House | \$1,886,000 | 31 May 2025 |
| | 1a Lyndhurst Cr Brunswick East | 2 | Townhouse | \$957,000 | 31 May 2025 |
| | 111/22 Barkly St Brunswick East | 1 | Apartment | \$436,000 | 28 May 2025 |
| | 19 Nunan St Brunswick East | 4 | House | \$1,320,000 | 24 May 2025 |
| | 193 Stewart St Brunswick East | 3 | House | \$1,556,000 | 24 May 2025 |
| | 41 John St Brunswick East | 3 | House | \$1,660,000 | 24 May 2025 |
| | 17 Clarke St Brunswick East | 4 | House | \$2,600,000 | 22 May 2025 |
| | 4/355 Lygon St Brunswick East | 2 | Unit | \$711,000 | 21 May 2025 |
| | 25 Hutchinson St Brunswick East | 3 | House | \$930,000 | 19 May 2025 |
| | 305/304-310 Lygon St Brunswick East | 2 | Apartment | \$550,000 | 16 May 2025 |

Sold Properties^{*}

| Address | | Bedrooms | Туре | Price | Sold |
|---------|--------------------------------------|----------|-----------|-------------|-------------|
| | 5/33 Brunswick Rd Brunswick East | 3 | Unit | \$765,000 | 16 May 2025 |
| | 9g Clarke St Brunswick East | 4 | Townhouse | \$1,600,000 | 09 May 2025 |
| | 505/1 Brunswick Rd Brunswick East | 2 | Apartment | \$530,000 | 09 May 2025 |
| | 114/270 Lygon St Brunswick East | 2 | Apartment | \$650,000 | 07 May 2025 |
| | 107/360 Lygon St Brunswick East | 2 | Apartment | \$435,000 | 02 May 2025 |
| | 1002/176 Edward St Brunswick East | 1 | Apartment | \$356,000 | 01 May 2025 |
| | 2/23 Balmoral Av Brunswick East | 1 | Apartment | \$385,000 | 26 Apr 2025 |
| | 5407/185 Weston St Brunswick East | 2 | Apartment | \$480,000 | 23 Apr 2025 |
| | 306/466 Lygon St Brunswick East | 2 | Apartment | \$525,000 | 22 Apr 2025 |
| Sold | 1609/182 Edward St Brunswick East | 2 | Apartment | \$720,000 | 16 Apr 2025 |
| | 402/104 John St Brunswick East | 2 | Apartment | \$746,000 | 15 Apr 2025 |
| | 177 Glenlyon Rd Brunswick East | 2 | House | \$1,020,000 | 15 Apr 2025 |

Sold Properties^{*}

| Address | | Bedrooms | Туре | Price | Sold |
|---------|--|----------|---------------------------------|-------------|-------------|
| | 228/22 Barkly St Brunswick East | 1 | Subdivided Unit/Villa/Townhouse | \$475,000 | 15 Apr 2025 |
| | 7 French Av Brunswick East | 4 | House | \$2,100,000 | 13 Apr 2025 |
| | 38 St Phillip St Brunswick East | 2 | House | \$1,080,000 | 12 Apr 2025 |
| | 5/127 Victoria St BRUNSWICK EAST | 2 | Unit | \$668,000 | 12 Apr 2025 |
| | 5/215 Edward St Brunswick East | 3 | Townhouse | \$1,282,500 | 12 Apr 2025 |
| | 1 Ivory Way Brunswick East | 3 | House | \$1,315,000 | 12 Apr 2025 |
| | 36/191-193 Lygon St Brunswick East | 1 | Apartment | \$420,000 | 11 Apr 2025 |
| | 1707/182 Edward St Brunswick East | 1 | Apartment | \$440,000 | 11 Apr 2025 |
| | 306A/14 Little Miller St Brunswick East | 4 | Unit | \$1,310,000 | 10 Apr 2025 |
| | 510/29 Nicholson St Brunswick East | 2 | Apartment | \$672,000 | 10 Apr 2025 |
| | 303/24 Barkly St Brunswick East | 2 | Apartment | \$720,000 | 09 Apr 2025 |
| | 111/360 Lygon St Brunswick East | 1 | Apartment | \$350,000 | 07 Apr 2025 |



Brunswick Office 179 Sydney Rd, Brunswick 03 9387 5888

jelliscraig.com.au

Data is current as of PDF generation date 01/06/2025

* Updated Quarterly for the past 12 months

^ Updated daily for the past quarter

~ Updated daily: 33 recent results.

This publication contains data, analytics, statistics and other information supplied by PROPERTYDATAONLINE PTY LTD (PropertyData). The data provided in this publication is of a general nature and should not be construed as specific advice or relied upon in lieu of appropriate professional advice.

PropertyData relies upon data supplied by third parties and while the data is checked and reviewed, PropertyData does not warrant the accuracy or completeness of the information to the full extent permitted by the law and excludes all loss or damage howsoever arising (including through negligence) in connection with the data supplied by PropertyData. The State of Victoria owns the copyright in the Property Sales Data and reproduction of that data in any way without the consent of the State of Victoria will constitute a breach of the Copyright Act 1968 (cth). The State of Victoria does not warrant the accuracy or completeness of the Property Sales Data and any person using or relying upon such information does so on the basis that the State of Victoria accepts no responsibility or liability whatsoever for any errors, faults, defects or omissions in the information supplied.