

BRUNSWICK WEST

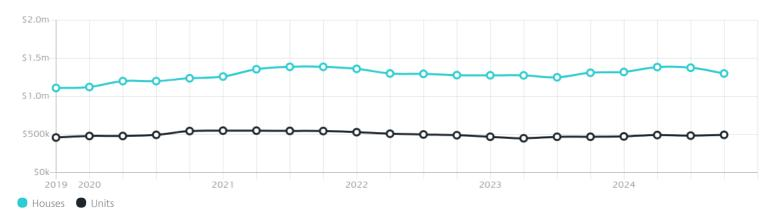
Suburb Report


Know your neighbourhood.

Property Prices

Median House Price [*]		Median Unit Price	Median Unit Price [*]			
Median	Quarterly Price Change	Median	Quarterly Price Change			
\$1.30m	-5.48%↓	\$495k	2.06% \uparrow			

Quarterly Price Change^{*}





Surrounding Suburbs

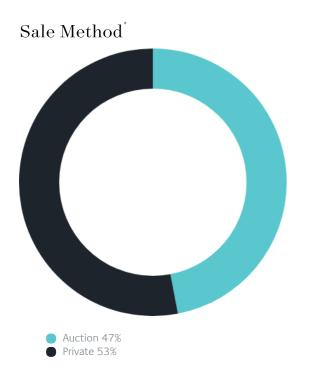
${\rm Median\ House\ Sale\ Price}^{^{*}}$

Travancore \$1,718,500	
Carlton North \$1,575,000	
Moonee Ponds \$1,525,000	
Carlton \$1,390,000	
Ascot Vale \$1,368,000	
Brunswick West \$1,300,000	
Brunswick \$1,300,000	
Maribyrnong \$1,300,000	
Kensington \$1,152,000	
Flemington \$1,100,000	

${\rm Median}\ {\rm Unit}\ {\rm Sale}\ {\rm Price}^{^*}$

Carlton North \$695,000
Brunswick \$600,000
Kensington \$581,100
Moonee Ponds \$580,000
Ascot Vale \$527,500
Maribyrnong \$515,000
Brunswick West \$495,000
Carlton \$478,000
Flemington \$405,000
Travancore \$370,000

Sales Snapshot



Auction Clearance Rate^{*} 92.68%

Median Days on Market

26 days

Average Hold Period^{*} 7.3 years

Insights

Dwelling Type [^] Houses 38% Units 62%	Ownership Owned Outright 26% Mortgaged 29% Rented 45%
Population	Median Asking Rent per week [*]
14,746	\$750
$\textbf{Population Growth}^{}$	${\rm Rental} \; {\rm Yield}^{^*}$
4.15%	2.84%
Median Age [^]	Median Household Size
34 years	2.1 people

Sold Properties[~]

Discover a snapshot of the most recent results for this suburb, to view the full 12 months of sales history, please go to jelliscraig.com.au/suburbinsights

Address		Bedrooms	Туре	Price	Sold
	1/3 Turnbull Ct Brunswick West	2	Townhouse	\$800,000	29 Mar 2025
	6 Mincha St Brunswick West	3	House	\$1,000,000	29 Mar 2025
	6/26 Cohuna St Brunswick West	2	Apartment	\$505,000	28 Mar 2025
	510/3 Olive York Way Brunswick West	2	Apartment	\$500,000	26 Mar 2025
	2/18 Murray St BRUNSWICK WEST	2	Unit	\$423,000	25 Mar 2025
	24 Cornwall St Brunswick West	4	House	\$1,580,000	22 Mar 2025
	30 Cook St Brunswick West	2	House	\$1,250,000	20 Mar 2025
	6/1 Duggan St Brunswick West	2	House	\$430,000	19 Mar 2025
	21b Mclean St Brunswick West	2	Townhouse	\$690,000	15 Mar 2025
	13 Cook St Brunswick West	5	House	\$1,910,000	15 Mar 2025
	1 Hodgins Ct Brunswick West	3	House	\$910,000	15 Mar 2025
	4/427 Brunswick Rd Brunswick West	2	Flat	\$451,000	14 Mar 2025

Sold Properties[~]

Address		Bedrooms	Туре	Price	Sold
	190 Hope St Brunswick West	3	House	\$1,435,000	14 Mar 2025
	6/12 Mccoll Ct Brunswick West	1	Apartment	\$255,000	12 Mar 2025
	4/7 Egginton St Brunswick West	2	Townhouse	\$508,000	06 Mar 2025
	213/446 Moreland Rd Brunswick West	4	Flat/Unit/Apartment	\$450,000	06 Mar 2025
	15/612 Moreland Rd Brunswick West	1	Apartment	\$280,000	05 Mar 2025
	106/446 Moreland Rd Brunswick West	1	Apartment	\$328,000	04 Mar 2025
	7/3 Turnbull Ct Brunswick West	2	Townhouse	\$697,500	01 Mar 2025
	8/173 Union St Brunswick West	1	Unit	\$355,000	01 Mar 2025
	133 Pearson St Brunswick West	4	House	\$1,200,000	27 Feb 2025
	8/3 Allard St Brunswick West	1	House	\$285,000	27 Feb 2025
	12/614 Moreland Rd Brunswick West	2	Apartment	\$380,000	27 Feb 2025
	13/137 Melville Rd Brunswick West	2	Apartment	\$585,000	25 Feb 2025

Sold Properties^{*}

Address		Bedrooms	Туре	Price	Sold
	102/1 Duggan St Brunswick West	2	Apartment	\$380,000	25 Feb 2025
	404 Albert St Brunswick West	2	House	\$830,000	22 Feb 2025
	1/4a Duggan St Brunswick West	3	Townhouse	\$770,000	22 Feb 2025
	14/13 Hopetoun Av Brunswick West	2	Apartment	\$390,000	21 Feb 2025
	6/16 Jolley St Brunswick West	1	Unit	\$350,000	21 Feb 2025
	3/2 Cooper St Brunswick West	2	Townhouse	\$662,500	20 Feb 2025
	204/3 Duggan St Brunswick West	2	Apartment	\$430,000	17 Feb 2025
	16/556 Moreland Rd BRUNSWICK WEST	1	Apartment	\$240,000	16 Feb 2025
	4/86 Pearson St Brunswick West	2	Unit	\$697,500	15 Feb 2025
	Heller St Brunswick West	1	Strata Unit/Flat	\$318,000	15 Feb 2025
	9/87 Heller St Brunswick West	1	Apartment	\$318,000	15 Feb 2025
	70 Whitby St Brunswick West	3	House	\$1,350,000	15 Feb 2025

Alar Th



Brunswick Office 179 Sydney Rd, Brunswick 03 9387 5888

jelliscraig.com.au

Data is current as of PDF generation date 01/04/2025

* Updated Quarterly for the past 12 months

^ Updated daily for the past quarter

~ Updated daily: 33 recent results.

This publication contains data, analytics, statistics and other information supplied by PROPERTYDATAONLINE PTY LTD (PropertyData). The data provided in this publication is of a general nature and should not be construed as specific advice or relied upon in lieu of appropriate professional advice.

PropertyData relies upon data supplied by third parties and while the data is checked and reviewed, PropertyData does not warrant the accuracy or completeness of the information to the full extent permitted by the law and excludes all loss or damage howsoever arising (including through negligence) in connection with the data supplied by PropertyData. The State of Victoria owns the copyright in the Property Sales Data and reproduction of that data in any way without the consent of the State of Victoria will constitute a breach of the Copyright Act 1968 (cth). The State of Victoria does not warrant the accuracy or completeness of the Property Sales Data and any person using or relying upon such information does so on the basis that the State of Victoria accepts no responsibility or liability whatsoever for any errors, faults, defects or omissions in the information supplied.