

BRUNSWICK WEST

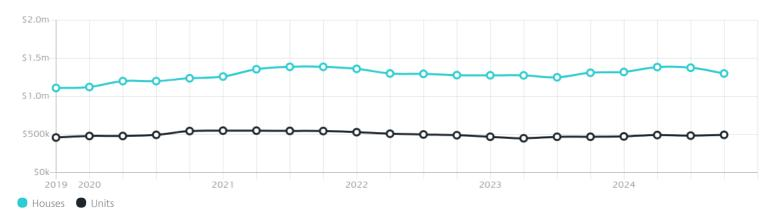
Suburb Report


Know your neighbourhood.

Property Prices

Median House Price		Median Unit Price	Median Unit Price [*]			
Median	Quarterly Price Change	Median	Quarterly Price Change			
\$1.30m	-5.48%↓	\$495k	2.06% \uparrow			

Quarterly Price Change^{*}





Surrounding Suburbs

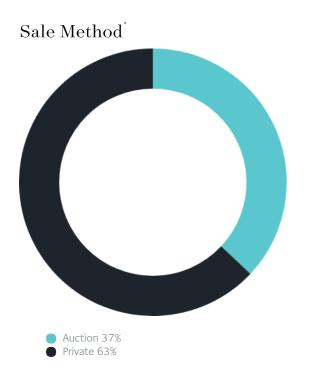
${\rm Median\ House\ Sale\ Price}^{^{*}}$

Travancore \$1,718,500	
Carlton North \$1,575,000	
Moonee Ponds \$1,525,000	
Carlton \$1,390,000	
Ascot Vale \$1,368,000	
Brunswick West \$1,300,000	
Brunswick \$1,300,000	
Maribyrnong \$1,300,000	
Kensington \$1,152,000	
Flemington \$1,100,000	

${\rm Median}\ {\rm Unit}\ {\rm Sale}\ {\rm Price}^{^*}$

Carlton North \$695,000
Brunswick \$600,000
Kensington \$581,100
Moonee Ponds \$580,000
Ascot Vale \$527,500
Maribyrnong \$515,000
Brunswick West \$495,000
Carlton \$478,000
Flemington \$405,000
Travancore \$370,000

Sales Snapshot



Auction Clearance Rate * 94.12%

Median Days on Market $^{^{\wedge}}$ 26 days

Average Hold Period^{*} 7.3 years

Insights

Dwelling Type [^] Houses 38% Units 62%	Ownership [^] Owned Outright 26% Mortgaged 29% Rented 45%
Population	Median Asking Rent per week [*]
14,746	\$750
Population Growth $$	Rental Yield
4.15%	2.84%
$Median Age^{}$	${\bf Median\ Household\ Size}^{}$
34 years	2.1 people

Sold Properties[~]

Discover a snapshot of the most recent results for this suburb, to view the full 12 months of sales history, please go to jelliscraig.com.au/suburbinsights

Address		Bedrooms	Туре	Price	Sold
	133 Pearson St Brunswick West	4	House	\$1,200,000	27 Feb 2025
	1/4a Duggan St Brunswick West	3	Townhouse	\$770,000	22 Feb 2025
	404 Albert St Brunswick West	2	House	\$830,000	22 Feb 2025
	14/13 Hopetoun Av Brunswick West	2	Apartment	\$390,000	21 Feb 2025
	3/2 Cooper St Brunswick West	2	Townhouse	\$662,500	20 Feb 2025
	204/3 Duggan St Brunswick West	2	Apartment	\$430,000	17 Feb 2025
	16/556 Moreland Rd BRUNSWICK WEST	1	Apartment	\$240,000	16 Feb 2025
	4/86 Pearson St Brunswick West	2	Unit	\$697,500	15 Feb 2025
	9/87 Heller St Brunswick West	1	Apartment	\$318,000	15 Feb 2025
	2/24 Daly St Brunswick West	1	Apartment	\$305,000	12 Feb 2025
	316/8 Olive York Way Brunswick West	1	Apartment	\$320,000	11 Feb 2025
	199 Melville Rd Brunswick West	3	House	\$1,300,000	11 Feb 2025

Sold Properties^{*}

Address		Bedrooms	Туре	Price	Sold
	6 Flannery Ct Brunswick West	4	House	\$1,280,000	08 Feb 2025
	26 Cook St Brunswick West	2	House	\$826,000	08 Feb 2025
	CG15/8 Olive York Way Brunswick West	1	Unit	\$300,000	08 Feb 2025
	17 Curtin Av Brunswick West	2	House	\$870,000	08 Feb 2025
	481 Victoria St Brunswick West	2	House	\$985,000	05 Feb 2025
	2/494 Victoria St Brunswick West	3	Townhouse	\$1,110,000	01 Feb 2025
	12/446 Albion St Brunswick West	1	Apartment	\$278,000	01 Feb 2025
	1/2 Wyall St Brunswick West	2	Unit	\$557,000	28 Jan 2025
	103/8 Olive York Way Brunswick West	1	Apartment	\$316,000	23 Jan 2025
	6/29 Murray St Brunswick West	2	Strata Unit/Flat	\$549,900	21 Jan 2025
	32 Smith St Brunswick West	4	House	\$600,000	16 Jan 2025
	406/2 Olive York Way Brunswick West	2	Subdivided Unit/Villa/Townhouse	\$400,500	16 Jan 2025

Sold Properties^{*}

Address		Bedrooms	Туре	Price	Sold
	G12/446 Moreland Rd Brunswick West	1	Apartment	\$315,000	15 Jan 2025
	302/8 Olive York Way Brunswick West	2	Apartment	\$426,000	14 Jan 2025
	2 / 14 Jolley St BRUNSWICK WEST	1	Unit	\$320,000	03 Jan 2025
	8 Hodgins Ct Brunswick West	5	House	\$1,550,000	30 Dec 2024
	4/9 Cumming St Brunswick West	3	Townhouse	\$825,000	24 Dec 2024
	3/86 Heller St Brunswick West	2	Unit	\$562,300	21 Dec 2024
	131 Whitby St Brunswick West	3	House	\$1,260,000	21 Dec 2024
	15 Yarrabin St Brunswick West	4	House	\$870,000	21 Dec 2024
	5/14 Irvine Cr Brunswick West	3	Townhouse	\$985,000	21 Dec 2024
Vee	311/12 Olive York Way Brunswick West	1	Apartment	\$315,000	20 Dec 2024
	16 Waxman Pde BRUNSWICK WEST	2	House	\$830,000	19 Dec 2024
	2/22 Melville Rd Brunswick West	2	Townhouse	\$832,500	19 Dec 2024



Brunswick Office 179 Sydney Rd, Brunswick 03 9387 5888

jelliscraig.com.au

Data is current as of PDF generation date 01/03/2025

* Updated Quarterly for the past 12 months

^ Updated daily for the past quarter

~ Updated daily: 33 recent results.

This publication contains data, analytics, statistics and other information supplied by PROPERTYDATAONLINE PTY LTD (PropertyData). The data provided in this publication is of a general nature and should not be construed as specific advice or relied upon in lieu of appropriate professional advice.

PropertyData relies upon data supplied by third parties and while the data is checked and reviewed, PropertyData does not warrant the accuracy or completeness of the information to the full extent permitted by the law and excludes all loss or damage howsoever arising (including through negligence) in connection with the data supplied by PropertyData. The State of Victoria owns the copyright in the Property Sales Data and reproduction of that data in any way without the consent of the State of Victoria will constitute a breach of the Copyright Act 1968 (cth). The State of Victoria does not warrant the accuracy or completeness of the Property Sales Data and any person using or relying upon such information does so on the basis that the State of Victoria accepts no responsibility or liability whatsoever for any errors, faults, defects or omissions in the information supplied.