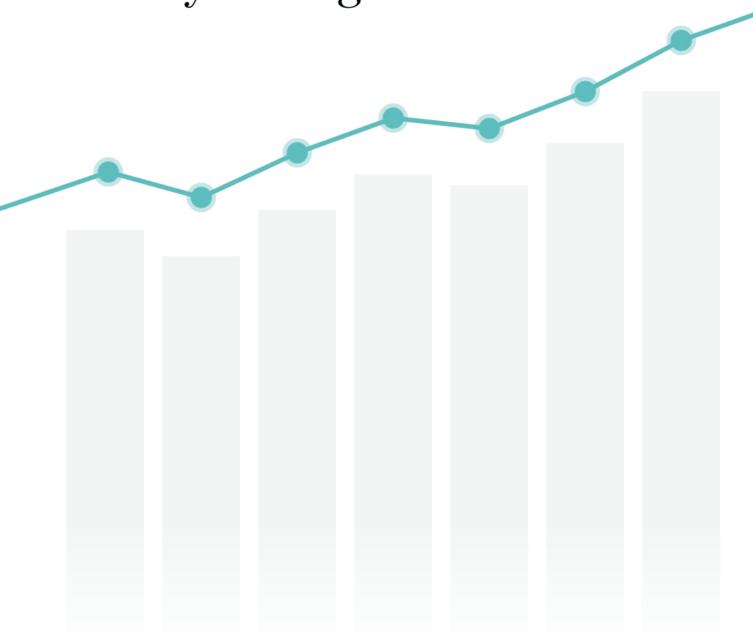


BURWOOD EAST

Suburb Report

Know your neighbourhood.



Property Prices

Median House Price

Median Unit Price

Median

Quarterly Price Change

Median

Quarterly Price Change

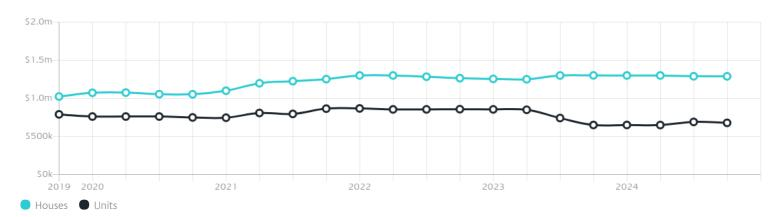
\$1.29m

-0.07% \downarrow

\$679k

-1.80% \

Quarterly Price Change





1

Surrounding Suburbs

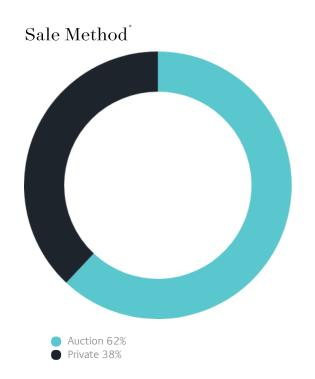
Median House Sale Price

Glen Waverley \$1,702,000
Mount Waverley \$1,652,000
Blackburn \$1,517,000
Wheelers Hill \$1,401,000
Burwood \$1,390,000
Burwood East \$1,289,000
Blackburn North \$1,268,000
Nunawading \$1,190,000
Forest Hill \$1,190,000
Mulgrave \$1,060,000

Median Unit Sale Price

Wheelers Hill \$1,150,000
Mount Waverley \$1,140,333
Glen Waverley \$1,050,000
Blackburn North \$953,200
Mulgrave \$890,500
Burwood \$830,000
Nunawading \$797,500
Forest Hill \$775,000
Burwood East \$678,500
Blackburn \$670,000

Sales Snapshot



Auction Clearance Rate

76.19%

Median Days on Market

30 days

Average Hold Period^{*}

10.2 years

Insights

Dwelling Type

Houses 74%Units 26%

Ownership

Owned Outright 47% Mort

Owned Outright 47% Mortgaged 31% Rented 22%

Population [^]

10,675

Median Asking Rent per week^{*}

\$630

Population Growth

3.91%

Rental Yield*

2.49%

Median Age[^]

41 years

Median Household Size

2.6 people

Sold Properties

Discover a snapshot of the most recent results for this suburb, to view the full 12 months of sales history, please go to jelliscraig.com.au/suburbinsights

Address		Bedrooms	Туре	Price	Sold
	109/15 Foundation Blvd Burwood East	2	Apartment	\$530,000	21 Jan 2025
	6/2 Middleborough Rd Burwood East	1	Apartment	\$295,000	20 Jan 2025
	410/9 Foundation Blvd Burwood East	2	Apartment	\$640,000	15 Jan 2025
4	108/15 Foundation Blvd Burwood East	2	Apartment	\$538,000	14 Jan 2025
	64 Davis St Burwood East	3	House	\$1,358,000	14 Dec 2024
	249 Burwood Hwy Burwood East	3	House	\$1,200,000	13 Dec 2024
	55 Pickford St Burwood East	3	House	\$1,308,888	05 Dec 2024
AR 312 1.79	52 Dorothy St Burwood East	3	House	\$1,225,000	04 Dec 2024
	14 Cam St Burwood East	4	House	\$1,250,000	03 Dec 2024
	1 Streeton Ct Burwood East	3	House	\$1,100,000	30 Nov 2024
	2 Keats St BURWOOD EAST	4	House	\$1,335,000	30 Nov 2024
	3 Medhurst St Burwood East	3	House	\$1,240,000	23 Nov 2024

Sold Properties^a

Address		Bedrooms	Туре	Price	Sold
	7 Witchwood Cr BURWOOD EAST	4	House	\$1,373,000	23 Nov 2024
	204/13 Foundation Blvd Burwood East	2	Apartment	\$620,000	20 Nov 2024
	306/13 Foundation Blvd Burwood East	1	Apartment	\$438,888	19 Nov 2024
	172 Holland Rd Burwood East	5	House	\$1,265,000	16 Nov 2024
	203/11 Foundation Blvd Burwood East	2	Subdivided Flat - Single OYO Flat	\$538,000	14 Nov 2024
	7 Range Rd Burwood East	4	House	\$1,230,000	09 Nov 2024
	1 Alice St Burwood East	3	House	\$881,000	09 Nov 2024
	56 Newhaven Rd Burwood East	4	House	\$1,460,000	09 Nov 2024
	3 Nareen Ct Burwood East	5	House	\$1,250,000	09 Nov 2024
	501/9 Foundation Blvd Burwood East	1	Apartment	\$415,000	08 Nov 2024
	10 Highview Gr Burwood East	3	House	\$1,400,000	02 Nov 2024
	8 Saffron Ct Burwood East	3	House	\$1,145,000	26 Oct 2024

Sold Properties^a

Address		Bedrooms	Туре	Price	Sold
	222 Mahoneys Rd Burwood East	3	Subdivided Unit/Villa/Townhouse - Single OYO Dwelling	\$960,000	26 Oct 2024
	17 Sandowen Av Burwood East	3	House	\$1,125,000	26 Oct 2024
	12 Kalista Ct Burwood East	3	House	\$1,341,500	26 Oct 2024
	415/28 Foundation Blvd Burwood East	2	Apartment	\$542,000	25 Oct 2024
	24 Taylor Av Burwood East	4	House	\$1,638,888	24 Oct 2024
	2 Davis St Burwood East	3	House	\$1,241,000	19 Oct 2024
	32 Middleborough Rd Burwood East	3	House	\$1,105,000	16 Oct 2024
	23 Taylor Av Burwood East	4	House	\$1,510,000	12 Oct 2024
	22 Hale Ct Burwood East	4	House	\$1,435,000	09 Oct 2024
	2A Crow St Burwood East	3	House	\$820,000	08 Oct 2024
	2/80 Burwood Hwy Burwood East	2	Townhouse	\$675,000	07 Oct 2024
	57 Benwerrin Dr Burwood East	5	House	\$2,880,000	06 Oct 2024



Please contact your local Jellis Craig office

jelliscraig.com.au

Data is current as of PDF generation date 01/02/2025

- * Updated Quarterly for the past 12 months
- ^ Updated daily for the past quarter
- ~ Updated daily: 33 recent results.

This publication contains data, analytics, statistics and other information supplied by PROPERTYDATAONLINE PTY LTD (PropertyData). The data provided in this publication is of a general nature and should not be construed as specific advice or relied upon in lieu of appropriate professional advice.

PropertyData relies upon data supplied by third parties and while the data is checked and reviewed, PropertyData does not warrant the accuracy or completeness of the information to the full extent permitted by the law and excludes all loss or damage howsoever arising (including through negligence) in connection with the data supplied by PropertyData. The State of Victoria owns the copyright in the Property Sales Data and reproduction of that data in any way without the consent of the State of Victoria will constitute a breach of the Copyright Act 1968 (cth). The State of Victoria does not warrant the accuracy or completeness of the Property Sales Data and any person using or relying upon such information does so on the basis that the State of Victoria accepts no responsibility or liability whatsoever for any errors, faults, defects or omissions in the information supplied.