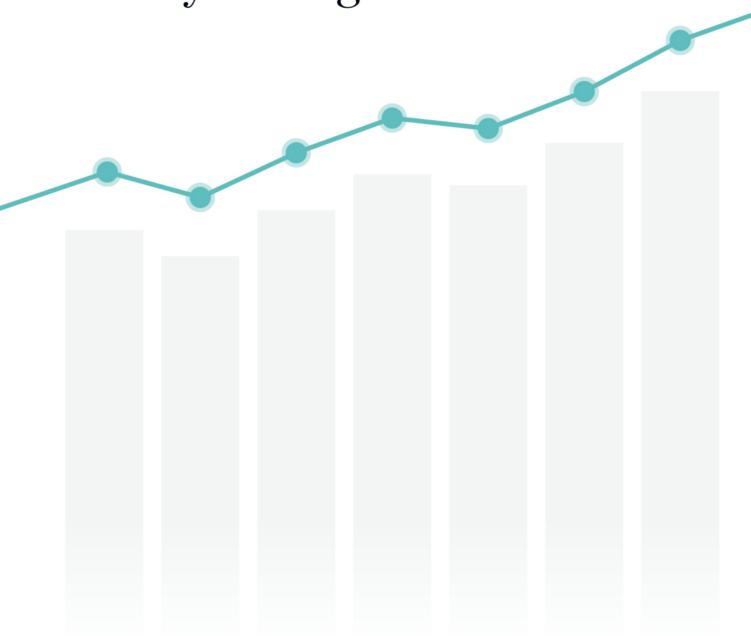
# Jellis Craig

BURWOOD

# Suburb Report

Know your neighbourhood.



## Property Prices

Median House Price

Median Unit Price

Median

Quarterly Price Change

Median

Quarterly Price Change

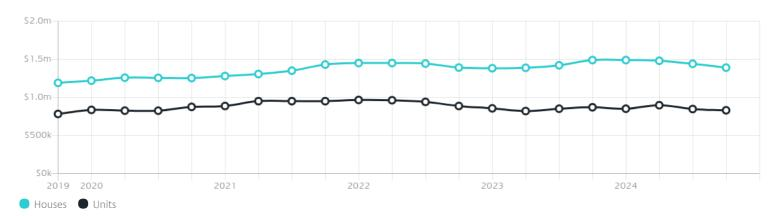
\$1.39m


-3.47%**↓** 

\$830k

-2.00% <del>\</del>

## Quarterly Price Change





## Surrounding Suburbs

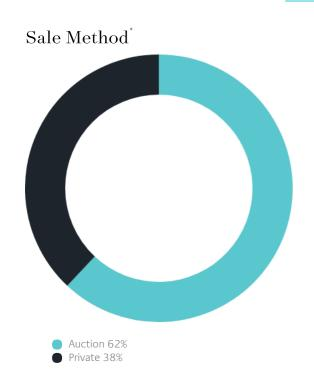
### Median House Sale Price

Canterbury \$3,111,500
Mont Albert \$2,332,000
Surrey Hills \$2,281,500
Box Hill \$1,660,000
Blackburn \$1,517,000
Box Hill South \$1,441,500
Burwood \$1,390,000
Blackburn South \$1,343,500
Burwood East \$1,289,000
Blackburn North \$1,268,000

### Median Unit Sale Price

Blackburn North \$953,200
Canterbury \$938,000
Box Hill South \$895,000
Surrey Hills \$874,000
Blackburn South \$870,000
Burwood \$830,000
Mont Albert \$750,000
Burwood East \$678,500
Blackburn \$670,000
Box Hill \$557,900

## Sales Snapshot



Auction Clearance Rate

78.38%

Median Days on Market

30 days

Average Hold Period<sup>\*</sup>

6.9 years

## Insights

Dwelling Type

Houses 58%
Units 42%

Ownership

Owned Outright 35% Mortgaged 31% Rented 34%

Population <sup>^</sup>

15,147

Median Asking Rent per week\*

\$650

Population Growth

0.85%

Rental Yield\*

2.37%

Median Age<sup>^</sup>

34 years

Median Household Size

2.5 people

# Sold Properties

Discover a snapshot of the most recent results for this suburb, to view the full 12 months of sales history, please go to jelliscraig.com.au/suburbinsights

Address		Bedrooms	Туре	Price	Sold
	78 Parer St Burwood	3	House	\$1,070,000	07 Jan 2025
	3/63 Morton Rd Burwood	3	Townhouse	\$985,000	07 Jan 2025
	9/16 Somers St Burwood	2	Unit	\$665,000	19 Dec 2024
	3/415 Highbury Rd BURWOOD	2	Apartment	\$427,000	18 Dec 2024
	9 Iris St Burwood	3	House	\$1,580,000	17 Dec 2024
	50 Finch St Burwood	3	House	\$1,155,000	16 Dec 2024
	208A/399 Burwood Hwy Burwood	2	Unit	\$470,000	16 Dec 2024
	2b Patterson Av Burwood	3	House	\$1,150,000	13 Dec 2024
	2/155 Highbury Rd Burwood	4	Flat/Unit/Apartment	\$870,000	12 Dec 2024
	106/2 Yarra Bing Cr Burwood	1	Apartment	\$335,000	09 Dec 2024
	3/14 Greenwood St Burwood	4	Townhouse	\$1,485,000	05 Dec 2024
	1/39 Gillard St Burwood	4	Townhouse	\$1,312,000	30 Nov 2024

#### BURWOOD SUBURB REPORT

# Sold Properties

Address		Bedrooms	Туре	Price	Sold
	2/13 Greenwood St Burwood	4	Townhouse	\$995,000	30 Nov 2024
	42 Montpellier Rd Burwood	4	House	\$1,645,000	30 Nov 2024
	3/16 Johnston St Burwood	4	Townhouse	\$1,230,000	30 Nov 2024
	10 Inverness Av Burwood	3	House	\$1,085,000	29 Nov 2024
	22 Harrison Av Burwood	4	House	\$1,365,000	29 Nov 2024
	7 Spence St Burwood	4	House	\$1,365,000	28 Nov 2024
	4/10-12 Eley Rd Burwood	3	Unit	\$1,052,000	23 Nov 2024
	2/7 Church St Burwood	3	Townhouse	\$1,100,000	23 Nov 2024
	4/14 Mccubbin St Burwood	3	Townhouse	\$978,000	23 Nov 2024
	3 Sunhill Av Burwood	4	Townhouse	\$1,520,000	23 Nov 2024
	1/62 Roslyn St BURWOOD	4	Townhouse	\$1,560,000	23 Nov 2024
	7 Iris St Burwood	4	House	\$1,548,000	23 Nov 2024

#### BURWOOD SUBURB REPORT

# Sold Properties<sup>2</sup>

Address		Bedrooms	Туре	Price	Sold
HT HU	64 Eley Rd Burwood	3	House	\$1,236,000	23 Nov 2024
	171 Highbury Rd Burwood	3	House	\$1,118,000	23 Nov 2024
	110/47 Mcintyre St Burwood	2	Strata Unit/Flat	\$724,500	19 Nov 2024
	61 Harrison Av Burwood	4	House	\$1,502,000	16 Nov 2024
	11 Rees St Burwood	4	House	\$1,390,000	16 Nov 2024
	104/326-328 Burwood Hwy Burwood	3	Apartment	\$590,000	13 Nov 2024
	1c Hughes St Burwood	4	Townhouse	\$1,308,000	13 Nov 2024
	6/38 Livingstone Cl Burwood	2	Flat/Unit/Apartment	\$720,000	11 Nov 2024
T 1557.5777	213/1 Delany Av Burwood	1	Apartment	\$123,000	10 Nov 2024
	304B/57 Middleborough Rd Burwood	3	Apartment	\$625,500	09 Nov 2024
	21 Barnes Av Burwood	5	House	\$1,740,000	09 Nov 2024
	126 Highbury Rd Burwood	3	House	\$1,100,000	09 Nov 2024



Glen Iris Office 45 High St, Glen Iris 03 9810 5000

jelliscraig.com.au

Data is current as of PDF generation date 01/02/2025

- \* Updated Quarterly for the past 12 months
- ^ Updated daily for the past quarter
- ~ Updated daily: 33 recent results.

This publication contains data, analytics, statistics and other information supplied by PROPERTYDATAONLINE PTY LTD (PropertyData). The data provided in this publication is of a general nature and should not be construed as specific advice or relied upon in lieu of appropriate professional advice.

PropertyData relies upon data supplied by third parties and while the data is checked and reviewed, PropertyData does not warrant the accuracy or completeness of the information to the full extent permitted by the law and excludes all loss or damage howsoever arising (including through negligence) in connection with the data supplied by PropertyData. The State of Victoria owns the copyright in the Property Sales Data and reproduction of that data in any way without the consent of the State of Victoria will constitute a breach of the Copyright Act 1968 (cth). The State of Victoria does not warrant the accuracy or completeness of the Property Sales Data and any person using or relying upon such information does so on the basis that the State of Victoria accepts no responsibility or liability whatsoever for any errors, faults, defects or omissions in the information supplied.