

CARLTON NORTH

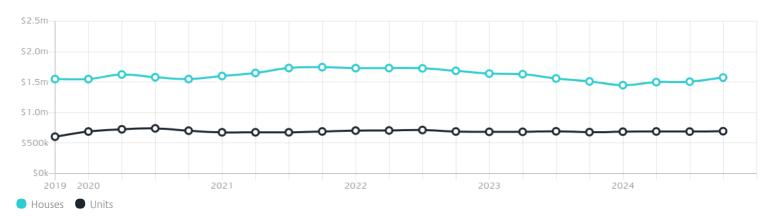
Suburb Report


Know your neighbourhood.

Property Prices

Median House Price		$\mathbf{Median} \ \mathbf{Unit} \ \mathbf{Price}^{^{*}}$	
Median	Quarterly Price Change	Median	Quarterly Price Change
\$1.58m	4. 47%↑	\$695k	0.87%

Quarterly Price Change^{*}





Surrounding Suburbs

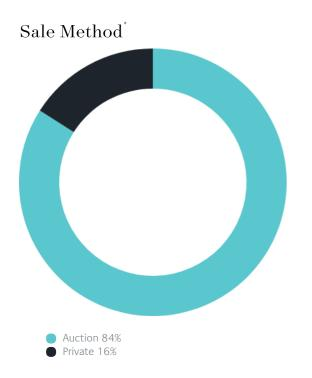
 $Median\ House\ Sale\ Price^{`}$

Princes Hill \$1,830,000
Fitzroy \$1,775,000
Parkville \$1,760,000
Northcote \$1,631,500
Fitzroy North \$1,582,500
Carlton North \$1,575,000
Clifton Hill \$1,527,500
Carlton \$1,390,000
Brunswick East \$1,350,000
Collingwood \$1,145,000

${\rm Median}\ {\rm Unit}\ {\rm Sale}\ {\rm Price}^{^*}$

Clifton Hill \$877,500
Fitzroy \$756,000
Fitzroy North \$720,000
Carlton North \$689,000
Northcote \$661,000
Collingwood \$625,000
Brunswick East \$570,000
Parkville \$560,000
Carlton \$478,000

Sales Snapshot



Auction Clearance Rate * 61.9%

Median Days on Market

24 days

 $Average \ Hold \ Period^*$

9.9 years

Insights

Dwelling Type [^] Houses 6% Units 94%	Ownership Owned Outright 32% • Mortgaged 22% • Rented 45%				
Population	Median Asking Rent per week [*]				
6,177	\$793				
Population $\operatorname{Growth}^{}$	Rental Yield [*]				
-1.95%	2.59%				
Median Age [^]	Median Household Size				
33 years	2.3 people				

Sold Properties[~]

Discover a snapshot of the most recent results for this suburb, to view the full 12 months of sales history, please go to jelliscraig.com.au/suburbinsights

Address		Bedrooms	Туре	Price	Sold
	740 Lygon St CARLTON NORTH	2	House	\$1,010,000	29 Mar 2025
	591 Rathdowne St Carlton North	3	House	\$1,915,000	14 Mar 2025
	245a Richardson St CARLTON NORTH	3	House	\$2,050,000	04 Mar 2025
	80 Amess St Carlton North	3	House	\$2,200,000	01 Mar 2025
	24/999 Rathdowne St CARLTON NORTH	2	Unit	\$861,000	01 Mar 2025
	1044 Drummond St CARLTON NORTH	3	Townhouse	\$1,270,000	01 Mar 2025
	690 Canning St Carlton North	4	House	\$1,939,000	26 Feb 2025
	78 Newry St Carlton North	2	House	\$1,236,000	22 Feb 2025
	54 Davis St Carlton North	2	House	\$1,185,000	15 Feb 2025
	278 Station St Carlton North	4	House	\$2,240,000	15 Feb 2025
	89 Fenwick St Carlton North	3	House	\$1,375,000	08 Feb 2025
	85 Newry St Carlton North	3	House	\$625,000	06 Feb 2025

Sold Properties^{*}

Address		Bedrooms	Туре	Price	Sold
	32/1066 Lygon St Carlton North	1	Subdivided Unit/Villa/Townhouse	\$640,000	31 Jan 2025
	25/174 Lee St Carlton North	1	Apartment	\$451,500	30 Jan 2025
	280 Canning St Carlton North	4	House	\$2,589,000	25 Jan 2025
	244 Amess St Carlton North	3	House	\$1,480,000	17 Jan 2025
	628 Rathdowne St Carlton North	2	House	\$1,525,000	11 Jan 2025
	133 Fenwick St Carlton North	2	House	\$1,375,000	09 Jan 2025
	960 Drummond St Carlton North	3	House	\$2,235,000	23 Dec 2024
	127 Amess St Carlton North	3	House	\$2,265,000	17 Dec 2024
	95 Macpherson St Carlton North	2	House	\$1,300,000	16 Dec 2024
	9/491 Nicholson St Carlton North	3	Unit	\$1,175,000	13 Dec 2024
	6/623 Drummond St Carlton North	2	Unit	\$740,000	07 Dec 2024
	73 Macpherson St Carlton North	3	House	\$1,200,000	03 Dec 2024

Sold Properties[~]

Address		Bedrooms	Туре	Price	Sold
	734 Drummond St Carlton North	3	House	\$2,461,000	30 Nov 2024
	624 Canning St CARLTON NORTH	3	House	\$1,940,000	23 Nov 2024
	17 Amess St Carlton North	3	House	\$1,610,000	23 Nov 2024
	17 Davis st Carlton North	2	House	\$1,155,000	23 Nov 2024
	337 Canning St Carlton North	4	House	\$6,350,000	16 Nov 2024
	329 Nicholson St Carlton North	2	House	\$1,055,000	13 Nov 2024
	352 Rathdowne St Carlton North	3	House	\$1,700,000	12 Nov 2024
	1/718 Lygon St Carlton North	2	Apartment	\$665,000	09 Nov 2024
	1/700 Lygon St Carlton North	2	Apartment	\$665,000	09 Nov 2024
	246 Richardson St Carlton North	2	House	\$1,740,000	06 Nov 2024
	2/844 Lygon St Carlton North	1	Apartment	\$509,000	04 Nov 2024
	10/869 Drummond St Carlton North	2	Unit	\$622,000	04 Nov 2024



Please contact your local Jellis Craig office

jelliscraig.com.au

Data is current as of PDF generation date 01/04/2025

* Updated Quarterly for the past 12 months

^ Updated daily for the past quarter

~ Updated daily: 33 recent results.

This publication contains data, analytics, statistics and other information supplied by PROPERTYDATAONLINE PTY LTD (PropertyData). The data provided in this publication is of a general nature and should not be construed as specific advice or relied upon in lieu of appropriate professional advice.

PropertyData relies upon data supplied by third parties and while the data is checked and reviewed, PropertyData does not warrant the accuracy or completeness of the information to the full extent permitted by the law and excludes all loss or damage howsoever arising (including through negligence) in connection with the data supplied by PropertyData. The State of Victoria owns the copyright in the Property Sales Data and reproduction of that data in any way without the consent of the State of Victoria will constitute a breach of the Copyright Act 1968 (cth). The State of Victoria does not warrant the accuracy or completeness of the Property Sales Data and any person using or relying upon such information does so on the basis that the State of Victoria accepts no responsibility or liability whatsoever for any errors, faults, defects or omissions in the information supplied.