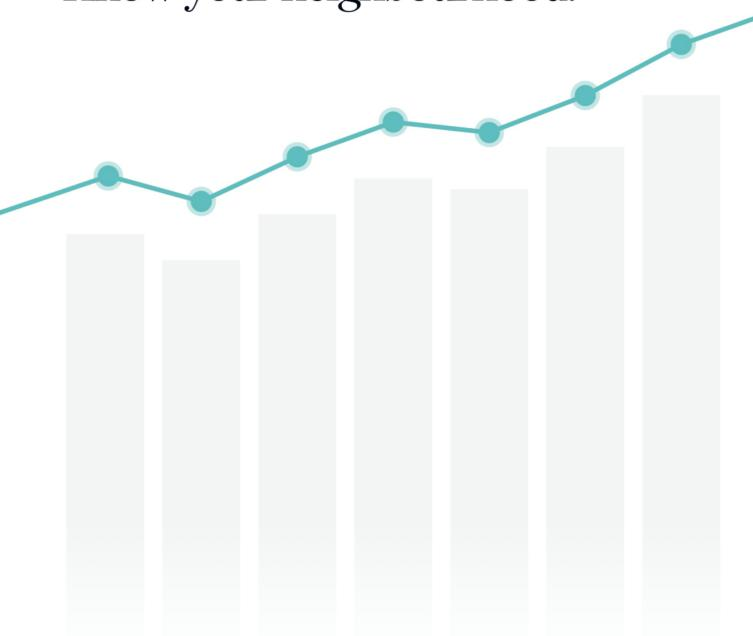
Jellis Craig

CAULFIELD SOUTH

Suburb Report

Know your neighbourhood.



Property Prices

Median House Price

Median Unit Price

Median

Quarterly Price Change

Median

Quarterly Price Change

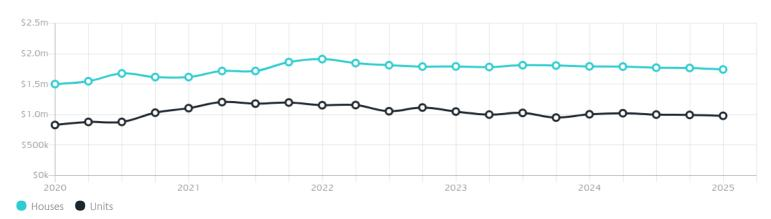
\$1.74m

-1.41% \

\$980k

-1.50%

Quarterly Price Change





1

Surrounding Suburbs

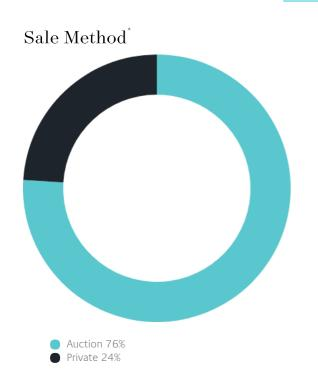
Median House Sale Price

Elwood \$2,345,000
Armadale \$2,180,000
Caulfield \$2,100,000
Malvern East \$2,004,000
Gardenvale \$1,982,500
Elsternwick \$1,875,000
Caulfield South \$1,740,000
Carnegie \$1,720,000
Caulfield East \$1,686,000
Ripponlea \$1,650,000

Median Unit Sale Price

Caulfield South \$980,000
Caulfield \$798,000
Elsternwick \$685,000
Elwood \$670,000
Caulfield East \$660,000
Armadale \$655,000
Carnegie \$646,000
Malvern East \$609,000
Ripponlea \$570,000
Gardenvale \$540,000

Sales Snapshot



Auction Clearance Rate

92.31%

Median Days on Market

26 days

Average Hold Period*

7.7 years

Insights

Dwelling Type

Houses 55%
Units 45%

Ownership

Owned Outright 40% Mortgaged 38% Rented 22%

Population [^]

12,328

Median Asking Rent per week*

\$830

Population Growth

4.00%

Rental Yield*

2.4%

Median Age[^]

41 years

Median Household Size

2.6 people

Sold Properties^a

Discover a snapshot of the most recent results for this suburb, to view the full 12 months of sales history, please go to jelliscraig.com.au/suburbinsights

Address		Bedrooms	Туре	Price	Sold
	448 Hawthorn Rd Caulfield South	3	House	\$2,050,000	20 Jun 2025
	2/20 Takapuna St Caulfield South	5	Townhouse	\$2,067,000	14 Jun 2025
	2 Jenkins St Caulfield South	2	House	\$1,125,000	01 Jun 2025
	245 Bambra Rd CAULFIELD SOUTH	3	House	\$1,285,000	01 Jun 2025
	1/32 Goe St Caulfield South	3	Townhouse	\$1,451,000	01 Jun 2025
	482 Hawthorn Rd CAULFIELD SOUTH	3	House	\$1,125,000	25 May 2025
	3 Fuller St Caulfield South	5	House	\$2,760,000	21 May 2025
	1/468 Kooyong Rd Caulfield South	1	Apartment	\$385,000	16 May 2025
	5/28 Eumeralla Rd Caulfield South	1	Apartment	\$282,000	15 May 2025
	101/1046 Glen Huntly Rd Caulfield South	3	Apartment	\$935,000	14 May 2025
	101/892 Glen Huntly Rd Caulfield South	3	Strata Unit/Flat	\$570,000	14 May 2025
	21 Jupiter St Caulfield South	4	Townhouse	\$2,017,000	10 May 2025

Sold Properties²

Address		Bedrooms	Туре	Price	Sold
	5/1012 Glen Huntly Rd CAULFIELD SOUTH	2	Apartment	\$610,500	09 May 2025
	5/15 Bundeera Rd Caulfield South	2	Flat/Unit/Apartment	\$885,000	09 May 2025
	25 Sussex Rd Caulfield South	3	House	\$1,391,000	07 May 2025
	36 Frederick St Caulfield South	4	House	\$1,572,000	04 May 2025
	2/171 Sycamore St Caulfield South	2	Townhouse	\$1,230,000	03 May 2025
	13b Emma St Caulfield South	4	Townhouse	\$1,996,000	30 Apr 2025
THE STATE OF THE S	346 Bambra Rd Caulfield South	4	House	\$1,890,000	29 Apr 2025
	302/365 Hawthorn Rd Caulfield South	1	Strata Unit/Flat	\$325,000	16 Apr 2025
	102/348 Hawthorn Rd Caulfield South	1	Strata Unit/Flat	\$779,000	16 Apr 2025
	4/446 Kooyong Rd Caulfield South	3	House	\$1,390,000	11 Apr 2025
94 El 10	4 York St Caulfield South	4	House	\$2,751,000	06 Apr 2025
	23 Cedar St Caulfield South	3	House	\$1,420,000	06 Apr 2025

Sold Properties

Address		Bedrooms	Туре	Price	Sold
	4 Bracken Rd Caulfield South	5	House	\$2,070,000	05 Apr 2025
	29 Moore St Caulfield South	4	House	\$2,400,000	03 Apr 2025
	23 Flowers St Caulfield South	2	House	\$1,535,000	01 Apr 2025
	10 Olive St Caulfield South	3	House	\$1,178,500	29 Mar 2025
	285 North Rd Caulfield South	5	House	\$1,800,000	29 Mar 2025
	144 Sycamore St Caulfield South	4	Townhouse	\$2,925,000	28 Mar 2025
	5/11 Roselea St Caulfield South	3	Flat/Unit/Apartment	\$1,270,000	28 Mar 2025
	1/1 Jupiter St Caulfield South	3	Apartment	\$1,160,000	23 Mar 2025
	18 Olive St Caulfield South	3	House	\$1,210,000	23 Mar 2025
	106/2 Cedar St Caulfield South	2	Strata Unit/Flat	\$435,000	19 Mar 2025
THE RESIDENCE OF THE PARTY OF T	11A Jupiter St Caulfield South	4	House	\$1,825,000	19 Mar 2025
	344a Bambra Rd Caulfield South	4	House	\$3,275,000	19 Mar 2025



Armadale Office 1215 High Street, Armadale 03 9864 5000

jelliscraig.com.au

Data is current as of PDF generation date 01/07/2025

- * Updated Quarterly for the past 12 months
- ^ Updated daily for the past quarter
- ~ Updated daily: 33 recent results.

This publication contains data, analytics, statistics and other information supplied by PROPERTYDATAONLINE PTY LTD (PropertyData). The data provided in this publication is of a general nature and should not be construed as specific advice or relied upon in lieu of appropriate professional advice.

PropertyData relies upon data supplied by third parties and while the data is checked and reviewed, PropertyData does not warrant the accuracy or completeness of the information to the full extent permitted by the law and excludes all loss or damage howsoever arising (including through negligence) in connection with the data supplied by PropertyData. The State of Victoria owns the copyright in the Property Sales Data and reproduction of that data in any way without the consent of the State of Victoria will constitute a breach of the Copyright Act 1968 (cth). The State of Victoria does not warrant the accuracy or completeness of the Property Sales Data and any person using or relying upon such information does so on the basis that the State of Victoria accepts no responsibility or liability whatsoever for any errors, faults, defects or omissions in the information supplied.