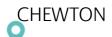
Jellis Craig



Suburb Report

Know your neighbourhood.



Property Prices

Median House Price

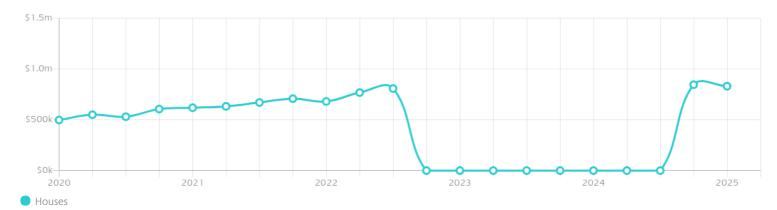
Median

Quarterly Price Change

\$830k

-1.77% 🗸

Quarterly Price Change





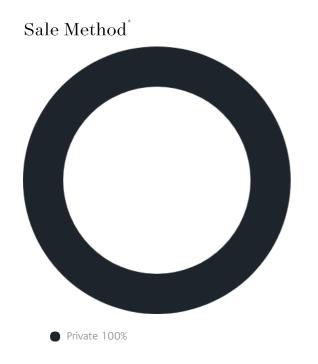
1

Surrounding Suburbs

Median House Sale Price



Sales Snapshot



Median Days on Market 84 days

 $Average\ Hold\ Period^*$

4.2 years

Insights

Dwelling Type[^]

■ Houses 98% ■ Units 2%

Population

763

Population $Growth^{\hat{}}$

-41.89%

Median Age[^]

51 years

Ownership



Owned Outright 55% Mortgaged 3

Median Asking Rent per week

\$500

Rental Yield*

3.4%

Median Household Size

2.1 people

Sold Properties

Discover a snapshot of the most recent results for this suburb, to view the full 12 months of sales history, please go to jelliscraig.com.au/suburbinsights

| Address | | Bedrooms | Туре | Price | Sold |
|--------------------------------------------------------------------------------------------------------------------------------------------------------------------------------------------------------------------------------------------------------------------------------------------------------------------------------------------------------------------------------------------------------------------------------------------------------------------------------------------------------------------------------------------------------------------------------------------------------------------------------------------------------------------------------------------------------------------------------------------------------------------------------------------------------------------------------------------------------------------------------------------------------------------------------------------------------------------------------------------------------------------------------------------------------------------------------------------------------------------------------------------------------------------------------------------------------------------------------------------------------------------------------------------------------------------------------------------------------------------------------------------------------------------------------------------------------------------------------------------------------------------------------------------------------------------------------------------------------------------------------------------------------------------------------------------------------------------------------------------------------------------------------------------------------------------------------------------------------------------------------------------------------------------------------------------------------------------------------------------------------------------------------------------------------------------------------------------------------------------------------|---------------------------------|----------|-------|-------------|-------------|
| | 22 Fryers Rd Chewton | 2 | House | \$295,000 | 11 Apr 2025 |
| | 62 Steele St CHEWTON | 4 | House | \$975,000 | 19 Mar 2025 |
| THE STATE OF THE S | 204 Main Rd Chewton | 2 | House | \$520,000 | 11 Mar 2025 |
| | 9 Mitchell St Chewton | 4 | House | \$234,000 | 06 Mar 2025 |
| | 22 Steele St Chewton | 2 | House | \$600,000 | 28 Feb 2025 |
| | 74 Fryers Rd Chewton | 3 | House | \$1,050,000 | 03 Feb 2025 |
| FIRST AND ASSESSMENT OF THE PARTY OF THE PAR | 7 McCay Reservoir Rd Chewton | 4 | House | \$800,000 | 03 Feb 2025 |
| | 28 Fryers Rd Chewton | 3 | House | \$761,250 | 31 Dec 2024 |
| | 580 Pyrenees Hwy Chewton | 4 | House | \$1,200,000 | 13 Nov 2024 |
| | 540 Pyrenees Hwy Chewton | 3 | House | \$544,000 | 10 Oct 2024 |
| | 1 Archibold St Chewton | 2 | House | \$620,000 | 01 Oct 2024 |
| | 701 Pyrenees Hwy Chewton | 4 | House | \$1,150,000 | 16 Sep 2024 |

CHEWTON SUBURB REPORT

Sold Properties

| Address | | Bedrooms | Туре | Price | Sold |
|----------|----------------------------------|----------|-------|-------------|-------------|
| THE HEAT | 25 Hoopers Rd Chewton | 3 | House | \$910,000 | 13 Aug 2024 |
| | 66 Mccay Reservoir Rd Chewton | 3 | House | \$1,425,000 | 09 Aug 2024 |
| | 182 Main Rd Chewton | 2 | House | \$498,000 | 24 Jul 2024 |
| | 7 Mitchell St Chewton | 3 | House | \$1,000,000 | 23 Jul 2024 |
| | 28 Steele St Chewton | 3 | House | \$860,000 | 17 Jul 2024 |
| | 11 Adelaide St Chewton | 2 | House | \$350,000 | 12 Jul 2024 |
| | 1 Archbold St Chewton | 2 | House | \$620,000 | 12 Jun 2024 |



Castlemaine Office 164 Barker Street, Castlemaine 03 5472 1155

jelliscraig.com.au

Data is current as of PDF generation date 01/05/2025

- * Updated Quarterly for the past 12 months
- ^ Updated daily for the past quarter
- ~ Updated daily: 33 recent results.

This publication contains data, analytics, statistics and other information supplied by PROPERTYDATAONLINE PTY LTD (PropertyData). The data provided in this publication is of a general nature and should not be construed as specific advice or relied upon in lieu of appropriate professional advice.

PropertyData relies upon data supplied by third parties and while the data is checked and reviewed, PropertyData does not warrant the accuracy or completeness of the information to the full extent permitted by the law and excludes all loss or damage howsoever arising (including through negligence) in connection with the data supplied by PropertyData. The State of Victoria owns the copyright in the Property Sales Data and reproduction of that data in any way without the consent of the State of Victoria will constitute a breach of the Copyright Act 1968 (cth). The State of Victoria does not warrant the accuracy or completeness of the Property Sales Data and any person using or relying upon such information does so on the basis that the State of Victoria accepts no responsibility or liability whatsoever for any errors, faults, defects or omissions in the information supplied.