Suburb INSIGHTS



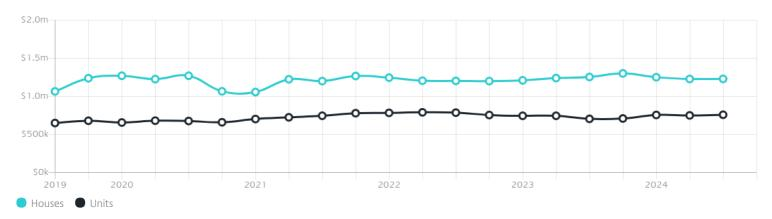
3168 CLAYTON


Data that shapes your suburb.

Property Prices

| Median House Price | | Median Unit Price [*] | Median Unit Price | | | |
|--------------------|------------------------|--------------------------------|------------------------|--|--|--|
| Median | Quarterly Price Change | Median | Quarterly Price Change | | | |
| \$1.23m | 0.08%↑ | \$759k | 1.13% ↑ | | | |

Quarterly Price Change^{*}





Surrounding Suburbs

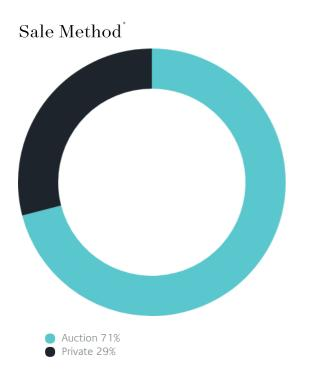
 $Median \ House \ Sale \ Price^{^*}$

| Hughesdale \$1,427,000 | |
|----------------------------|--|
| Oakleigh \$1,370,000 | |
| Notting Hill \$1,234,000 | |
| Oakleigh South \$1,233,000 | |
| Clayton \$1,229,000 | |
| Huntingdale \$1,200,000 | |
| Oakleigh East \$1,170,000 | |
| Clayton South \$1,000,000 | |
| Clarinda \$972,500 | |
| Springvale \$870,000 | |

${\rm Median}\ {\rm Unit}\ {\rm Sale}\ {\rm Price}^{^*}$

| Oakleigh East \$951,000 |
|--------------------------|
| Oakleigh South \$840,000 |
| Clarinda \$785,000 |
| Clayton South \$770,000 |
| Clayton \$758,500 |
| Hughesdale \$720,000 |
| Springvale \$627,500 |
| Oakleigh \$485,000 |
| Huntingdale \$440,000 |
| Notting Hill \$370,440 |

Sales Snapshot



Auction Clearance Rate * 68.85%

Median Days on Market[^] 37 days

Average Hold Period^{*}

6.1 years

Insights

| Dwelling Type [^] Houses 36% Units 64% | Ownership [^] Owned Outright 22% • Mortgaged 20% • Rented 58% |
|--|---|
| Population | Median Asking Rent per week [*] |
| 18,988 | \$620 |
| Population $\operatorname{Growth}^{}$ | Rental Yield [*] |
| -1.91% | 2.63% |
| $\mathbf{Median}\ \mathbf{Age}^{}$ | ${\bf Median\ Household\ Size}$ |
| 28 years | 2.5 people |

Sold Properties[~]

Discover a snapshot of the most recent results for this suburb, to view the full 12 months of sales history, please go to jelliscraig.com.au/suburbinsights

| Address | | Bedrooms | Туре | Price | Sold |
|---------|---------------------------------|----------|------------------|-------------|-------------|
| | 57 Jaguar Dr Clayton | 4 | House | \$1,350,000 | 30 Nov 2024 |
| | 3/30 Madeleine Rd Clayton | 2 | Unit | \$697,000 | 23 Nov 2024 |
| | 3/25 Donald St CLAYTON | 5 | Townhouse | \$970,000 | 23 Nov 2024 |
| | 22 Royalty St Clayton | 3 | House | \$873,000 | 16 Nov 2024 |
| | 918/864 Blackburn Rd Clayton | 2 | Apartment | \$523,000 | 15 Nov 2024 |
| LE | 808/2 Connam Av Clayton | 2 | Apartment | \$565,000 | 13 Nov 2024 |
| | 6/18 Stockdale Av Clayton | 2 | Apartment | \$385,000 | 11 Nov 2024 |
| | 2/6 Irwin St Clayton | 4 | Unit | \$785,000 | 09 Nov 2024 |
| | 5/5-7 Thomas St Clayton | 2 | Unit | \$626,000 | 09 Nov 2024 |
| | 49 Beddoe Av Clayton | 8 | House | \$1,908,500 | 09 Nov 2024 |
| | 36 Koonawarra St Clayton | 5 | House | \$1,390,500 | 08 Nov 2024 |
| | 1/24 Burton Av Clayton | 2 | Strata Unit/Flat | \$575,000 | 01 Nov 2024 |

ы.

Sold Properties^{*}

| Address | | Bedrooms | Туре | Price | Sold |
|---------|----------------------------------|----------|------------------|-------------|-------------|
| | 4/24 Wright St Clayton | 2 | Flat | \$415,000 | 28 Oct 2024 |
| | 40 Ormond Rd Clayton | 3 | House | \$1,165,000 | 27 Oct 2024 |
| Luctor | 2/364 Haughton Rd Clayton | 4 | Townhouse | \$1,080,000 | 26 Oct 2024 |
| | 4/21-23 Morton St Clayton | 2 | Unit | \$560,000 | 26 Oct 2024 |
| | 22 Myriong St Clayton | 4 | House | \$1,370,888 | 23 Oct 2024 |
| | 1/29-31 Harlington St Clayton | 3 | Townhouse | \$969,000 | 19 Oct 2024 |
| | 308/868 Blackburn Rd Clayton | 1 | Strata Unit/Flat | \$511,000 | 19 Oct 2024 |
| | 36 Renver Rd Clayton | 3 | House | \$1,426,000 | 19 Oct 2024 |
| | 1119/864 Blackburn Rd Clayton | 1 | Apartment | \$468,000 | 18 Oct 2024 |
| | 313/2 Connam Av Clayton | 2 | Apartment | \$562,500 | 18 Oct 2024 |
| | 2/8 Bettina St Clayton | 3 | Townhouse | \$775,000 | 17 Oct 2024 |
| | 12 Royalty St Clayton | 3 | House | \$1,350,000 | 15 Oct 2024 |

Sold Properties^{*}

| Address | | Bedrooms | Туре | Price | Sold |
|---------|-------------------------------|----------|------------------|-----------|-------------|
| | G14/2 Clarkson Ct Clayton | 1 | Apartment | \$320,000 | 14 Oct 2024 |
| | 204/4 Clarkson Ct Clayton | 2 | Strata Unit/Flat | \$400,000 | 14 Oct 2024 |
| | 1/56 Jaguar Dr Clayton | 3 | Townhouse | \$823,000 | 12 Oct 2024 |
| | 4/1 Iona St Clayton | 2 | Unit | \$512,000 | 11 Oct 2024 |
| | 6/177 Carinish Rd Clayton | 2 | Unit | \$635,000 | 11 Oct 2024 |
| | 2/11 Iona St Clayton | 3 | Townhouse | \$715,000 | 08 Oct 2024 |
| | 102/40 Bettina St Clayton | 2 | Apartment | \$380,300 | 07 Oct 2024 |
| | 3/11 Iona St Clayton | 3 | Townhouse | \$761,000 | 05 Oct 2024 |
| | 2/34 Eva St Clayton | 3 | Townhouse | \$850,000 | 05 Oct 2024 |
| | 104a Wellington Rd Clayton | 3 | Townhouse | \$898,000 | 05 Oct 2024 |
| | 2/24 Wright St Clayton | 3 | Strata Unit/Flat | \$385,000 | 05 Oct 2024 |
| | 2/1 Burton Av CLAYTON | 2 | Apartment | \$380,000 | 01 Oct 2024 |



Monash Office 280 Stephensons Road, Mount Waverley 03 8849 8088

jelliscraig.com.au

Data is current as of PDF generation date 01/12/2024

* Updated Quarterly for the past 12 months

^ Updated daily for the past quarter

~ Updated daily: 33 recent results.

This publication contains data, analytics, statistics and other information supplied by PROPERTYDATAONLINE PTY LTD (PropertyData). The data provided in this publication is of a general nature and should not be construed as specific advice or relied upon in lieu of appropriate professional advice.

PropertyData relies upon data supplied by third parties and while the data is checked and reviewed, PropertyData does not warrant the accuracy or completeness of the information to the full extent permitted by the law and excludes all loss or damage howsoever arising (including through negligence) in connection with the data supplied by PropertyData. The State of Victoria owns the copyright in the Property Sales Data and reproduction of that data in any way without the consent of the State of Victoria will constitute a breach of the Copyright Act 1968 (cth). The State of Victoria does not warrant the accuracy or completeness of the Property Sales Data and any person using or relying upon such information does so on the basis that the State of Victoria accepts no responsibility or liability whatsoever for any errors, faults, defects or omissions in the information supplied.