

CLAYTON

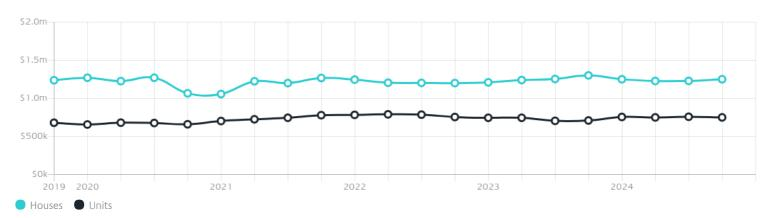
Suburb Report


# Know your neighbourhood.

## **Property Prices**

Median House Price		Median Unit Price	Median Unit Price		
Median	Quarterly Price Change	Median	Quarterly Price Change		
\$1.25m	1.74% 1	\$750k	-1.12%		

#### Quarterly Price Change<sup>\*</sup>





# Surrounding Suburbs

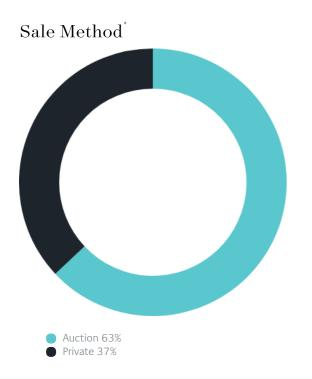
#### ${\rm Median\ House\ Sale\ Price}^{^{*}}$

Oakleigh \$1,330,000	
Huntingdale \$1,253,500	
Clayton \$1,250,500	
Notting Hill \$1,250,000	
Oakleigh South \$1,200,000	
Oakleigh East \$1,170,000	
Dingley Village \$1,140,000	
Clayton South \$1,000,500	
Clarinda \$981,000	
Springvale \$870,000	

#### $Median \ Unit \ Sale \ Price^{^*}$

Oakleigh East \$921,000
Oakleigh South \$809,500
Clayton South \$785,750
Clayton \$750,000
Dingley Village \$750,000
Clarinda \$742,500
Springvale \$641,000
Oakleigh \$522,500
Huntingdale \$457,500
Notting Hill \$400,250

### Sales Snapshot



Auction Clearance Rate  $^{*}$  81.08%

Median Days on Market  $^{^{\wedge}}$  29 days

 $Average \ Hold \ Period^*$ 

6.1 years

Insights

Dwelling Type <sup>^</sup> Houses 36% Units 64%	Ownership <sup>^</sup> Owned Outright 22% • Mortgaged 20% • Rented 58%
Population	Median Asking Rent per week
18,988	\$650
Population $\operatorname{Growth}^{}$	Rental Yield <sup>*</sup>
-1.91%	2.63%
$\mathbf{Median}\ \mathbf{Age}^{}$	Median Household Size
28 years	2.5 people

## Sold Properties<sup>~</sup>

### Discover a snapshot of the most recent results for this suburb, to view the full 12 months of sales history, please go to jelliscraig.com.au/suburbinsights

Address		Bedrooms	Туре	Price	Sold
	3/8-10 Browns Rd Clayton	2	Apartment	\$469,000	20 Dec 2024
	1/28 Francis St Clayton	2	Unit	\$805,000	14 Dec 2024
	104/124 Clayton Rd Clayton	1	Apartment	\$320,000	03 Dec 2024
	5/42 Evelyn St Clayton	3	Townhouse	\$700,500	01 Dec 2024
	1/18 Colonel St Clayton	4	Townhouse	\$925,000	01 Dec 2024
	57 Jaguar Dr Clayton	4	House	\$1,350,000	30 Nov 2024
	12 Leaf Ct Clayton	2	Townhouse	\$650,000	30 Nov 2024
	7/124 Wellington Rd Clayton	2	Apartment	\$420,000	27 Nov 2024
	214/1728 Dandenong Rd Clayton	1	Apartment	\$170,000	25 Nov 2024
	3/30 Madeleine Rd Clayton	2	Unit	\$697,000	23 Nov 2024
	3/25 Donald St CLAYTON	5	Townhouse	\$970,000	23 Nov 2024
	22 Royalty St Clayton	3	House	\$873,000	16 Nov 2024

## Sold Properties<sup>\*</sup>

Address		Bedrooms	Туре	Price	Sold
	1/65 Clayton Rd Clayton	3	Flat/Unit/Apartment	\$951,000	16 Nov 2024
	918/864 Blackburn Rd Clayton	2	Apartment	\$523,000	15 Nov 2024
	808/2 Connam Av Clayton	2	Apartment	\$565,000	13 Nov 2024
	2/11 Beddoe Av Clayton	3	Flat/Unit/Apartment	\$599,000	13 Nov 2024
	4 Adaleigh Ct Clayton	3	House	\$750,000	12 Nov 2024
	6/18 Stockdale Av Clayton	2	Apartment	\$385,000	11 Nov 2024
	2/6 Irwin St Clayton	4	Unit	\$785,000	09 Nov 2024
	5/5-7 Thomas St Clayton	2	Unit	\$626,000	09 Nov 2024
	49 Beddoe Av Clayton	8	House	\$1,908,500	09 Nov 2024
	36 Koonawarra St Clayton	5	House	\$1,390,500	08 Nov 2024
	6/70 Wellington Rd Clayton	2	Townhouse	\$505,000	02 Nov 2024
	1/24 Burton Av Clayton	2	Strata Unit/Flat	\$575,000	01 Nov 2024

## Sold Properties<sup>\*</sup>

Address		Bedrooms	Туре	Price	Sold
	2/28 Murdo Rd Clayton	4	Flat/Unit/Apartment	\$1,160,000	31 Oct 2024
<b>N</b> T	16/1 Greenfield Dr Clayton	2	Strata Unit/Flat	\$370,000	29 Oct 2024
	4/24 Wright St Clayton	2	Flat	\$415,000	28 Oct 2024
	40 Ormond Rd Clayton	3	House	\$1,165,000	27 Oct 2024
Duton	2/364 Haughton Rd Clayton	4	Townhouse	\$1,080,000	26 Oct 2024
	4/21-23 Morton St Clayton	2	Unit	\$560,000	26 Oct 2024
	22 Myriong St Clayton	4	House	\$1,370,888	23 Oct 2024
	1/29-31 Harlington St Clayton	3	Townhouse	\$969,000	19 Oct 2024
	1/29 Harlington St CLAYTON	3	Flat/Unit/Apartment	\$969,000	19 Oct 2024
	308/868 Blackburn Rd Clayton	1	Strata Unit/Flat	\$511,000	19 Oct 2024
	36 Renver Rd Clayton	3	House	\$1,426,000	19 Oct 2024
	313/2 Connam Av Clayton	2	Apartment	\$562,500	18 Oct 2024

-7-7

F



Monash Office 280 Stephensons Road, Mount Waverley 03 8849 8088

jelliscraig.com.au

Data is current as of PDF generation date 20/01/2025

\* Updated Quarterly for the past 12 months

^ Updated daily for the past quarter

~ Updated daily: 33 recent results.

This publication contains data, analytics, statistics and other information supplied by PROPERTYDATAONLINE PTY LTD (PropertyData). The data provided in this publication is of a general nature and should not be construed as specific advice or relied upon in lieu of appropriate professional advice.

PropertyData relies upon data supplied by third parties and while the data is checked and reviewed, PropertyData does not warrant the accuracy or completeness of the information to the full extent permitted by the law and excludes all loss or damage howsoever arising (including through negligence) in connection with the data supplied by PropertyData. The State of Victoria owns the copyright in the Property Sales Data and reproduction of that data in any way without the consent of the State of Victoria will constitute a breach of the Copyright Act 1968 (cth). The State of Victoria does not warrant the accuracy or completeness of the Property Sales Data and any person using or relying upon such information does so on the basis that the State of Victoria accepts no responsibility or liability whatsoever for any errors, faults, defects or omissions in the information supplied.