

COBURG NORTH

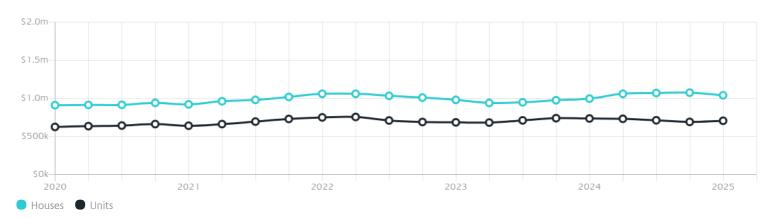
Suburb Report


Know your neighbourhood.

# **Property Prices**

Median House Price <sup>*</sup>		Median Unit Price	
Median	Quarterly Price Change	Median	Quarterly Price Change
\$1.04m	-3.25%↓	\$706k	2.09%

## Quarterly Price Change<sup>\*</sup>





# Surrounding Suburbs

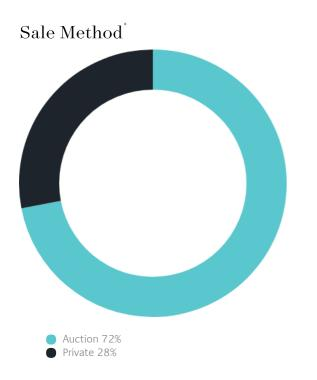
### $Median\ House\ Sale\ Price^{^*}$

Strathmore \$1,705,000	
Brunswick East \$1,405,000	
Essendon North \$1,305,000	
Brunswick \$1,300,000	
Brunswick West \$1,286,250	
Pascoe Vale South \$1,222,500	
Coburg \$1,200,000	
Pascoe Vale \$1,090,000	
Coburg North \$1,040,000	

### $Median \ Unit \ Sale \ Price^{^*}$

Strathmore \$835,000
Coburg North \$706,000
Pascoe Vale South \$687,250
Pascoe Vale \$645,000
Coburg \$625,000
Brunswick \$600,000
Brunswick East \$551,250
Brunswick West \$497,500
Essendon North \$385,000

## Sales Snapshot



Auction Clearance Rate  $^{*}$  86.96%

Median Days on Market

 $25 \mathrm{~days}$ 

 $Average \ Hold \ Period^*$ 

6.4 years

Insights

Dwelling Type <sup>^</sup> Houses 76% Units 24%	Ownership <sup>^</sup> Owned Outright 33% • Mortgaged 40% • Rented 27%
Population	Median Asking Rent per week
8,327	\$640
Population $\operatorname{Growth}^{}$	Rental Yield <sup>*</sup>
9.55%	2.92%
$\mathbf{Median}\ \mathbf{Age}^{}$	$\mathbf{Median}\ \mathbf{Household}\ \mathbf{Size}^{}$
38 years	2.5 people

## Sold Properties<sup>~</sup>

## Discover a snapshot of the most recent results for this suburb, to view the full 12 months of sales history, please go to jelliscraig.com.au/suburbinsights

Address		Bedrooms	Туре	Price	Sold
	14 Danthonia St Coburg North	2	Unit	\$640,000	30 Apr 2025
	24a Lincoln Av Coburg North	4	House	\$1,480,000	17 Apr 2025
	8 Rodney Av Coburg North	2	House	\$1,109,000	13 Apr 2025
	15 Camera Wlk Coburg North	2	Townhouse	\$770,000	09 Apr 2025
	55 Golf Rd Coburg North	3	House	\$1,340,000	05 Apr 2025
	4/1-3 Ida St Coburg North	2	Townhouse	\$915,000	31 Mar 2025
	26 Portrait Way Coburg North	3	House	\$985,000	22 Mar 2025
	3/26 Renown St Coburg North	2	Villa	\$725,000	22 Mar 2025
	14 Julius St Coburg North	3	House	\$1,486,000	22 Mar 2025
	3/28 Arthur St Coburg North	3	Unit	\$961,000	15 Mar 2025
	23 Goleen St Coburg North	3	House	\$995,000	15 Mar 2025
	10 Headley St Coburg North	2	House	\$1,000,000	13 Mar 2025

# Sold Properties<sup>\*</sup>

Address		Bedrooms	Туре	Price	Sold
	24 Keane St Coburg North	2	Unit	\$740,000	12 Mar 2025
TERNY.	9 Manly Ct Coburg North	2	House	\$965,000	11 Mar 2025
	1/2 Headley St Coburg North	3	Townhouse	\$875,000	09 Mar 2025
	3 Image Wlk Coburg North	4	House	\$640,000	08 Mar 2025
	1b Rollo St Coburg North	2	House	\$325,000	04 Mar 2025
	47 Boundary Rd Coburg North	4	House	\$780,000	01 Mar 2025
	4 Muriel Ct Coburg North	3	House	\$1,070,000	28 Feb 2025
	1/10 Snapshot Dr Coburg North	1	Apartment	\$325,000	17 Feb 2025
	3 Spectrum Way Coburg North	4	House	\$1,030,000	14 Feb 2025
	2a Adler Gr Coburg North	3	House	\$745,000	13 Feb 2025
	7 Ballard Av Coburg North	3	House	\$895,000	04 Feb 2025
	1/35 Rollo St Coburg North	2	Townhouse	\$830,000	02 Feb 2025

# Sold Properties<sup>\*</sup>

Address		Bedrooms	Туре	Price	Sold
	2 Golf Rd Coburg North	3	House	\$1,162,000	01 Feb 2025
	107 Shorts Rd Coburg North	2	House	\$1,185,000	30 Jan 2025
	57 Snapshot Dr Coburg North	2	Townhouse	\$720,000	28 Jan 2025
	1/25 Tonkin Av COBURG NORTH	3	Villa	\$695,000	20 Jan 2025
	6 Muriel Ct Coburg North	3	House	\$1,132,000	14 Dec 2024
	7 Snapshot Dr Coburg North	4	House	\$1,175,000	14 Dec 2024
	12 Spectrum Way Coburg North	4	House	\$1,188,888	14 Dec 2024
	5/848 Sydney Rd Coburg North	2	Townhouse	\$490,000	12 Dec 2024
	26 Mathieson St Coburg North	3	House	\$1,000,000	12 Dec 2024
	11 Mashoobra St COBURG NORTH	4	House	\$1,494,500	11 Dec 2024
	875 Sydney Rd Coburg North	2	House	\$675,000	09 Dec 2024
	36 Ronald St Coburg North	5	House	\$1,460,000	05 Dec 2024



Brunswick Office 179 Sydney Rd, Brunswick 03 9387 5888

jelliscraig.com.au

Data is current as of PDF generation date 01/05/2025

\* Updated Quarterly for the past 12 months

^ Updated daily for the past quarter

~ Updated daily: 33 recent results.

This publication contains data, analytics, statistics and other information supplied by PROPERTYDATAONLINE PTY LTD (PropertyData). The data provided in this publication is of a general nature and should not be construed as specific advice or relied upon in lieu of appropriate professional advice.

PropertyData relies upon data supplied by third parties and while the data is checked and reviewed, PropertyData does not warrant the accuracy or completeness of the information to the full extent permitted by the law and excludes all loss or damage howsoever arising (including through negligence) in connection with the data supplied by PropertyData. The State of Victoria owns the copyright in the Property Sales Data and reproduction of that data in any way without the consent of the State of Victoria will constitute a breach of the Copyright Act 1968 (cth). The State of Victoria does not warrant the accuracy or completeness of the Property Sales Data and any person using or relying upon such information does so on the basis that the State of Victoria accepts no responsibility or liability whatsoever for any errors, faults, defects or omissions in the information supplied.