



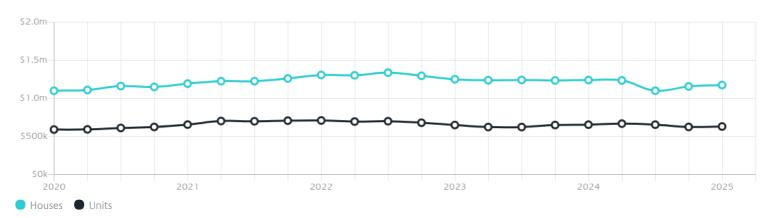
Suburb Report


Know your neighbourhood.

Property Prices

Median House Price [*]		Median Unit Price [*]	Median Unit Price [*]		
Median	Quarterly Price Change	Median	Quarterly Price Change		
\$1.18m	1.62%↑	\$631k	0.96%1		

Quarterly Price Change^{*}





Surrounding Suburbs

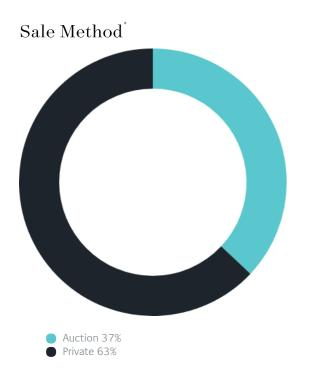
$Median\ House\ Sale\ Price^{^*}$

East Melbourne \$3,550,000			
Parkville \$1,745,000			
Fitzroy \$1,700,000			
Clifton Hill \$1,527,500			
Fitzroy North \$1,525,000			
North Melbourne \$1,377,500			
Abbotsford \$1,240,000			
Collingwood \$1,175,000			

Median Unit Sale Price^{*}

Clifton Hill \$872,500	
Fitzroy \$790,000	
East Melbourne \$784,500	
Fitzroy North \$710,000	
Collingwood \$631,000	
Southbank \$570,000	
North Melbourne \$570,000	
Parkville \$560,000	
Melbourne \$470,000	

Sales Snapshot



Auction Clearance Rate * 57.69%

 $Median \ Days \ on \ Market^{\hat{}}$

32 days

Average Hold Period^{*} 5.8 years

•

Insights

Dwelling Type [^]	Ownership [^]
Houses 6% Units 94%	Owned Outright 12% • Mortgaged 25% • Rented 63%
Population [^] 9,179	Median Asking Rent per week \$750
Population Growth $$ 7.82%	Rental Yield * 3.79%
Median Age [^]	Median Household Size [^]
33 years	1.9 people

Sold Properties[~]

Discover a snapshot of the most recent results for this suburb, to view the full 12 months of sales history, please go to jelliscraig.com.au/suburbinsights

Address		Bedrooms	Туре	Price	Sold
	384 Wellington St Collingwood	2	House	\$825,000	24 May 2025
	5/125 Oxford St Collingwood	2	Apartment	\$1,349,000	23 May 2025
	606/45 Victoria Pde Collingwood	1	Apartment	\$200,000	20 May 2025
	105 Hotham St Collingwood	3	House	\$1,800,000	17 May 2025
	11/76 Oxford St Collingwood	1	Apartment	\$768,900	15 May 2025
	604/47 Peel St Collingwood	2	Unit	\$615,000	13 May 2025
	18/109 Oxford St COLLINGWOOD	1	Apartment	\$829,500	10 May 2025
	2/174 Easey St Collingwood	2	Apartment	\$728,000	09 May 2025
	4/297 Wellington St Collingwood	3	House	\$1,200,000	06 May 2025
	206/68 Cambridge St Collingwood	2	Apartment	\$780,000	01 May 2025
	77 Hotham St Collingwood	3	House	\$1,755,000	30 Apr 2025
	158 Easey St Collingwood	2	House	\$930,000	30 Apr 2025

Sold Properties^{*}

Address		Bedrooms	Туре	Price	Sold
	301/9 Little Oxford St Collingwood	2	Apartment	\$902,500	18 Apr 2025
	509/25 Johnston St Collingwood	2	Apartment	\$805,000	17 Apr 2025
	24/17 Oxford St Collingwood	2	Subdivided Unit/Villa/Townhouse	\$720,000	17 Apr 2025
	2/60 Stanley St Collingwood	2	Apartment	\$590,000	14 Apr 2025
	15 Mater St Collingwood	2	House	\$1,227,000	12 Apr 2025
	102/46 Cambridge St Collingwood	2	Apartment	\$725,000	11 Apr 2025
	204/80 Stanley St Collingwood	1	Apartment	\$440,000	10 Apr 2025
	207/9 Little Oxford St Collingwood	2	Apartment	\$743,000	10 Apr 2025
	104/80 Stanley St Collingwood	1	Apartment	\$485,000	10 Apr 2025
	507/6 Mater St Collingwood	1	Apartment	\$385,000	09 Apr 2025
	204/47 Peel St Collingwood	2	Subdivided Unit/Villa/Townhouse	\$870,000	07 Apr 2025
	1/108 Smith St Collingwood	2	Apartment	\$802,500	07 Apr 2025

Sold Properties[~]

Address		Bedrooms	Туре	Price	Sold
	707E/9 Robert St Collingwood	1	Apartment	\$407,000	05 Apr 2025
	103/32 Bedford St Collingwood	2	Unit	\$980,000	05 Apr 2025
	204/32 Bedford St Collingwood	2	Unit	\$990,000	05 Apr 2025
	210/20 Peel St Collingwood	1	Apartment	\$405,000	04 Apr 2025
	416/158 Smith St Collingwood	2	Subdivided Unit/Villa/Townhouse	\$950,000	04 Apr 2025
	601/28 Stanley St Collingwood	3	Unit	\$1,870,000	04 Apr 2025
	303/41 Peel St COLLINGWOOD	2	Apartment	\$581,000	02 Apr 2025
	505/6 Mater St Collingwood	1	Apartment	\$407,000	31 Mar 2025
	45 Victoria Pde Collingwood	1	House	\$50,000	31 Mar 2025
	602/60-66 Islington St Collingwood	2	Apartment	\$700,000	29 Mar 2025
	6/79 Oxford St Collingwood	2	Apartment	\$985,000	29 Mar 2025
	22/120 Cambridge St Collingwood	2	Apartment	\$1,258,000	29 Mar 2025



Fitzroy Office 189 Johnston Street, Fitzroy 03 8415 6100

jelliscraig.com.au

Data is current as of PDF generation date 01/06/2025

* Updated Quarterly for the past 12 months

^ Updated daily for the past quarter

~ Updated daily: 33 recent results.

This publication contains data, analytics, statistics and other information supplied by PROPERTYDATAONLINE PTY LTD (PropertyData). The data provided in this publication is of a general nature and should not be construed as specific advice or relied upon in lieu of appropriate professional advice.

PropertyData relies upon data supplied by third parties and while the data is checked and reviewed, PropertyData does not warrant the accuracy or completeness of the information to the full extent permitted by the law and excludes all loss or damage howsoever arising (including through negligence) in connection with the data supplied by PropertyData. The State of Victoria owns the copyright in the Property Sales Data and reproduction of that data in any way without the consent of the State of Victoria will constitute a breach of the Copyright Act 1968 (cth). The State of Victoria does not warrant the accuracy or completeness of the Property Sales Data and any person using or relying upon such information does so on the basis that the State of Victoria accepts no responsibility or liability whatsoever for any errors, faults, defects or omissions in the information supplied.