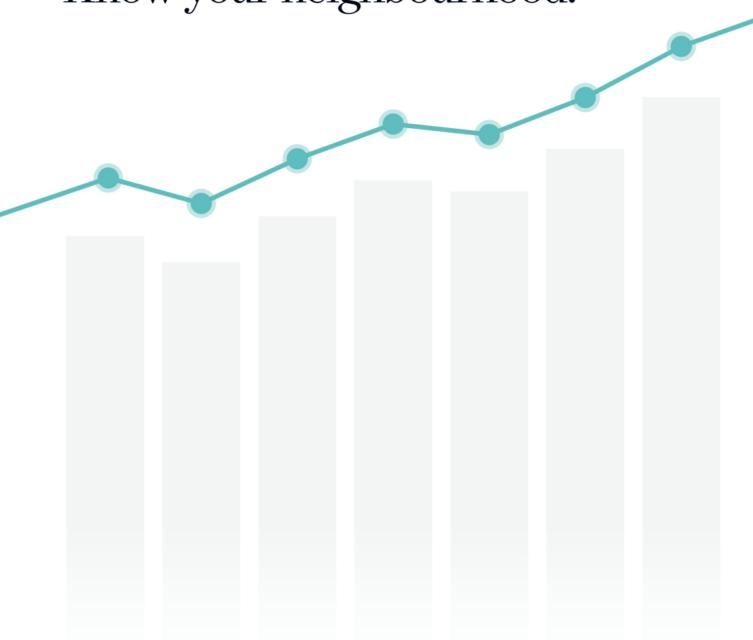


DONCASTER EAST

Suburb Report

Know your neighbourhood.



Property Prices

Median House Price

Median Unit Price

Median

Quarterly Price Change

Median

Quarterly Price Change

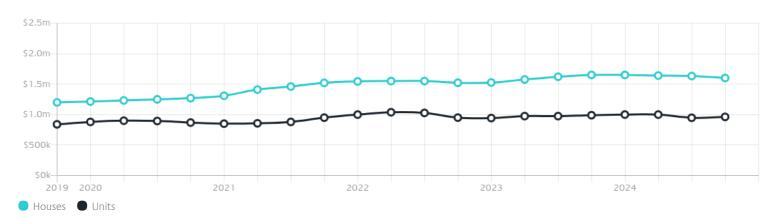
\$1.60m


-1.99% 🗸

\$963k

1.52% ↑

Quarterly Price Change





1

Surrounding Suburbs

Median House Sale Price

Donvale \$1,660,000
Doncaster East \$1,600,000
Vermont South \$1,482,500
Warranwood \$1,350,000
Vermont \$1,300,000
Ringwood North \$1,225,000
Nunawading \$1,190,000
Forest Hill \$1,190,000
Mitcham \$1,181,500

Median Unit Sale Price

Warranwood \$1,195,000	
Ringwood North \$980,000	
Vermont South \$971,500	
Doncaster East \$962,500	
Vermont \$933,944	
Donvale \$847,500	
Mitcham \$821,800	
Nunawading \$797,500	
Forest Hill \$775,000	

Sales Snapshot



Auction Clearance Rate

63.86%

Median Days on Market

30 days

Average Hold Period^{*}

6.8 years

Insights

Dwelling Type

Houses 63%
Units 37%

Ownership

Owned Outright 45% Mortgaged 34% Rented 21%

Population [^]

30,926

Median Asking Rent per week*

\$700

Population Growth

9.05%

Rental Yield*

2.24%

Median Age[^]

41 years

Median Household Size

2.7 people

Sold Properties

Discover a snapshot of the most recent results for this suburb, to view the full 12 months of sales history, please go to jelliscraig.com.au/suburbinsights

Address		Bedrooms	Туре	Price	Sold
	16/1 Bellevue Av Doncaster East	2	Apartment	\$505,000	31 Jan 2025
	23 Longstaff Ct Doncaster East	4	House	\$1,955,000	28 Jan 2025
	19 Norman St Doncaster East	4	House	\$1,350,000	25 Jan 2025
	16/187 Reynolds Rd DONCASTER EAST	2	Apartment	\$535,000	10 Jan 2025
The state of the s	23 Romsey Rise Doncaster East	3	House	\$1,300,000	10 Jan 2025
	5/26 Ascot St Doncaster East	4	Townhouse	\$1,205,000	01 Jan 2025
	924 Doncaster Rd Doncaster East	3	House	\$1,501,000	30 Dec 2024
	1/863 Doncaster Rd Doncaster East	1	Apartment	\$381,000	24 Dec 2024
	108/927 Doncaster Rd Doncaster East	2	Strata Unit/Flat	\$370,000	24 Dec 2024
	12 Orion Pl Doncaster East	5	House	\$1,618,800	20 Dec 2024
	17 Jefferson Gr Doncaster East	4	House	\$1,295,000	19 Dec 2024
	49a Tristania St Doncaster East	3	House	\$1,557,500	17 Dec 2024

Sold Properties²

Address		Bedrooms	Туре	Price	Sold
	301/3 Red Hill Tce Doncaster East	2	Apartment	\$496,000	17 Dec 2024
	20 Pine Way DONCASTER EAST	5	House	\$2,680,000	16 Dec 2024
Berliner.	2/1 Harry St Doncaster East	3	Unit	\$970,000	11 Dec 2024
Will and the second	9 Yallaroo Ct Doncaster East	4	House	\$1,550,000	10 Dec 2024
	204/200 Reynolds Rd Doncaster East	2	Apartment	\$490,000	09 Dec 2024
	1 Brooke Dr Doncaster East	4	House	\$1,307,500	07 Dec 2024
	34 Daly St Doncaster East	3	House	\$1,475,000	07 Dec 2024
	4 Lisbon Ct Doncaster East	4	House	\$1,295,000	07 Dec 2024
	3/13 Dianne St Doncaster East	4	Townhouse	\$1,352,000	06 Dec 2024
	15a Duckett St Doncaster East	3	House	\$970,000	05 Dec 2024
The state of the s	46 Santa Rosa Blvd Doncaster East	4	House	\$1,600,000	05 Dec 2024
	53A Andersons Creek Rd Doncaster East	4	House	\$2,050,000	04 Dec 2024

Sold Properties²

Address		Bedrooms	Туре	Price	Sold
	351 Serpells Rd Doncaster East	2	House	\$810,000	03 Dec 2024
	3 Anita Ct Doncaster East	5	House	\$1,678,000	03 Dec 2024
	10/25 Cavalier St Doncaster East	3	Townhouse	\$1,020,000	02 Dec 2024
	19 Maggs St Doncaster East	3	House	\$1,620,000	30 Nov 2024
SICH	13 Lantana St DONCASTER EAST	4	House	\$1,470,000	30 Nov 2024
	22 Meryl St Doncaster East	3	House	\$1,392,000	30 Nov 2024
西 战 图	10 Rochelle Ct Doncaster East	5	House	\$1,650,000	30 Nov 2024
	14 Moore Dr Doncaster East	4	House	\$1,360,000	30 Nov 2024
	15 The Pines Outlook Doncaster East	5	House	\$1,840,500	30 Nov 2024
	46 Landscape Dr Doncaster East	4	House	\$1,420,000	30 Nov 2024
	23/1 Bellevue Av Doncaster East	2	Apartment	\$480,000	29 Nov 2024
	3/57 Rosella St Doncaster East	2	Unit	\$650,000	28 Nov 2024



Doncaster Office Level 1/1006 Doncaster Road, Doncaster 03 8841 4888

jelliscraig.com.au

Data is current as of PDF generation date 01/02/2025

- * Updated Quarterly for the past 12 months
- ^ Updated daily for the past quarter
- ~ Updated daily: 33 recent results.

This publication contains data, analytics, statistics and other information supplied by PROPERTYDATAONLINE PTY LTD (PropertyData). The data provided in this publication is of a general nature and should not be construed as specific advice or relied upon in lieu of appropriate professional advice.

PropertyData relies upon data supplied by third parties and while the data is checked and reviewed, PropertyData does not warrant the accuracy or completeness of the information to the full extent permitted by the law and excludes all loss or damage howsoever arising (including through negligence) in connection with the data supplied by PropertyData. The State of Victoria owns the copyright in the Property Sales Data and reproduction of that data in any way without the consent of the State of Victoria will constitute a breach of the Copyright Act 1968 (cth). The State of Victoria does not warrant the accuracy or completeness of the Property Sales Data and any person using or relying upon such information does so on the basis that the State of Victoria accepts no responsibility or liability whatsoever for any errors, faults, defects or omissions in the information supplied.