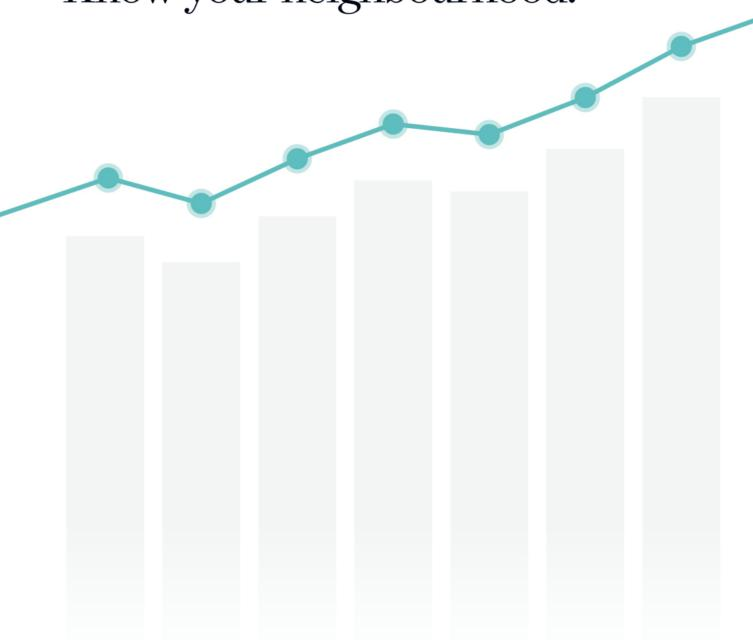


DONCASTER EAST

Suburb Report

Know your neighbourhood.



Property Prices

Median House Price

Median Unit Price

Median

Quarterly Price Change

Median

Quarterly Price Change

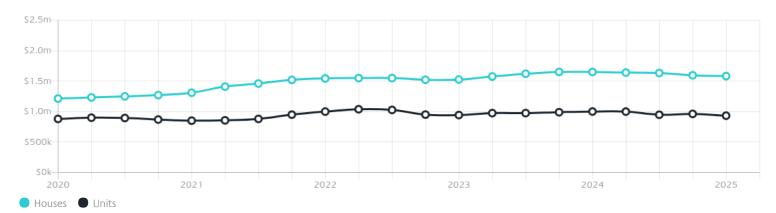
\$1.58m


-0.81% \

\$933k

-3.06% \

Quarterly Price Change





Surrounding Suburbs

Median House Sale Price

Donvale \$1,642,000
Doncaster East \$1,595,000
Vermont South \$1,475,000
Warranwood \$1,349,000
Vermont \$1,252,500
Ringwood North \$1,215,000
Forest Hill \$1,190,000
Mitcham \$1,182,000
Nunawading \$1,180,000

Median Unit Sale Price

Vermont South \$1,078,800
Ringwood North \$950,000
Warranwood \$942,500
Doncaster East \$933,000
Vermont \$920,000
Donvale \$830,000
Mitcham \$825,000
Forest Hill \$775,000
Nunawading \$740,000

Sales Snapshot



Auction Clearance Rate

72.22%

Median Days on Market

26 days

Average Hold Period*

6.8 years

Insights

Dwelling Type

Houses 63%
Units 37%

Population [^]

30,926

Population Growth

9.05%

Median Age[^]

41 years

Ownership



Median Asking Rent per week*

\$750

Rental Yield*

2.24%

Median Household Size

2.7 people

Sold Properties

Discover a snapshot of the most recent results for this suburb, to view the full 12 months of sales history, please go to jelliscraig.com.au/suburbinsights

Address		Bedrooms	Туре	Price	Sold
TEATI STATE	11 Celeste St Doncaster East	3	House	\$1,660,000	31 May 2025
	21 Romsey Rise Doncaster East	3	House	\$1,546,000	31 May 2025
	12 Snow Gum Rd Doncaster East	4	House	\$1,514,000	31 May 2025
	15 Jefferson Gr Doncaster East	4	House	\$1,491,000	31 May 2025
	2/20 Amdura Rd Doncaster East	3	Unit	\$1,100,000	31 May 2025
	8 Fullwood Pde Doncaster East	4	House	\$1,565,000	31 May 2025
	2/5 Carmen Cl Doncaster East	4	Townhouse	\$1,233,000	31 May 2025
	2 Baratta St Doncaster East	3	House	\$1,215,000	31 May 2025
THE REAL PROPERTY OF THE PARTY	11/881 Doncaster Rd Doncaster East	1	Apartment	\$365,000	30 May 2025
	279 Blackburn Rd Doncaster East	4	Townhouse	\$1,520,000	28 May 2025
	5/881 Doncaster Rd Doncaster East	1	Apartment	\$380,000	28 May 2025
	31/881 Doncaster Rd Doncaster East	1	Apartment	\$395,000	26 May 2025

Sold Properties^a

Address		Bedrooms	Туре	Price	Sold
	7a Daws Rd Doncaster East	4	Townhouse	\$1,670,000	24 May 2025
	1 Deloraine CI Doncaster East	5	House	\$1,780,000	24 May 2025
	22 Highfield Rd Doncaster East	3	House	\$1,510,000	24 May 2025
Egyptor 1	4 Margaret St Doncaster East	3	Townhouse	\$1,150,000	24 May 2025
	2/60 Morna Rd Doncaster East	3	Unit	\$1,262,000	24 May 2025
	4 Cavalier St Doncaster East	3	House	\$1,640,000	23 May 2025
Topological States of the Stat	68 Polaris Dr Doncaster East	5	House	\$1,865,000	23 May 2025
	201/37 Churchill St Doncaster East	3	Apartment	\$945,000	21 May 2025
	9 Dilkara Ct Doncaster East	3	House	\$1,380,000	21 May 2025
	5 Katandra PI DONCASTER EAST	5	House	\$1,450,000	21 May 2025
S) Kyel Area	9/16 Bullen St Doncaster East	2	Apartment	\$550,000	21 May 2025
	21/885-889 Doncaster Rd Doncaster East	2	Apartment	\$480,000	20 May 2025

Sold Properties^a

Address		Bedrooms	Туре	Price	Sold
	6/87 Santa Rosa Blvd Doncaster East	4	Townhouse	\$1,360,000	19 May 2025
	82 Pine Hill Dr Doncaster East	4	House	\$1,380,000	17 May 2025
	5a Keir Av Doncaster East	4	House	\$1,405,000	17 May 2025
道性	46 Rosella St Doncaster East	3	House	\$1,550,000	17 May 2025
	4 Owens St Doncaster East	4	House	\$1,190,000	17 May 2025
	27/243 Blackburn Rd Doncaster East	2	Apartment	\$520,000	16 May 2025
	24/885-889 Doncaster Rd Doncaster East	2	Apartment	\$601,000	16 May 2025
	23/881 Doncaster Rd Doncaster East	2	Unit	\$615,000	15 May 2025
	78 Canopus Dr Doncaster East	4	House	\$1,408,000	14 May 2025
	G18/210 Reynolds Rd Doncaster East	2	Apartment	\$625,000	13 May 2025
	1 / 44 Franklin Rd Doncaster East	3	Unit	\$960,000	12 May 2025
	11/25 Cavalier St Doncaster East	4	Townhouse	\$1,037,000	10 May 2025



Doncaster Office Level 1/1006 Doncaster Road, Doncaster 03 8841 4888

jelliscraig.com.au

Data is current as of PDF generation date 01/06/2025

- * Updated Quarterly for the past 12 months
- ^ Updated daily for the past quarter
- ~ Updated daily: 33 recent results.

This publication contains data, analytics, statistics and other information supplied by PROPERTYDATAONLINE PTY LTD (PropertyData). The data provided in this publication is of a general nature and should not be construed as specific advice or relied upon in lieu of appropriate professional advice.

PropertyData relies upon data supplied by third parties and while the data is checked and reviewed, PropertyData does not warrant the accuracy or completeness of the information to the full extent permitted by the law and excludes all loss or damage howsoever arising (including through negligence) in connection with the data supplied by PropertyData. The State of Victoria owns the copyright in the Property Sales Data and reproduction of that data in any way without the consent of the State of Victoria will constitute a breach of the Copyright Act 1968 (cth). The State of Victoria does not warrant the accuracy or completeness of the Property Sales Data and any person using or relying upon such information does so on the basis that the State of Victoria accepts no responsibility or liability whatsoever for any errors, faults, defects or omissions in the information supplied.