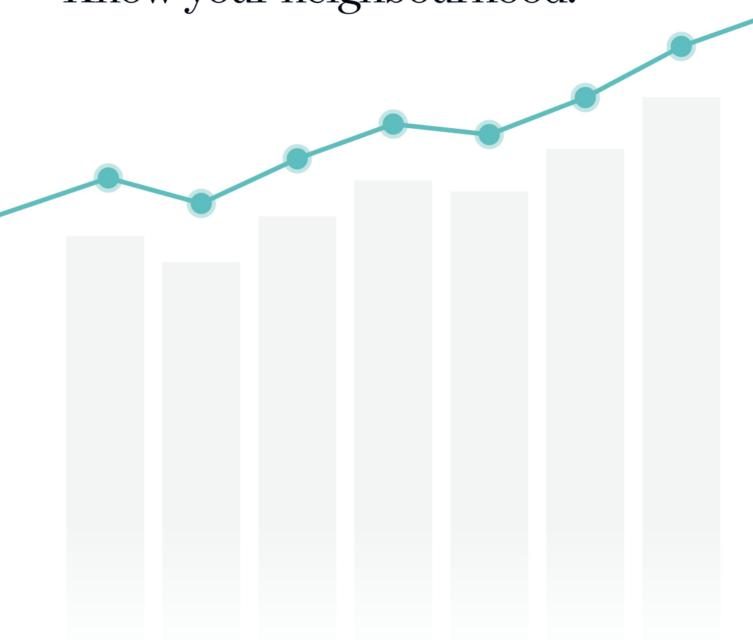


DONCASTER EAST

Suburb Report

Know your neighbourhood.



Property Prices

Median House Price

Median Unit Price

Median

Quarterly Price Change

Median

Quarterly Price Change

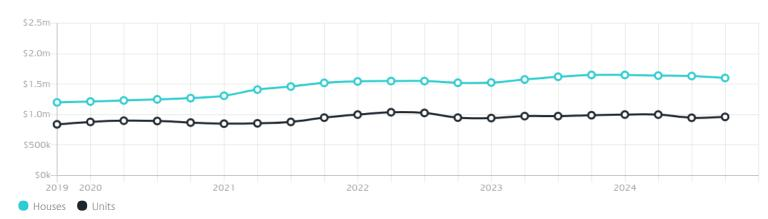
\$1.60m


-1.99% 🗸

\$963k

1.52% ↑

Quarterly Price Change





1

Surrounding Suburbs

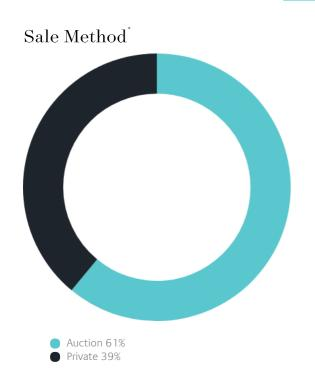
Median House Sale Price

Donvale \$1,660,000
Doncaster East \$1,600,000
Vermont South \$1,482,500
Warranwood \$1,350,000
Vermont \$1,300,000
Ringwood North \$1,225,000
Nunawading \$1,190,000
Forest Hill \$1,190,000
Mitcham \$1,181,500

Median Unit Sale Price

Warranwood \$1,195,000	
Ringwood North \$980,000	
Vermont South \$971,500	
Doncaster East \$962,500	
Vermont \$933,944	
Donvale \$847,500	
Mitcham \$821,800	
Nunawading \$797,500	
Forest Hill \$775,000	

Sales Snapshot



Auction Clearance Rate

67.65%

Median Days on Market

38 days

Average Hold Period^{*}

6.8 years

Insights

Dwelling Type

Houses 63%
Units 37%

Population [^]

30,926

Population Growth

9.05%

Median Age[^]

41 years

Ownership



Owned Outright 45% Mortgaged 34% Rented 21%

Median Asking Rent per week*

\$700

Rental Yield*

2.24%

Median Household Size

2.7 people

Sold Properties

Discover a snapshot of the most recent results for this suburb, to view the full 12 months of sales history, please go to jelliscraig.com.au/suburbinsights

Address		Bedrooms	Туре	Price	Sold
agreed.	2/39 Canopus Dr Doncaster East	4	Townhouse	\$1,460,000	28 Feb 2025
	203/956 Doncaster Rd Doncaster East	2	Apartment	\$395,000	26 Feb 2025
	4 Vivienne Ct Doncaster East	5	House	\$1,400,000	24 Feb 2025
	12b Morinda Cr Doncaster East	3	Townhouse	\$1,086,000	22 Feb 2025
	1/5 Bowen Rd Doncaster East	4	Townhouse	\$1,300,000	22 Feb 2025
	2/60 Beverley St Doncaster East	3	Unit	\$1,132,000	22 Feb 2025
A 200 110	27 Andersons Creek Rd Doncaster East	5	House	\$1,605,000	22 Feb 2025
	101/3 Red Hill Tce Doncaster East	2	Apartment	\$496,739	21 Feb 2025
	109/927 Doncaster Rd Doncaster East	1	Apartment	\$300,000	21 Feb 2025
	212a Andersons Creek Rd Doncaster East	4	House	\$1,580,000	18 Feb 2025
	2/10 Richard St Doncaster East	3	Unit	\$840,000	15 Feb 2025
	62a Rosella St Doncaster East	3	House	\$1,210,000	15 Feb 2025

Sold Properties^a

Address		Bedrooms	Туре	Price	Sold
	9A Ireland Av Doncaster East	4	House	\$1,900,000	15 Feb 2025
	46 Morna Rd Doncaster East	5	House	\$2,550,000	15 Feb 2025
	7/930 Doncaster Rd Doncaster East	2	Unit	\$755,000	15 Feb 2025
	55 Andersons Creek Rd Doncaster East	5	House	\$1,910,000	15 Feb 2025
	1/1 woodlea St Doncaster East	4	Townhouse	\$1,411,000	08 Feb 2025
	6/911 Doncaster Rd Doncaster East	2	Townhouse	\$700,000	06 Feb 2025
	26 Paula Cr Doncaster East	3	House	\$1,582,000	01 Feb 2025
	102 Blackburn Rd Doncaster East	3	House	\$1,305,000	01 Feb 2025
	1/5 Blanche Ct Doncaster East	3	Unit	\$845,000	01 Feb 2025
	20a Belvoir St Doncaster East	2	Unit	\$890,000	01 Feb 2025
Epiterii.	3 Skye Pl Doncaster East	4	House	\$1,500,000	01 Feb 2025
HITT	16/1 Bellevue Av Doncaster East	2	Apartment	\$505,000	31 Jan 2025

Sold Properties

Address		Bedrooms	Туре	Price	Sold
	1 Nolan Cl Doncaster East	5	House	\$1,795,000	29 Jan 2025
	304/187 Reynolds Rd Doncaster East	2	Apartment	\$590,000	28 Jan 2025
	2/47 Long Valley Way Doncaster East	4	Strata Unit/Flat	\$1,047,000	25 Jan 2025
	19 Norman St Doncaster East	4	House	\$1,350,000	25 Jan 2025
	23 Longstaff Ct Doncaster East	4	House	\$1,955,000	18 Jan 2025
# 11 A SE	2 Banool Qdrnt Doncaster East	3	House	\$1,250,000	17 Jan 2025
	17 Major St Doncaster East	3	House	\$1,400,000	15 Jan 2025
	16/187 Reynolds Rd DONCASTER EAST	2	Apartment	\$535,000	10 Jan 2025
Description of the second	23 Romsey Rise Doncaster East	3	House	\$1,300,000	10 Jan 2025
	5/26 Ascot St Doncaster East	4	Townhouse	\$1,205,000	01 Jan 2025
	79 George St Doncaster East	3	House	\$1,290,000	31 Dec 2024
	6/30-32 Boronia Gr Doncaster East	4	Townhouse	\$1,115,000	30 Dec 2024



Doncaster Office Level 1/1006 Doncaster Road, Doncaster 03 8841 4888

jelliscraig.com.au

Data is current as of PDF generation date 01/03/2025

- * Updated Quarterly for the past 12 months
- ^ Updated daily for the past quarter
- ~ Updated daily: 33 recent results.

This publication contains data, analytics, statistics and other information supplied by PROPERTYDATAONLINE PTY LTD (PropertyData). The data provided in this publication is of a general nature and should not be construed as specific advice or relied upon in lieu of appropriate professional advice.

PropertyData relies upon data supplied by third parties and while the data is checked and reviewed, PropertyData does not warrant the accuracy or completeness of the information to the full extent permitted by the law and excludes all loss or damage howsoever arising (including through negligence) in connection with the data supplied by PropertyData. The State of Victoria owns the copyright in the Property Sales Data and reproduction of that data in any way without the consent of the State of Victoria will constitute a breach of the Copyright Act 1968 (cth). The State of Victoria does not warrant the accuracy or completeness of the Property Sales Data and any person using or relying upon such information does so on the basis that the State of Victoria accepts no responsibility or liability whatsoever for any errors, faults, defects or omissions in the information supplied.