

DONCASTER EAST

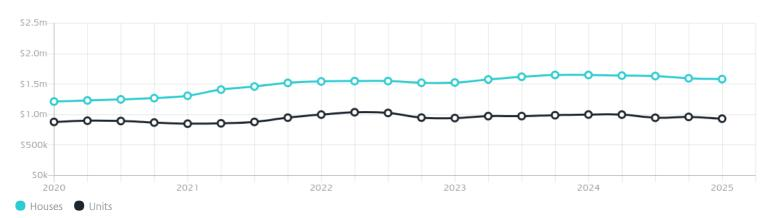
Suburb Report


Know your neighbourhood.

Property Prices

Median House Price		Median Unit Price [*]	
Median	Quarterly Price Change	Median	Quarterly Price Change
\$1.58m	-0.81%↓	\$933k	-3.06%↓

Quarterly Price Change^{*}





Surrounding Suburbs

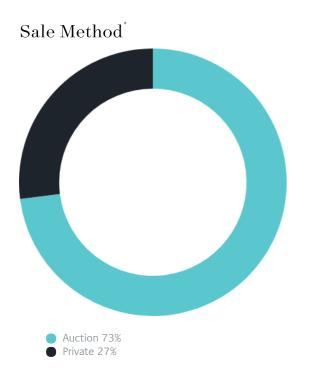
$Median \ House \ Sale \ Price^{^*}$

Donvale \$1,642,000
Doncaster East \$1,595,000
/ermont South \$1,475,000
Narranwood \$1,349,000
/ermont \$1,252,500
Ringwood North \$1,215,000
Forest Hill \$1,190,000
Vitcham \$1,182,000
Nunawading \$1,180,000

${\rm Median}\ {\rm Unit}\ {\rm Sale}\ {\rm Price}^{^*}$

Vermont South \$1,078,800	
Ringwood North \$950,000	
Warranwood \$942,500	
Doncaster East \$933,000	
Vermont \$920,000	
Donvale \$830,000	
Mitcham \$825,000	
Forest Hill \$775,000	
Nunawading \$740,000	

Sales Snapshot



Auction Clearance Rate * 68.04%

Median Days on Market

 $30 \mathrm{~days}$

Average Hold Period^{*} 6.8 years

Insights

Dwelling Type [^] Houses 63% Units 37%	Ownership [^] Owned Outright 45% Mortgaged 34% Rented 21%
Population	Median Asking Rent per week [*]
30,926	\$750
Population Growth	Rental Yield [*]
9.05%	2.24%
Median Age [^]	${\rm Median\ Household\ Size}^{}$
41 years	2.7 people

Sold Properties[~]

Discover a snapshot of the most recent results for this suburb, to view the full 12 months of sales history, please go to jelliscraig.com.au/suburbinsights

Address		Bedrooms	Туре	Price	Sold
	1 Cherry Tree Ct Doncaster East	4	House	\$1,800,000	30 Apr 2025
	118/187 Reynolds Rd Doncaster East	2	Apartment	\$512,000	28 Apr 2025
	32 Renshaw St Doncaster East	4	Townhouse	\$1,495,000	26 Apr 2025
	6 Leawarra Cr Doncaster East	5	House	\$2,170,000	26 Apr 2025
	101 Bellevue Av Doncaster East	4	House	\$1,390,000	26 Apr 2025
	2 Mckenzie St Doncaster East	4	House	\$1,610,000	26 Apr 2025
	119/3 Mitchell St Doncaster East	2	Apartment	\$580,000	25 Apr 2025
	3/881 Doncaster Rd Doncaster East	2	Apartment	\$475,000	23 Apr 2025
	14/885-889 Doncaster Rd Doncaster East	2	Apartment	\$485,000	17 Apr 2025
	332 Blackburn Rd Doncaster East	4	House	\$1,708,888	17 Apr 2025
	3 Woorarra Av Doncaster East	4	House	\$1,480,500	17 Apr 2025
	11 Brooke Dr Doncaster East	4	House	\$1,670,000	12 Apr 2025

Sold Properties[~]

Address		Bedrooms	Туре	Price	Sold
	28a Cassowary St Doncaster East	4	Flat/Unit/Apartment	\$1,000,000	11 Apr 2025
	25 Bowen Rd Doncaster East	4	House	\$1,518,888	09 Apr 2025
	19 Beechwood Cl Doncaster East	4	House	\$1,300,000	08 Apr 2025
	7 Dundas Ct Doncaster East	4	House	\$1,501,000	05 Apr 2025
	8 Hamilton Cr Doncaster East	4	House	\$1,951,000	05 Apr 2025
	33 St Clems Rd Doncaster East	3	House	\$1,190,000	05 Apr 2025
	5 Apple Gum Gr Doncaster East	4	House	\$1,520,000	05 Apr 2025
	15 Avocet St Doncaster East	3	House	\$1,825,000	05 Apr 2025
	7 Willorna Ct Doncaster East	5	House	\$1,780,000	05 Apr 2025
	18 Red Plum Pl Doncaster East	5	House	\$1,740,000	04 Apr 2025
	1/5 Carmen Cl Doncaster East	4	Townhouse	\$1,250,000	02 Apr 2025
	8/152 Andersons Creek Rd Doncaster East	3	Townhouse	\$935,000	01 Apr 2025

Sold Properties^{*}

Address		Bedrooms	Туре	Price	Sold
	G12/1 Red Hill Tce Doncaster East	2	Apartment	\$475,000	01 Apr 2025
	82 Rosella St Doncaster East	4	House	\$1,265,000	31 Mar 2025
	5/27 Dryden St Doncaster East	2	Unit	\$825,000	29 Mar 2025
	3 Ascot St Doncaster East	3	House	\$1,751,000	29 Mar 2025
	7 Gedye St Doncaster East	4	House	\$1,606,000	29 Mar 2025
	3/70 Russell Cr Doncaster East	4	Townhouse	\$1,260,000	29 Mar 2025
	6 Crestmont Ct Doncaster East	5	House	\$1,605,000	29 Mar 2025
	4 Dilkara Ct Doncaster East	5	House	\$1,670,000	29 Mar 2025
	6 Sheoak Cr Doncaster East	4	Townhouse	\$1,110,000	27 Mar 2025
	17/872 Doncaster Rd Doncaster East	2	Apartment	\$595,000	27 Mar 2025
	203/1042 Doncaster Rd Doncaster East	2	Apartment	\$455,000	26 Mar 2025
	267 Blackburn Rd Doncaster East	3	House	\$871,000	22 Mar 2025



Doncaster Office Level 1/1006 Doncaster Road, Doncaster 03 8841 4888

jelliscraig.com.au

Data is current as of PDF generation date 01/05/2025

* Updated Quarterly for the past 12 months

^ Updated daily for the past quarter

~ Updated daily: 33 recent results.

This publication contains data, analytics, statistics and other information supplied by PROPERTYDATAONLINE PTY LTD (PropertyData). The data provided in this publication is of a general nature and should not be construed as specific advice or relied upon in lieu of appropriate professional advice.

PropertyData relies upon data supplied by third parties and while the data is checked and reviewed, PropertyData does not warrant the accuracy or completeness of the information to the full extent permitted by the law and excludes all loss or damage howsoever arising (including through negligence) in connection with the data supplied by PropertyData. The State of Victoria owns the copyright in the Property Sales Data and reproduction of that data in any way without the consent of the State of Victoria will constitute a breach of the Copyright Act 1968 (cth). The State of Victoria does not warrant the accuracy or completeness of the Property Sales Data and any person using or relying upon such information does so on the basis that the State of Victoria accepts no responsibility or liability whatsoever for any errors, faults, defects or omissions in the information supplied.