

DONCASTER

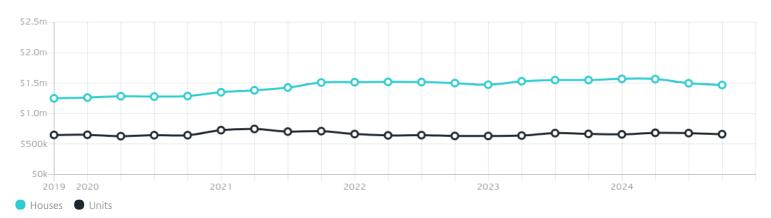
Suburb Report


Know your neighbourhood.

Property Prices

Median House Price		Median Unit Price [*]	
Median	Quarterly Price Change	Median	Quarterly Price Change
\$1.47m	-1.93%↓	\$663k	<i>-</i> 2.57%↓

Quarterly Price Change^{*}





Surrounding Suburbs

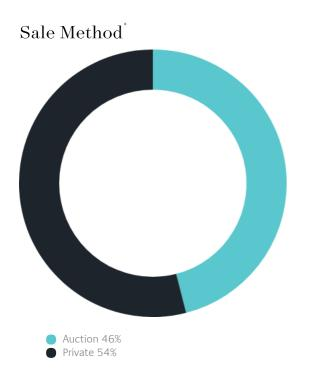
${\rm Median\ House\ Sale\ Price}^{^{*}}$

Mont Albert \$2,332,000
Balwyn North \$2,305,000
Templestowe \$1,750,000
Box Hill \$1,660,000
Mont Albert North \$1,590,000
Doncaster \$1,469,000
Box Hill South \$1,441,500
Box Hill North \$1,360,000
Templestowe Lower \$1,360,000
Bulleen \$1,302,500

${\rm Median}\ {\rm Unit}\ {\rm Sale}\ {\rm Price}^{^*}$

Mont Albert North \$1,220,000
Balwyn North \$1,155,000
Templestowe Lower \$1,040,000
Templestowe \$945,000
Bulleen \$930,000
Box Hill North \$900,000
Box Hill South \$895,000
Mont Albert \$750,000
Doncaster \$662,500
Box Hill \$557,900

Sales Snapshot



Auction Clearance Rate * 77.78%

Median Days on Market

32 days

Average Hold Period^{*}

5.3 years

Insights

Dwelling Type [^] Houses 53% Units 47%	Ownership [^] Owned Outright 42% • Mortgaged 30% • Rented 28%				
Population	Median Asking Rent per week				
25,020	\$740				
${\rm Population}\ {\rm Growth}^{}$	$\operatorname{Rental}\operatorname{Yield}^{*}$				
19.45%	2.51%				
Median Age [^]	Median Household Size				
40 years	2.4 people				

Sold Properties[~]

Discover a snapshot of the most recent results for this suburb, to view the full 12 months of sales history, please go to jelliscraig.com.au/suburbinsights

Address		Bedrooms	Туре	Price	Sold
	305/8 Berkeley St Doncaster	2	Apartment	\$492,000	31 Mar 2025
	14 Blossom Ct Doncaster	5	House	\$1,950,000	29 Mar 2025
	18 Finlayson St Doncaster	3	House	\$1,410,000	29 Mar 2025
	6/32 Ballamore Cr Doncaster	2	Unit	\$630,000	29 Mar 2025
	615/101 Tram Rd Doncaster	1	Apartment	\$300,000	28 Mar 2025
	807/101 Tram Rd Doncaster	2	Apartment	\$485,000	28 Mar 2025
	4004/2 Sovereign Point Ct Doncaster	2	Apartment	\$700,000	26 Mar 2025
	7 Kelly St Doncaster	3	House	\$1,350,000	26 Mar 2025
	50 Whittens La Doncaster	4	House	\$1,540,000	22 Mar 2025
	12 Walker St Doncaster	3	House	\$1,540,000	22 Mar 2025
	2/798 Elgar Rd Doncaster	0	Unit	\$815,000	22 Mar 2025
	11/1 Pettys La Doncaster	2	Apartment	\$601,000	20 Mar 2025

Sold Properties^{*}

Address		Bedrooms	Туре	Price	Sold
	33 Massey St Doncaster	4	House	\$998,000	20 Mar 2025
	421/632 Doncaster Rd Doncaster	2	Unit	\$595,000	20 Mar 2025
	32 Brendan Av Doncaster	4	House	\$1,398,888	17 Mar 2025
	8 Robyn St Doncaster	4	House	\$1,500,000	15 Mar 2025
	50 Boyd St Doncaster	3	House	\$1,280,000	15 Mar 2025
	67 Finlayson St Doncaster	3	House	\$1,435,000	15 Mar 2025
	26 Studley St Doncaster	3	House	\$1,310,000	14 Mar 2025
	G01/5 Sovereign Point Ct Doncaster	2	Apartment	\$620,000	13 Mar 2025
	21 Thiele St DONCASTER	4	Townhouse	\$1,385,000	13 Mar 2025
	504/642 Doncaster Rd Doncaster	2	Apartment	\$515,000	12 Mar 2025
	2/10 Clay Dr Doncaster	4	Townhouse	\$1,072,000	08 Mar 2025
	21 Ambrose St Doncaster	4	House	\$1,420,000	07 Mar 2025

T

Sold Properties^{*}

Address		Bedrooms	Туре	Price	Sold
	17 Bayley Gr Doncaster	2	House	\$988,000	05 Mar 2025
	1/27 Tullamore Av Doncaster	4	Townhouse	\$1,280,000	01 Mar 2025
	193 George St Doncaster	5	House	\$1,330,000	01 Mar 2025
	61 Ayr St Doncaster	3	House	\$1,301,000	01 Mar 2025
	5 Dunoon St Doncaster	4	House	\$1,381,000	01 Mar 2025
	175 High St Doncaster	3	House	\$1,148,000	01 Mar 2025
	27 Boyd St DONCASTER	4	House	\$1,100,000	01 Mar 2025
	15 Davis St Doncaster	5	House	\$1,599,000	01 Mar 2025
i gel	23 Cantala Dr Doncaster	5	House	\$1,660,000	28 Feb 2025
	11 Koolkuna Av Doncaster	4	House	\$1,720,000	27 Feb 2025
ALL AND A	201/330 Manningham Rd Doncaster	2	Apartment	\$541,000	27 Feb 2025
	3 Para Ct Doncaster	4	House	\$1,865,000	27 Feb 2025



Doncaster Office Level 1/1006 Doncaster Road, Doncaster 03 8841 4888

jelliscraig.com.au

Data is current as of PDF generation date 01/04/2025

* Updated Quarterly for the past 12 months

^ Updated daily for the past quarter

~ Updated daily: 33 recent results.

This publication contains data, analytics, statistics and other information supplied by PROPERTYDATAONLINE PTY LTD (PropertyData). The data provided in this publication is of a general nature and should not be construed as specific advice or relied upon in lieu of appropriate professional advice.

PropertyData relies upon data supplied by third parties and while the data is checked and reviewed, PropertyData does not warrant the accuracy or completeness of the information to the full extent permitted by the law and excludes all loss or damage howsoever arising (including through negligence) in connection with the data supplied by PropertyData. The State of Victoria owns the copyright in the Property Sales Data and reproduction of that data in any way without the consent of the State of Victoria will constitute a breach of the Copyright Act 1968 (cth). The State of Victoria does not warrant the accuracy or completeness of the Property Sales Data and any person using or relying upon such information does so on the basis that the State of Victoria accepts no responsibility or liability whatsoever for any errors, faults, defects or omissions in the information supplied.