Jellis Craig



Suburb Report

Know your neighbourhood.



Property Prices

Median House Price

Median Unit Price

Median

Quarterly Price Change

Median

Quarterly Price Change

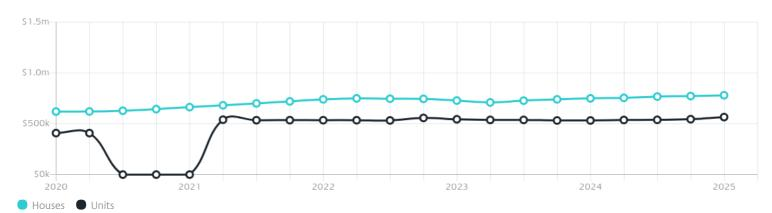
\$780k

0.97% ↑

\$566k

3.76% ↑

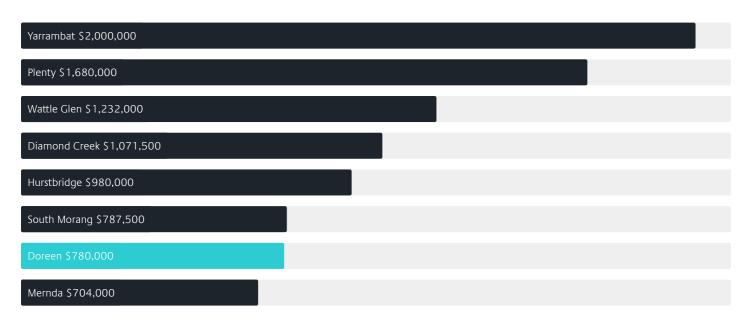
Quarterly Price Change





Surrounding Suburbs

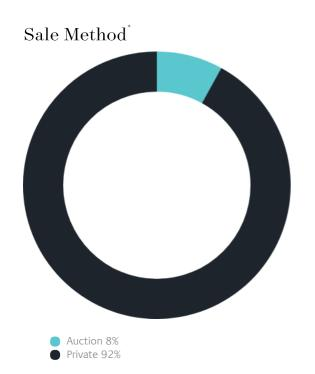
Median House Sale Price



Median Unit Sale Price



Sales Snapshot



Auction Clearance Rate

72.73%

Median Days on Market

24 days

Average Hold Period*

5.1 years

Insights

Dwelling Type

● Houses 95% ● Units 5%

Ownership

Owned Outright 20% Mortgaged 61% Rented 19%

Population [^]

27,122

Median Asking Rent per week*

\$560

Population Growth

27.35%

Rental Yield*

3.72%

Median Age[^]

33 years

Median Household Size

3 people

Sold Properties

Discover a snapshot of the most recent results for this suburb, to view the full 12 months of sales history, please go to jelliscraig.com.au/suburbinsights

| Address | | Bedrooms | Туре | Price | Sold |
|-----------|--------------------------------|----------|-------|-------------|-------------|
| groun. | 9 Sunlander Way Doreen | 3 | House | \$687,500 | 27 Apr 2025 |
| To a long | 19 Aria Ct Doreen | 3 | House | \$775,000 | 24 Apr 2025 |
| | 5 Adlinga Way Doreen | 4 | House | \$847,000 | 23 Apr 2025 |
| | 21 Cantera Av Doreen | 4 | House | \$698,000 | 23 Apr 2025 |
| | 31 Windermere Pde Doreen | 3 | House | \$685,000 | 22 Apr 2025 |
| | 2 Keys St Doreen | 4 | House | \$885,000 | 17 Apr 2025 |
| | 11 Dendron Ct Doreen | 4 | House | \$932,500 | 17 Apr 2025 |
| | 26 Byre St Doreen | 4 | House | \$670,000 | 16 Apr 2025 |
| | 46 Elation Blvd Doreen | 4 | House | \$847,500 | 15 Apr 2025 |
| t to I I | 18 Gallivant Dr Doreen | 3 | House | \$705,000 | 15 Apr 2025 |
| | 14 Journey Av Doreen | 4 | House | \$810,000 | 15 Apr 2025 |
| | 253 Painted Hills Rd Doreen | 4 | House | \$1,000,000 | 14 Apr 2025 |

Sold Properties

| Address | | Bedrooms | Туре | Price | Sold |
|---------|---------------------------------|----------|-------|-------------|-------------|
| | 49 Elation Blvd Doreen | 3 | House | \$725,000 | 14 Apr 2025 |
| | 26 Thernholme Cr Doreen | 4 | House | \$812,000 | 14 Apr 2025 |
| | 22 Vantage Point Blvd Doreen | 4 | House | \$920,000 | 14 Apr 2025 |
| | 7 Patton St Doreen | 3 | House | \$733,000 | 11 Apr 2025 |
| | 9 Impulse Av Doreen | 3 | House | \$691,500 | 11 Apr 2025 |
| | 7 Independence Blvd Doreen | 4 | House | \$735,000 | 11 Apr 2025 |
| | 56 Kempen Rd Doreen | 3 | House | \$720,000 | 10 Apr 2025 |
| | 24 Lythrum St Doreen | 4 | House | \$736,000 | 10 Apr 2025 |
| | 12 Preserve Cirt Doreen | 4 | House | \$987,000 | 09 Apr 2025 |
| | 17 Cathedral Rise Doreen | 4 | House | \$2,000,000 | 09 Apr 2025 |
| | 3 Shorthorn Cr DOREEN | 3 | House | \$750,000 | 08 Apr 2025 |
| | 20 Echelon Rd Doreen | 4 | House | \$705,000 | 05 Apr 2025 |

Sold Properties²

| Address | | Bedrooms | Туре | Price | Sold |
|---|------------------------------|----------|-------|-------------|-------------|
| | 13 Ferlie Pl Doreen | 3 | House | \$665,000 | 03 Apr 2025 |
| | 21 Spirit Av Doreen | 3 | House | \$785,500 | 02 Apr 2025 |
| | 23 Outback Dr Doreen | 4 | House | \$744,000 | 01 Apr 2025 |
| | 25 Nesci St Doreen | 4 | House | \$771,100 | 31 Mar 2025 |
| II PARO | 21 Tara Valley Cr DOREEN | 4 | House | \$1,030,000 | 31 Mar 2025 |
| A TELEVISION OF THE PERSON OF | 7 Peterborough Dr Doreen | 3 | House | \$635,000 | 30 Mar 2025 |
| | 3 Outback Dr Doreen | 4 | House | \$780,000 | 29 Mar 2025 |
| | 1 Burssi Cirt Doreen | 3 | House | \$590,000 | 27 Mar 2025 |
| - And T | 19 Resolution Cirt Doreen | 5 | House | \$950,000 | 27 Mar 2025 |
| | 95 Fortress Rd Doreen | 4 | House | \$812,500 | 26 Mar 2025 |
| | 25 Coolibah St Doreen | 4 | House | \$710,000 | 26 Mar 2025 |
| | 9 Isidore Dr Doreen | 3 | House | \$740,000 | 26 Mar 2025 |



Eltham Office 1022 Main Road, Eltham 03 9431 1222

jelliscraig.com.au

Data is current as of PDF generation date 01/05/2025

- * Updated Quarterly for the past 12 months
- ^ Updated daily for the past quarter
- ~ Updated daily: 33 recent results.

This publication contains data, analytics, statistics and other information supplied by PROPERTYDATAONLINE PTY LTD (PropertyData). The data provided in this publication is of a general nature and should not be construed as specific advice or relied upon in lieu of appropriate professional advice.

PropertyData relies upon data supplied by third parties and while the data is checked and reviewed, PropertyData does not warrant the accuracy or completeness of the information to the full extent permitted by the law and excludes all loss or damage howsoever arising (including through negligence) in connection with the data supplied by PropertyData. The State of Victoria owns the copyright in the Property Sales Data and reproduction of that data in any way without the consent of the State of Victoria will constitute a breach of the Copyright Act 1968 (cth). The State of Victoria does not warrant the accuracy or completeness of the Property Sales Data and any person using or relying upon such information does so on the basis that the State of Victoria accepts no responsibility or liability whatsoever for any errors, faults, defects or omissions in the information supplied.