

ESSENDON NORTH

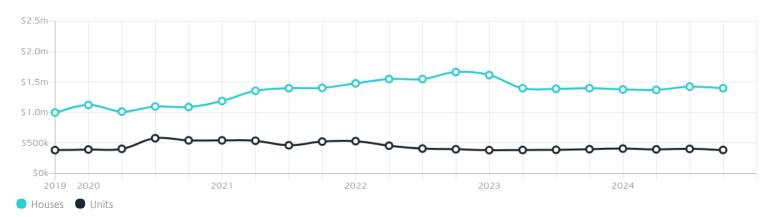
Suburb Report


Know your neighbourhood.

Property Prices

Median House Price		Median Unit Price [*]		
Median	Quarterly Price Change	Median	Quarterly Price Change	
\$1.40m	-1.75%↓	\$388k	-4 . 32%↓	

Quarterly Price Change^{*}





Surrounding Suburbs

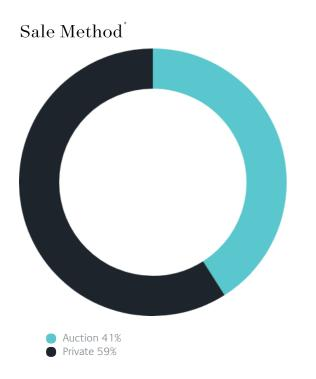
${\rm Median\ House\ Sale\ Price}^{^{*}}$

Aberfeldie \$1,950,000
Essendon \$1,787,500
Strathmore \$1,730,000
Moonee Ponds \$1,525,000
Essendon West \$1,438,000
Essendon North \$1,400,000
Pascoe Vale South \$1,222,500
Pascoe Vale \$1,050,000
Strathmore Heights \$972,500
Fawkner \$780,000

${\rm Median}\ {\rm Unit}\ {\rm Sale}\ {\rm Price}^{^*}$

Aberfeldie \$775,000	
Strathmore \$760,000	
Pascoe Vale South \$682,250	
Pascoe Vale \$646,250	
Fawkner \$602,500	
Moonee Ponds \$580,000	
Essendon \$550,000	
Essendon North \$387,500	

Sales Snapshot



Auction Clearance Rate^{*} 77.78%

Median Days on Market

34 days

 $Average \ Hold \ Period^*$

6.0 years

Insights

Dwelling Type [^] Houses 31% Units 69%	Ownership Owned Outright 29% Mortgaged 28% Rented 44%
Population	Median Asking Rent per week [*]
3,071	\$550
Population Growth	Rental Yield [*]
2.81%	2.01%
Median Age [^]	${\rm Median\ Household\ Size}^{}$
38 years	2.1 people

Sold Properties[~]

Discover a snapshot of the most recent results for this suburb, to view the full 12 months of sales history, please go to jelliscraig.com.au/suburbinsights

Address		Bedrooms	Туре	Price	Sold
Pitan	221/2 Gillies St Essendon North	1	Apartment	\$338,000	26 Feb 2025
	303/294 Keilor Rd Essendon North	2	Apartment	\$557,500	21 Feb 2025
	5/18 Gillies St Essendon North	2	Apartment	\$375,000	21 Feb 2025
	58 Kerferd St Essendon North	3	House	\$1,105,000	30 Jan 2025
H	101/1c Berry St Essendon North	2	Apartment	\$400,000	30 Jan 2025
	3 Service St Essendon North	3	House	\$1,260,000	28 Jan 2025
	210/110 Keilor Rd Essendon North	1	Apartment	\$324,990	16 Jan 2025
	133/2 Gillies St Essendon North	2	Apartment	\$386,000	06 Jan 2025
	212/76 Keilor Rd ESSENDON NORTH	2	Flat/Unit/Apartment	\$385,000	28 Dec 2024
	71 Bulla Rd Essendon North	3	House	\$890,000	19 Dec 2024
	16 Treadwell Rd Essendon North	3	House	\$1,212,000	14 Dec 2024
	8/100 Keilor Rd Essendon North	2	Flat/Unit/Apartment	\$380,000	05 Dec 2024

Sold Properties[~]

Address		Bedrooms	Туре	Price	Sold
	1/60 Keilor Rd Essendon North	2	Apartment	\$405,000	05 Dec 2024
	7a Cowper St Essendon North	4	House	\$1,820,000	05 Dec 2024
	202/110 Keilor Rd Essendon North	2	Flat/Unit/Apartment	\$400,000	04 Dec 2024
	55/100 Keilor Rd Essendon North	1	Apartment	\$318,000	25 Nov 2024
	67/100 Keilor Rd Essendon North	2	Apartment	\$370,000	25 Nov 2024
	202/76 Keilor Rd Essendon North	2	Apartment	\$370,000	24 Nov 2024
	22/100 Keilor Rd Essendon North	2	Unit	\$365,000	22 Nov 2024
	16 Salisbury St ESSENDON NORTH	2	House	\$920,000	18 Nov 2024
	104/76 Keilor Rd ESSENDON NORTH	2	Apartment	\$360,000	15 Nov 2024
	2/2 Berry St Essendon North	1	Flat	\$252,000	14 Nov 2024
	4/37 Bulla Rd Essendon North	2	Townhouse	\$780,000	12 Nov 2024
·	15/2 Berry St Essendon North	1	Flat/Unit/Apartment	\$325,000	07 Nov 2024

Sold Properties[~]

Address		Bedrooms	Туре	Price	Sold
	36 Royal Av Essendon North	8	House	\$1,760,000	30 Oct 2024
	29 Renown St ESSENDON NORTH	3	Villa	\$962,000	26 Oct 2024
	7/4 Prince St Essendon North	1	Unit	\$298,000	23 Oct 2024
	12 Orange Gr Essendon North	3	House	\$1,350,000	19 Oct 2024
	3/9 Grace St Essendon North	3	Townhouse	\$800,000	16 Oct 2024
	327/2 Gillies St Essendon North	1	Flat/Unit/Apartment	\$345,000	15 Oct 2024
	73/100 Keilor Rd Essendon North	1	Unit	\$255,000	12 Oct 2024
	16/3 Royal Av Essendon North	1	Unit	\$276,000	10 Oct 2024
	205/76 Keilor Rd Essendon North	2	Apartment	\$425,000	07 Oct 2024
	31a Renown St Essendon North	3	Villa	\$950,000	05 Oct 2024
	1/222 Keilor Rd Essendon North	2	Apartment	\$535,000	02 Oct 2024
	304/76 Keilor Rd Essendon North	2	Apartment	\$370,000	02 Oct 2024



Moonee Valley Office Level 1, 1070 Mt Alexander Road, Essendon 03 9379 2000

jelliscraig.com.au

Data is current as of PDF generation date 01/03/2025

* Updated Quarterly for the past 12 months

^ Updated daily for the past quarter

~ Updated daily: 33 recent results.

This publication contains data, analytics, statistics and other information supplied by PROPERTYDATAONLINE PTY LTD (PropertyData). The data provided in this publication is of a general nature and should not be construed as specific advice or relied upon in lieu of appropriate professional advice.

PropertyData relies upon data supplied by third parties and while the data is checked and reviewed, PropertyData does not warrant the accuracy or completeness of the information to the full extent permitted by the law and excludes all loss or damage howsoever arising (including through negligence) in connection with the data supplied by PropertyData. The State of Victoria owns the copyright in the Property Sales Data and reproduction of that data in any way without the consent of the State of Victoria will constitute a breach of the Copyright Act 1968 (cth). The State of Victoria does not warrant the accuracy or completeness of the Property Sales Data and any person using or relying upon such information does so on the basis that the State of Victoria accepts no responsibility or liability whatsoever for any errors, faults, defects or omissions in the information supplied.