

ESSENDON

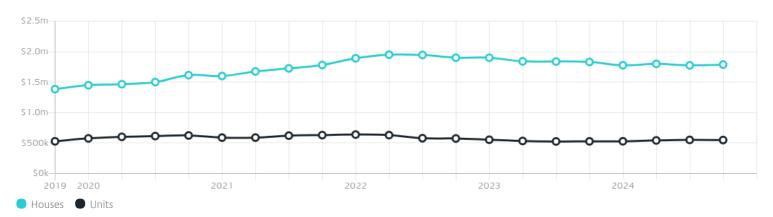
Suburb Report


# Know your neighbourhood.

# Property Prices

Median House Price		Median Unit Price		
Median	Quarterly Price Change	Median	Quarterly Price Change	
\$1.79m	0.70%	\$550k	-0.45%	

#### Quarterly Price Change<sup>\*</sup>





## Surrounding Suburbs

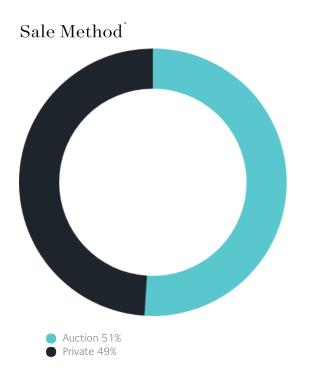
#### $Median \ House \ Sale \ Price^{^*}$

Aberfeldie \$1,950,000		
Essendon \$1,787,500		
Strathmore \$1,730,000		
Travancore \$1,718,500		
Moonee Ponds \$1,525,000		
Essendon West \$1,438,000		
Essendon North \$1,400,000		
Ascot Vale \$1,368,000		
Strathmore Heights \$972,500		
Fawkner \$780,000		

#### ${\rm Median}\ {\rm Unit}\ {\rm Sale}\ {\rm Price}^{^*}$

Aberfeldie \$775,000
Strathmore \$760,000
Fawkner \$602,500
Moonee Ponds \$580,000
Essendon \$550,000
Ascot Vale \$527,500
Essendon North \$387,500
Travancore \$370,000

### Sales Snapshot



Auction Clearance Rate  $^{*}$  74.6%

Median Days on Market

32 days

Average Hold Period<sup>\*</sup> 7.7 years

Insights

Dwelling Type <sup>^</sup> Houses 47% Units 53%	Ownership <sup>^</sup> Owned Outright 35% Mortgaged 32% Rented 33%
Population $$ 21,240	Median Asking Rent per week $ angle$
Population Growth <sup>^</sup> 3.13%	Rental Yield $2.04\%$
Median Age <sup>^</sup> 39 years	Median Household Size $^{}$ 2.4 people

## Sold Properties<sup>~</sup>

### Discover a snapshot of the most recent results for this suburb, to view the full 12 months of sales history, please go to jelliscraig.com.au/suburbinsights

Address		Bedrooms	Туре	Price	Sold
	62 Elder Pde Essendon	4	House	\$1,800,000	23 Jan 2025
	5/899 Mt Alexander Rd Essendon	3	Townhouse	\$955,000	21 Jan 2025
	1/10 Schofield St Essendon	3	Unit	\$870,000	17 Jan 2025
	5/119 Buckley St Essendon	1	Apartment	\$347,000	13 Jan 2025
	215/1044-1046 Mt Alexander Rd Essendon	2	Apartment	\$412,000	06 Jan 2025
	401/1005 Mt Alexander Rd Essendon	1	Apartment	\$340,000	24 Dec 2024
	118/1050 Mt Alexander Rd Essendon	2	Apartment	\$497,000	22 Dec 2024
T- HARRING	11/297 Pascoe Vale Rd Essendon	1	Apartment	\$333,000	20 Dec 2024
	4/17 Nimmo St Essendon	2	Unit	\$545,000	19 Dec 2024
	1/5 Thistle St Essendon	1	Unit	\$397,000	19 Dec 2024
	8/297 Pascoe Vale Rd Essendon	1	Apartment	\$335,000	17 Dec 2024
	8 Forrester St ESSENDON	4	House	\$1,240,000	17 Dec 2024

## Sold Properties<sup>\*</sup>

Address		Bedrooms	Туре	Price	Sold
	20/82 Raleigh St Essendon	2	Apartment	\$490,000	16 Dec 2024
	22 Woolley St Essendon	4	House	\$2,701,000	14 Dec 2024
	6/119 Buckley St Essendon	2	Apartment	\$790,000	14 Dec 2024
	5a Spencer St Essendon	4	House	\$1,250,000	14 Dec 2024
	5/78 Richardson St Essendon	2	Apartment	\$525,000	14 Dec 2024
	3/15 Woodvale Cl Essendon	2	Apartment	\$392,500	11 Dec 2024
	109/1005 Mt Alexander Rd Essendon	1	Apartment	\$350,000	10 Dec 2024
	109/316 Pascoe Vale Rd Essendon	2	Flat/Unit/Apartment	\$410,000	09 Dec 2024
	2/157 Bradshaw St Essendon	3	Unit	\$931,000	07 Dec 2024
Sold	95 Market St Essendon	2	House	\$699,000	07 Dec 2024
	66 Mcpherson St Essendon	3	House	\$1,205,000	07 Dec 2024
	2/77 Tennyson St Essendon	2	Villa	\$769,000	06 Dec 2024

## Sold Properties<sup>\*</sup>

Address		Bedrooms	Туре	Price	Sold
	39 Nimmo St Essendon	3	House	\$2,200,000	06 Dec 2024
	9/14 Raleigh St Essendon	2	Unit	\$580,000	06 Dec 2024
	4/19 Ogilvie St Essendon	2	Unit	\$700,000	05 Dec 2024
	124 Cooper St Essendon	3	House	\$1,200,000	04 Dec 2024
A AN	8/338 Pascoe Vale Rd Essendon	2	Townhouse	\$710,000	04 Dec 2024
	16/82 Richardson St Essendon	3	Townhouse	\$800,000	04 Dec 2024
and the second s	86 Forrester St Essendon	3	House	\$1,015,000	03 Dec 2024
	2/16 Winifred St Essendon	2	Apartment	\$485,000	03 Dec 2024
	1/60 Brewster St Essendon	1	Flat	\$425,000	03 Dec 2024
Compression of the second second second	172 Ogilvie St Essendon	6	House	\$2,200,000	03 Dec 2024
	8/7 Willow St Essendon	2	Flat/Unit/Apartment	\$490,000	02 Dec 2024
	10/7 Willow St Essendon	2	Apartment	\$490,000	02 Dec 2024



Moonee Valley Office Level 1, 1070 Mt Alexander Road, Essendon 03 9379 2000

jelliscraig.com.au

Data is current as of PDF generation date 01/02/2025

\* Updated Quarterly for the past 12 months

^ Updated daily for the past quarter

~ Updated daily: 33 recent results.

This publication contains data, analytics, statistics and other information supplied by PROPERTYDATAONLINE PTY LTD (PropertyData). The data provided in this publication is of a general nature and should not be construed as specific advice or relied upon in lieu of appropriate professional advice.

PropertyData relies upon data supplied by third parties and while the data is checked and reviewed, PropertyData does not warrant the accuracy or completeness of the information to the full extent permitted by the law and excludes all loss or damage howsoever arising (including through negligence) in connection with the data supplied by PropertyData. The State of Victoria owns the copyright in the Property Sales Data and reproduction of that data in any way without the consent of the State of Victoria will constitute a breach of the Copyright Act 1968 (cth). The State of Victoria does not warrant the accuracy or completeness of the Property Sales Data and any person using or relying upon such information does so on the basis that the State of Victoria accepts no responsibility or liability whatsoever for any errors, faults, defects or omissions in the information supplied.