

FAIRFIELD

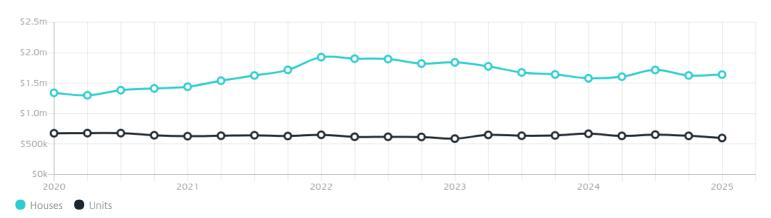
Suburb Report


Know your neighbourhood.

Property Prices

| Median House Price | | Median Unit Price | Median Unit Price | | |
|--------------------|------------------------|-------------------|------------------------|--|--|
| Median | Quarterly Price Change | Median | Quarterly Price Change | | |
| \$1.64m | 0.89% | \$600k | -5.51%↓ | | |

Quarterly Price Change^{*}





Surrounding Suburbs

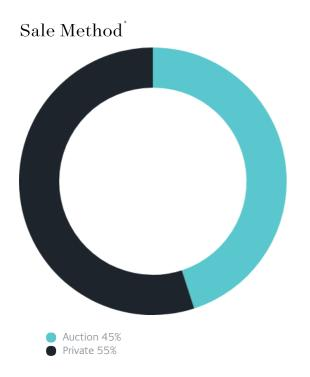
$Median \ House \ Sale \ Price^{^*}$

| Kew \$2,760,000 | | |
|--------------------------|--|--|
| Ivanhoe East \$2,400,000 | | |
| Balwyn North \$2,288,000 | | |
| Kew East \$2,150,000 | | |
| Alphington \$2,070,000 | | |
| Ivanhoe \$1,820,000 | | |
| Fairfield \$1,640,000 | | |
| Northcote \$1,605,000 | | |
| Thornbury \$1,455,000 | | |
| Abbotsford \$1,240,000 | | |

Median Unit Sale $\operatorname{Price}^{^*}$

| Ivanhoe East \$1,245,000 |
|--------------------------|
| Balwyn North \$1,200,000 |
| Kew \$780,000 |
| Kew East \$777,750 |
| Ivanhoe \$730,000 |
| Alphington \$723,350 |
| Northcote \$661,000 |
| Fairfield \$600,000 |
| Thornbury \$572,000 |

Sales Snapshot



Auction Clearance Rate * 78.95%

 $Median \ Days \ on \ Market^{\hat{}}$

24 days

Average Hold Period^{*} 7.3 years

Insights

| Dwelling Type [^] | Ownership [^] |
|--|---|
| Houses 44% • Units 56% | Owned Outright 31% Mortgaged 30% Rented 38% |
| Population $$ 6,535 | Median Asking Rent per week $ angle$ |
| Population Growth [^] -0.35% | Rental Yield 2.4% |
| Median Age [^] | Median Household Size [^] |
| 37 years | 2.2 people |

Sold Properties[~]

Discover a snapshot of the most recent results for this suburb, to view the full 12 months of sales history, please go to jelliscraig.com.au/suburbinsights

| Address | | Bedrooms | Туре | Price | Sold |
|---------|-----------------------------------|----------|------------------|-------------|-------------|
| | 51/262 Heidelberg Rd Fairfield | 2 | Apartment | \$820,000 | 12 Apr 2025 |
| | 102/57 Station St Fairfield | 2 | Apartment | \$610,000 | 04 Apr 2025 |
| | 168 Gillies St Fairfield | 3 | House | \$2,380,000 | 04 Apr 2025 |
| | 23 Gordon St Fairfield | 2 | House | \$1,855,000 | 29 Mar 2025 |
| | 2/19 Rathmines St FAIRFIELD | 2 | Apartment | \$630,000 | 26 Mar 2025 |
| | 2/115 Gillies St FAIRFIELD | 2 | Apartment | \$655,000 | 26 Mar 2025 |
| | 310/44 Gillies St Fairfield | 2 | Apartment | \$600,000 | 25 Mar 2025 |
| | 314/44 Gillies St Fairfield | 1 | Apartment | \$452,700 | 22 Mar 2025 |
| | 203 Arthur St FAIRFIELD | 3 | House | \$1,430,000 | 18 Mar 2025 |
| | 204 Station St Fairfield | 2 | House | \$1,084,000 | 17 Mar 2025 |
| | 10/11 Rathmines St Fairfield | 1 | Unit | \$335,000 | 15 Mar 2025 |
| | 4/94 Gillies St Fairfield | 1 | Strata Unit/Flat | \$463,500 | 12 Mar 2025 |

Sold Properties^{*}

| Address | | Bedrooms | Туре | Price | Sold |
|---------|----------------------------------|----------|---------------------------------|-------------|-------------|
| | 118/44 Gillies St Fairfield | 2 | Apartment | \$525,000 | 12 Mar 2025 |
| | 1/26 Rushall St Fairfield | 2 | Strata Flat - Single OYO Flat | \$540,000 | 11 Mar 2025 |
| | 4/208 Arthur St Fairfield | 2 | Townhouse | \$770,000 | 11 Mar 2025 |
| | 14 Fairfield Rd Fairfield | 4 | House | \$1,320,000 | 08 Mar 2025 |
| | 6/272 Heidelberg Rd Fairfield | 2 | Subdivided Unit/Villa/Townhouse | \$700,000 | 27 Feb 2025 |
| | 185 Rathmines St Fairfield | 3 | House | \$1,517,500 | 22 Feb 2025 |
| | 91 Gillies St Fairfield | 3 | House | \$1,640,000 | 22 Feb 2025 |
| | 251 Rathmines St Fairfield | 3 | House | \$2,110,000 | 22 Feb 2025 |
| | 5 Separation St Fairfield | 5 | House | \$1,100,000 | 21 Feb 2025 |
| | 4/17 Austin St Fairfield | 4 | Townhouse | \$1,475,000 | 17 Feb 2025 |
| | 1/92 Perry St Fairfield | 1 | Strata Unit/Flat | \$339,999 | 15 Feb 2025 |
| | 3/30 Rathmines St Fairfield | 1 | Strata Flat - Single OYO Flat | \$428,000 | 14 Feb 2025 |

Lines 1

Sold Properties^{*}

| Address | | Bedrooms | Туре | Price | Sold |
|---------|----------------------------------|----------|------------------|-------------|-------------|
| | 3/17 Austin St Fairfield | 4 | Townhouse | \$1,548,000 | 13 Feb 2025 |
| | 12 Langridge St Fairfield | 4 | House | \$2,452,000 | 12 Feb 2025 |
| | 105/57 Station St Fairfield | 2 | Unit | \$645,000 | 07 Feb 2025 |
| | 217 Station St Fairfield | 3 | House | \$1,302,000 | 30 Jan 2025 |
| | 6/6 Arthur St Fairfield | 1 | Unit | \$420,000 | 24 Jan 2025 |
| | Arthur St Fairfield | 1 | Strata Unit/Flat | \$420,000 | 24 Jan 2025 |
| | 2 Mitchell St Fairfield | 3 | House | \$1,400,000 | 06 Jan 2025 |
| | 10/172 Rathmines St Fairfield | 2 | Apartment | \$412,000 | 19 Dec 2024 |
| | 6/228 Rathmines St Fairfield | 2 | Strata Unit/Flat | \$335,000 | 16 Dec 2024 |
| | 9/58 Gillies St Fairfield | 1 | Apartment | \$320,000 | 11 Dec 2024 |
| | 3/134 Rathmines St Fairfield | 2 | Apartment | \$550,000 | 10 Dec 2024 |
| | 5/35 Grange Rd Fairfield | 1 | Apartment | \$335,000 | 09 Dec 2024 |



Fitzroy Office 189 Johnston Street, Fitzroy 03 8415 6100

jelliscraig.com.au

Data is current as of PDF generation date 01/05/2025

* Updated Quarterly for the past 12 months

^ Updated daily for the past quarter

~ Updated daily: 33 recent results.

This publication contains data, analytics, statistics and other information supplied by PROPERTYDATAONLINE PTY LTD (PropertyData). The data provided in this publication is of a general nature and should not be construed as specific advice or relied upon in lieu of appropriate professional advice.

PropertyData relies upon data supplied by third parties and while the data is checked and reviewed, PropertyData does not warrant the accuracy or completeness of the information to the full extent permitted by the law and excludes all loss or damage howsoever arising (including through negligence) in connection with the data supplied by PropertyData. The State of Victoria owns the copyright in the Property Sales Data and reproduction of that data in any way without the consent of the State of Victoria will constitute a breach of the Copyright Act 1968 (cth). The State of Victoria does not warrant the accuracy or completeness of the Property Sales Data and any person using or relying upon such information does so on the basis that the State of Victoria accepts no responsibility or liability whatsoever for any errors, faults, defects or omissions in the information supplied.