

FITZROY NORTH

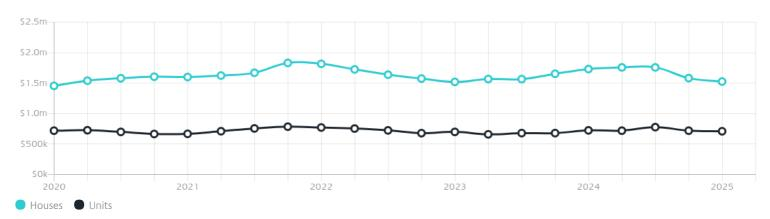
Suburb Report


Know your neighbourhood.

Property Prices

Median House Price		Median Unit Price	Median Unit Price [*]		
Median	Quarterly Price Change	Median	Quarterly Price Change		
\$1.53m	-3.63%↓	\$710k	-1.38%↓		

Quarterly Price Change^{*}





Surrounding Suburbs

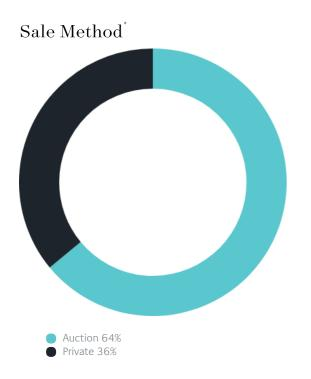
$Median \ House \ Sale \ Price^{^*}$

East Melbourne \$3,550,000		
Fitzroy \$1,700,000		
Carlton North \$1,680,000		
Princes Hill \$1,677,500		
Clifton Hill \$1,625,000		
Northcote \$1,605,000		
Fitzroy North \$1,525,000		
Carlton \$1,370,000		
Abbotsford \$1,240,000		
Collingwood \$1,175,000		

Median Unit Sale $\operatorname{Price}^{^*}$

Clifton Hill \$872,500	
Fitzroy \$790,000	
East Melbourne \$784,500	
Carlton North \$730,000	
Fitzroy North \$720,000	
Northcote \$661,000	
Collingwood \$631,000	
Carlton \$509,500	

Sales Snapshot



Auction Clearance Rate * 78.05%

 $Median \ Days \ on \ Market^{\hat{}}$

24 days

Average Hold Period^{*}

7.9 years

Insights

Dwelling Type [^] Houses 14% Units 86%	Ownership [^] Owned Outright 29% • Mortgaged 25% • Rented 46%
Population	Median Asking Rent per week
12,781	\$850
$Population \ Growth^{}$	Rental Yield [*]
3.58%	2.36%
Median Age [^]	Median Household Size
36 years	2.2 people

Sold Properties[~]

Discover a snapshot of the most recent results for this suburb, to view the full 12 months of sales history, please go to jelliscraig.com.au/suburbinsights

Address		Bedrooms	Туре	Price	Sold
	319/4 Bik La Fitzroy North	2	Apartment	\$410,000	30 Apr 2025
	110/245 Queens Pde Fitzroy North	2	Apartment	\$513,000	16 Apr 2025
	33 Egremont St Fitzroy North	4	House	\$1,685,000	12 Apr 2025
CONTURNED OF	5/14 Brennand St Fitzroy North	1	Unit	\$418,000	11 Apr 2025
	14 Michael St Fitzroy North	3	House	\$1,950,000	10 Apr 2025
	10/8 Bennett St Fitzroy North	1	Apartment	\$445,000	08 Apr 2025
	87/682 Nicholson St Fitzroy North	2	Apartment	\$761,000	07 Apr 2025
	5/497 Napier St Fitzroy North	3	House	\$1,475,000	05 Apr 2025
	86 Newry St FITZROY NORTH	3	House	\$1,365,000	05 Apr 2025
	66 Birkenhead St Fitzroy North	1	House	\$1,230,000	05 Apr 2025
	G9/26 Nicholson St Fitzroy North	3	Townhouse	\$1,170,000	05 Apr 2025
	28 Rae St Fitzroy North	2	House	\$1,275,000	03 Apr 2025

Sold Properties^{*}

Address		Bedrooms	Туре	Price	Sold
	69 Queens Pde Fitzroy North	4	House	\$1,690,000	28 Mar 2025
	8/30 Nicholson St Fitzroy North	2	Townhouse	\$876,000	26 Mar 2025
	236 Barkly St Fitzroy North	2	House	\$1,080,000	25 Mar 2025
	10 White St Fitzroy North	3	House	\$1,840,000	22 Mar 2025
	71 Taplin St Fitzroy North	3	Townhouse	\$1,500,000	22 Mar 2025
	129/4 Bik La Fitzroy North	2	Apartment	\$745,000	21 Mar 2025
	14 Liverpool St Fitzroy North	4	House	\$2,410,000	21 Mar 2025
	4 Reid St Fitzroy North	3	Townhouse	\$1,065,000	15 Mar 2025
	31 Coleman St Fitzroy North	2	House	\$1,259,000	15 Mar 2025
	212 Rae St Fitzroy North	2	House	\$1,330,000	14 Mar 2025
	116/4 Bik La Fitzroy North	1	Subdivided Unit/Villa/Townhouse	\$325,000	13 Mar 2025
	80 Queens Pde Fitzroy North	3	House	\$1,950,000	12 Mar 2025

Sold Properties^{*}

Address		Bedrooms	Туре	Price	Sold
	23/6 Reid St Fitzroy North	2	Townhouse (Conjoined)	\$1,055,000	03 Mar 2025
	851 Brunswick St.N Fitzroy North	3	House	\$2,425,000	01 Mar 2025
	851 Brunswick St Fitzroy North	3	House	\$2,425,000	01 Mar 2025
	505/11 Reid St Fitzroy North	2	Apartment	\$750,000	01 Mar 2025
	617 Brunswick St FITZROY NORTH	4	House	\$1,720,000	01 Mar 2025
	4 Railway St Fitzroy North	2	House	\$1,300,000	01 Mar 2025
	202/463 Brunswick St Fitzroy North	1	Apartment	\$350,000	26 Feb 2025
Sold	205/463 Brunswick St Fitzroy North	2	Apartment	\$505,000	24 Feb 2025
	2/137 Mckean St Fitzroy North	2	Unit	\$1,120,000	22 Feb 2025
	859 Brunswick St.N Fitzroy North	5	House	\$3,520,000	22 Feb 2025
	150 Holden St Fitzroy North	2	House	\$867,000	22 Feb 2025
	3 White St Fitzroy North	3	House	\$1,750,000	22 Feb 2025



Fitzroy Office 189 Johnston Street, Fitzroy 03 8415 6100

jelliscraig.com.au

Data is current as of PDF generation date 01/05/2025

* Updated Quarterly for the past 12 months

^ Updated daily for the past quarter

~ Updated daily: 33 recent results.

This publication contains data, analytics, statistics and other information supplied by PROPERTYDATAONLINE PTY LTD (PropertyData). The data provided in this publication is of a general nature and should not be construed as specific advice or relied upon in lieu of appropriate professional advice.

PropertyData relies upon data supplied by third parties and while the data is checked and reviewed, PropertyData does not warrant the accuracy or completeness of the information to the full extent permitted by the law and excludes all loss or damage howsoever arising (including through negligence) in connection with the data supplied by PropertyData. The State of Victoria owns the copyright in the Property Sales Data and reproduction of that data in any way without the consent of the State of Victoria will constitute a breach of the Copyright Act 1968 (cth). The State of Victoria does not warrant the accuracy or completeness of the Property Sales Data and any person using or relying upon such information does so on the basis that the State of Victoria accepts no responsibility or liability whatsoever for any errors, faults, defects or omissions in the information supplied.