

GLEN WAVERLEY

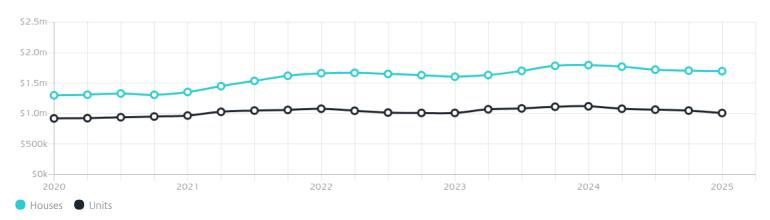
Suburb Report


Know your neighbourhood.

Property Prices

Median House Price		Median Unit Price [*]	Median Unit Price			
Median	Quarterly Price Change	Median	Quarterly Price Change			
\$1.70m	-0.55%	\$1.01m	-3.90%			

Quarterly Price Change^{*}





Surrounding Suburbs

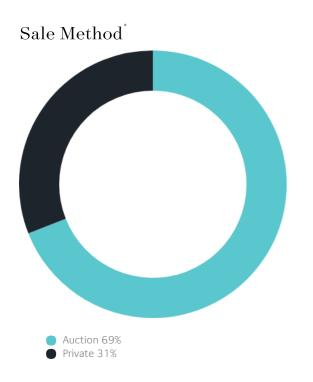
$Median \ House \ Sale \ Price^{^*}$

Glen Waverley \$1,695,500	
Mount Waverley \$1,631,000	
Vermont South \$1,475,000	
Wheelers Hill \$1,400,000	
Burwood East \$1,300,000	
Vermont \$1,252,500	
Wantirna South \$1,250,000	
Forest Hill \$1,190,000	
Nunawading \$1,180,000	
Wantirna \$1,100,000	

Median Unit Sale $\operatorname{Price}^{^*}$

Mount Waverley \$1,135,000
Wheelers Hill \$1,125,000
Vermont South \$1,078,800
Glen Waverley \$1,009,000
Vermont \$920,000
Forest Hill \$815,000
Nunawading \$740,000
Wantirna South \$690,000
Wantirna \$687,500
Burwood East \$605,000

Sales Snapshot



Auction Clearance Rate * 85.84%

Median Days on Market $^{^{\wedge}}$ 26 days

Average Hold Period^{*} 7.5 years

Insights

Dwelling Type [^] Houses 79% Units 21%	Ownership Owned Outright 45% Mortgaged 31% Rented 24%
Population	Median Asking Rent per week
42,642	\$700
Population $\operatorname{Growth}^{}$	${\rm Rental}\;{\rm Yield}^{*}$
5.74%	2.09%
Median Age [^]	Median Household Size
40 years	2.8 people

Sold Properties[~]

Discover a snapshot of the most recent results for this suburb, to view the full 12 months of sales history, please go to jelliscraig.com.au/suburbinsights

Address		Bedrooms	Туре	Price	Sold
	24 Sandgate Av Glen Waverley	4	House	\$1,245,500	28 Jun 2025
	104 King Arthur Dr Glen Waverley	4	House	\$1,758,000	28 Jun 2025
	32 Brazilia Dr Glen Waverley	4	House	\$2,146,000	28 Jun 2025
	13 Guinevere Pde Glen Waverley	4	House	\$1,700,000	28 Jun 2025
	317/52-54 Osullivan Rd Glen Waverley	2	Apartment	\$555,000	23 Jun 2025
	6b Rowitta Dr Glen Waverley	4	House	\$1,377,500	22 Jun 2025
	1/16 Campbell St Glen Waverley	3	Unit	\$1,152,000	21 Jun 2025
	70 Guinevere Pde Glen Waverley	4	House	\$1,700,000	21 Jun 2025
	15 Delmore Cr Glen Waverley	3	House	\$1,862,500	21 Jun 2025
	15 Mimosa St Glen Waverley	4	House	\$1,832,000	14 Jun 2025
	7 Newton Gr Glen Waverley	4	House	\$1,890,000	14 Jun 2025
	2 Highvale Ct Glen Waverley	5	House	\$1,465,000	14 Jun 2025

Sold Properties[~]

Address		Bedrooms	Туре	Price	Sold
	111 Bogong Av Glen Waverley	2	House	\$1,701,000	13 Jun 2025
	404/23 Osullivan Rd Glen Waverley	1	Apartment	\$470,000	13 Jun 2025
	m105/25 OSullivan Rd Glen Waverley	2	Apartment	\$661,888	12 Jun 2025
	2/7 Salisbury Ct Glen Waverley	3	Townhouse	\$900,000	07 Jun 2025
	6 Alimar Rd Glen Waverley	5	House	\$4,395,000	07 Jun 2025
	80 Glen Tower Dr Glen Waverley	4	House	\$1,860,000	07 Jun 2025
	4/24 Tulloch Gr GLEN WAVERLEY	3	Townhouse	\$765,000	07 Jun 2025
	710/39 Kingsway Glen Waverley	1	Apartment	\$350,000	06 Jun 2025
	27 Belmont Rd Glen Waverley	3	House	\$1,800,000	05 Jun 2025
	320 Gallaghers Rd Glen Waverley	4	House	\$1,750,000	04 Jun 2025
	13/280 Blackburn Rd Glen Waverley	2	Apartment	\$500,000	03 Jun 2025
	2/21 Highvale Rd Glen Waverley	4	House	\$2,120,000	01 Jun 2025

Sold Properties^{*}

Address		Bedrooms	Туре	Price	Sold
	10a Clematis St Glen Waverley	4	House	\$1,470,000	31 May 2025
	2 Eriden Cl Glen Waverley	5	House	\$2,007,000	31 May 2025
	23 Folkestone Rd Glen Waverley	5	House	\$3,970,000	31 May 2025
	12 Gauntlet Av Glen Waverley	4	House	\$1,620,000	31 May 2025
A DESCRIPTION	9 Clitus St Glen Waverley	3	House	\$1,488,000	31 May 2025
725.sqm	21 Madeline St Glen Waverley	3	House	\$2,401,000	31 May 2025
	602/54 Montclair Av Glen Waverley	2	Strata Unit/Flat	\$766,000	30 May 2025
	2 Boriska Ct Glen Waverley	5	House	\$2,080,000	28 May 2025
	2/33 Mount St Glen Waverley	3	Unit	\$1,380,000	24 May 2025
	1/1 Dorset St Glen Waverley	4	Townhouse	\$1,303,000	24 May 2025
	101 Bogong Av Glen Waverley	4	House	\$1,555,000	24 May 2025
	48 Mannering Dr Glen Waverley	4	House	\$2,030,000	24 May 2025



jelliscraig.com.au

Data is current as of PDF generation date 01/07/2025

* Updated Quarterly for the past 12 months

^ Updated daily for the past quarter

~ Updated daily: 33 recent results.

This publication contains data, analytics, statistics and other information supplied by PROPERTYDATAONLINE PTY LTD (PropertyData). The data provided in this publication is of a general nature and should not be construed as specific advice or relied upon in lieu of appropriate professional advice.

PropertyData relies upon data supplied by third parties and while the data is checked and reviewed, PropertyData does not warrant the accuracy or completeness of the information to the full extent permitted by the law and excludes all loss or damage howsoever arising (including through negligence) in connection with the data supplied by PropertyData. The State of Victoria owns the copyright in the Property Sales Data and reproduction of that data in any way without the consent of the State of Victoria will constitute a breach of the Copyright Act 1968 (cth). The State of Victoria does not warrant the accuracy or completeness of the Property Sales Data and any person using or relying upon such information does so on the basis that the State of Victoria accepts no responsibility or liability whatsoever for any errors, faults, defects or omissions in the information supplied.