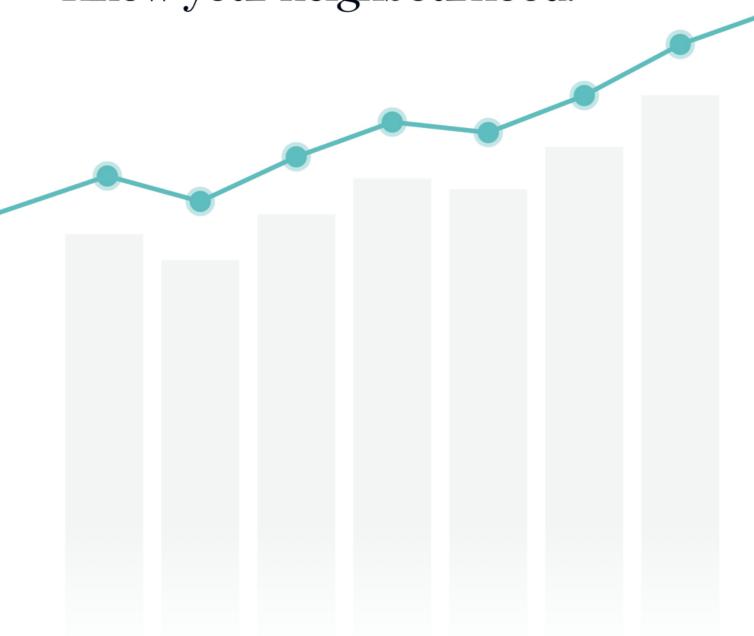
# Jellis Craig

GLEN WAVERLEY

# Suburb Report

Know your neighbourhood.



### Property Prices

Median House Price

Median Unit Price

Median

Quarterly Price Change

Median

Quarterly Price Change

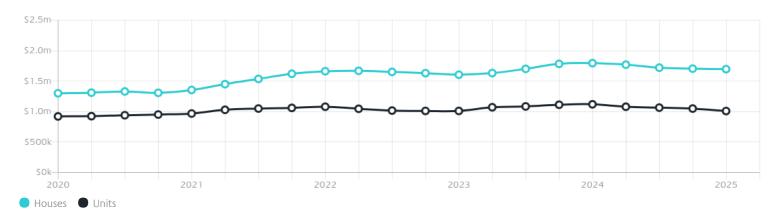
\$1.70m


-0.55% <del>\</del>

\$1.01m

-3.90% \

#### Quarterly Price Change





### Surrounding Suburbs

#### Median House Sale Price

Glen Waverley \$1,695,500
Mount Waverley \$1,631,000
Vermont South \$1,475,000
Wheelers Hill \$1,400,000
Burwood East \$1,300,000
Vermont \$1,252,500
Wantirna South \$1,250,000
Forest Hill \$1,190,000
Nunawading \$1,180,000
Wantirna \$1,100,000

#### Median Unit Sale Price

Mount Waverley \$1,135,000
Wheelers Hill \$1,125,000
Vermont South \$1,078,800
Glen Waverley \$1,009,000
Vermont \$920,000
Forest Hill \$815,000
Nunawading \$740,000
Wantirna South \$690,000
Wantirna \$687,500
Burwood East \$605,000

### Sales Snapshot



Auction Clearance Rate

93.39%

Median Days on Market

29 days

Average Hold Period\*

7.5 years

### Insights

Dwelling Type

● Houses 79% ● Units 21%

Ownership

Owned Outright 45% Mortgaged 31% Rented 24%

Population <sup>^</sup>

42,642

Median Asking Rent per week\*

\$700

Population Growth

5.74%

Rental Yield\*

2.09%

Median Age<sup>^</sup>

40 years

Median Household Size

2.8 people

### Sold Properties<sup>a</sup>

Discover a snapshot of the most recent results for this suburb, to view the full 12 months of sales history, please go to jelliscraig.com.au/suburbinsights

Address		Bedrooms	Туре	Price	Sold
	10/60 Avendon Blvd Glen Waverley	3	Apartment	\$820,000	30 Apr 2025
10. 11. 10.	42 Shepherd Rd Glen Waverley	5	House	\$2,212,000	26 Apr 2025
	10/673 High Street Rd Glen Waverley	2	Unit	\$760,000	26 Apr 2025
at of the second	10a Fraser St Glen Waverley	3	House	\$1,238,000	26 Apr 2025
	508/23 Osullivan Rd Glen Waverley	2	Apartment	\$730,000	22 Apr 2025
	10 Padua Ct Glen Waverley	3	House	\$1,860,000	22 Apr 2025
	1208/52-54 OSullivan Rd Glen Waverley	2	Apartment	\$625,800	20 Apr 2025
THE U	38 Guinevere Pde GLEN WAVERLEY	4	House	\$1,497,500	13 Apr 2025
	17 Settler Ct Glen Waverley	4	House	\$1,952,000	12 Apr 2025
	9 Arianne Rd Glen Waverley	3	House	\$1,930,000	12 Apr 2025
	1 Finton Cl Glen Waverley	4	House	\$1,566,000	12 Apr 2025
	2/10 Moira Gr Glen Waverley	2	Unit	\$871,000	12 Apr 2025

## Sold Properties<sup>2</sup>

Address		Bedrooms	Туре	Price	Sold
	2 Forest Ct Glen Waverley	4	House	\$1,310,000	11 Apr 2025
	13/1 Frank St Glen Waverley	2	Apartment	\$520,000	10 Apr 2025
	12 Currie Tce Glen Waverley	6	House	\$1,965,000	09 Apr 2025
	132 Watsons Rd Glen Waverley	3	House	\$1,525,000	06 Apr 2025
	44 Cappella Ct Glen Waverley	3	House	\$1,012,000	05 Apr 2025
	1/19 Crocus Cr Glen Waverley	2	Unit	\$835,000	05 Apr 2025
	3/83-85 Orchard St Glen Waverley	3	Townhouse	\$1,300,000	05 Apr 2025
	24 Leicester Av Glen Waverley	3	House	\$1,910,000	04 Apr 2025
	2/33 Dunscombe Av Glen Waverley	3	Unit	\$1,240,000	02 Apr 2025
	1/16 Montclair Av Glen Waverley	3	Unit	\$1,420,000	01 Apr 2025
	21 Northam St Glen Waverley	3	House	\$1,660,000	31 Mar 2025
	5 Golden Gr Glen Waverley	5	House	\$2,977,000	30 Mar 2025

# Sold Properties<sup>a</sup>

Address		Bedrooms	Туре	Price	Sold
	32 Knights Dr Glen Waverley	4	House	\$1,348,800	29 Mar 2025
	12B Tanner St Glen Waverley	4	Townhouse	\$1,125,000	29 Mar 2025
	21 Almray Pl Glen Waverley	5	House	\$1,485,000	29 Mar 2025
NATURAL	33 Summit Cr Glen Waverley	3	House	\$1,892,000	29 Mar 2025
	17 Glenwood Av Glen Waverley	3	House	\$1,652,000	29 Mar 2025
	1/10 Delmore Cr Glen Waverley	3	Unit	\$1,065,000	29 Mar 2025
	11 Cappella Ct Glen Waverley	4	House	\$1,275,000	29 Mar 2025
	41 Silverwood Way Glen Waverley	4	House	\$1,171,000	29 Mar 2025
	10 Jousting Pl Glen Waverley	4	House	\$1,428,888	29 Mar 2025
	16 Madeline St Glen Waverley	6	House	\$2,890,000	29 Mar 2025
	5 Trenton Av Glen Waverley	3	House	\$1,800,000	29 Mar 2025
	17 Browning Dr Glen Waverley	4	House	\$1,488,000	28 Mar 2025



jelliscraig.com.au

Data is current as of PDF generation date 01/05/2025

- \* Updated Quarterly for the past 12 months
- ^ Updated daily for the past quarter
- ~ Updated daily: 33 recent results.

This publication contains data, analytics, statistics and other information supplied by PROPERTYDATAONLINE PTY LTD (PropertyData). The data provided in this publication is of a general nature and should not be construed as specific advice or relied upon in lieu of appropriate professional advice.

PropertyData relies upon data supplied by third parties and while the data is checked and reviewed, PropertyData does not warrant the accuracy or completeness of the information to the full extent permitted by the law and excludes all loss or damage howsoever arising (including through negligence) in connection with the data supplied by PropertyData. The State of Victoria owns the copyright in the Property Sales Data and reproduction of that data in any way without the consent of the State of Victoria will constitute a breach of the Copyright Act 1968 (cth). The State of Victoria does not warrant the accuracy or completeness of the Property Sales Data and any person using or relying upon such information does so on the basis that the State of Victoria accepts no responsibility or liability whatsoever for any errors, faults, defects or omissions in the information supplied.