

HAMLYN HEIGHTS

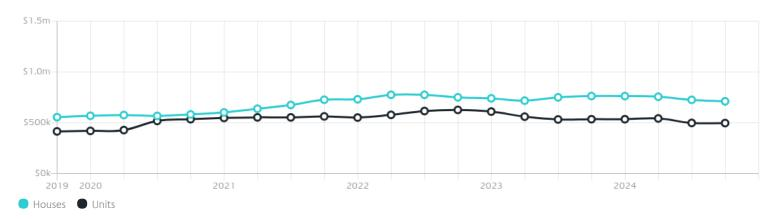
Suburb Report


Know your neighbourhood.

Property Prices

Median House Price		Median Unit Price		
Median	Quarterly Price Change	Median	Quarterly Price Change	
\$711k	-1.99%↓	497k	-0 . 27%↓	

Quarterly Price Change^{*}





Surrounding Suburbs

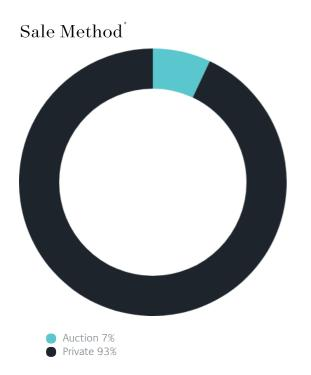
${\rm Median\ House\ Sale\ Price}^{^{*}}$

Manifold Heights \$1,260,000	
South Geelong \$943,750	
Geelong \$875,000	
Geelong West \$859,000	
Hamlyn Heights \$725,500	
Herne Hill \$686,500	
Bell Post Hill \$655,000	
North Geelong \$643,500	
Bell Park \$630,000	

Median Unit Sale $\operatorname{Price}^{^*}$

Geelong \$665,000	
Geelong West \$545,000	
Bell Park \$525,000	
Hamlyn Heights \$497,000	
Manifold Heights \$405,000	
Herne Hill \$393,185	

Sales Snapshot



Auction Clearance Rate * 100%

Median Days on Market[^] 37 days

Average Hold Period^{*} 7.2 years

Insights

Dwelling Type [^] Houses 84% • Units 16%	Ownership Owned Outright 37% Mortgaged 36% Rented 26%		
Population	Median Asking Rent per week		
6,518	\$478		
Median Age [^]	Rental Yield [*]		
38 years	3.48%		
	${\bf Median\ Household\ Size}^{}$		
	2.3 people		

Sold Properties[~]

Discover a snapshot of the most recent results for this suburb, to view the full 12 months of sales history, please go to jelliscraig.com.au/suburbinsights

Address		Bedrooms	Туре	Price	Sold
	5 Chaucer St Hamlyn Heights	3	House	\$895,000	17 Jan 2025
	28 Rowe St Hamlyn Heights	4	House	\$890,000	02 Jan 2025
	1/9 Strathire Gdns Hamlyn Heights	3	Townhouse	\$785,000	17 Dec 2024
	79 Drysdale Av Hamlyn Heights	3	House	\$690,000	16 Dec 2024
	1/34 Weeroona Av Hamlyn Heights	3	Flat/Unit/Apartment	\$595,000	15 Dec 2024
	68 Wilks St Hamlyn Heights	3	House	\$745,000	10 Dec 2024
	1/3 Kinnordy Ct Hamlyn Heights	1	Flat/Unit/Apartment	\$270,000	07 Dec 2024
	2 Tyrone St Hamlyn Heights	3	House	\$835,000	03 Dec 2024
	1/82 Vines Rd Hamlyn Heights	3	Townhouse	\$630,000	28 Nov 2024
	9 Kalimna St Hamlyn Heights	2	House	\$550,000	28 Nov 2024
	10 Nalangil Av Hamlyn Heights	3	House	\$774,000	27 Nov 2024
	15 Sycamore St Hamlyn Heights	4	House	\$730,000	25 Nov 2024

77.1

Sold Properties $\tilde{}$

Address		Bedrooms	Туре	Price	Sold
	12 Ballarat Rd Hamlyn Heights	2	House	\$685,000	22 Nov 2024
	17 Rowe St Hamlyn Heights	3	House	\$625,000	21 Nov 2024
	1/14 Belcher St Hamlyn Heights	3	Flat/Unit/Apartment	\$600,000	21 Nov 2024
	3 Beulah St Hamlyn Heights	3	House	\$692,500	21 Nov 2024
	56 Vines Rd Hamlyn Heights	2	Townhouse	\$497,000	13 Nov 2024
	1/15 Griffen St Hamlyn Heights	2	Unit	\$455,000	11 Nov 2024
	74 Ballarat Rd Hamlyn Heights	3	House	\$590,000	11 Nov 2024
	15 Montgomery Av Hamlyn Heights	6	House	\$865,000	09 Nov 2024
	1/2 Lantana Av Hamlyn Heights	1	Unit	\$307,000	07 Nov 2024
	15 Royal Cr Hamlyn Heights	3	House	\$1,000,000	03 Nov 2024
	24 Waymouth St Hamlyn Heights	4	House	\$860,000	02 Nov 2024
	31 Heather St Hamlyn Heights	3	House	\$735,000	01 Nov 2024

Sold Properties[~]

Address		Bedrooms	Туре	Price	Sold
	33 White Gum Dr Hamlyn Heights	4	House	\$1,300,000	31 Oct 2024
	27 Willana Av Hamlyn Heights	2	House	\$615,000	21 Oct 2024
	11 Langibanool Av Hamlyn Heights	3	House	\$808,000	21 Oct 2024
	32 Sycamore St Hamlyn Heights	2	House	\$580,000	19 Oct 2024
	84 Ballarat Rd Hamlyn Heights	3	House	\$595,000	12 Oct 2024
	14 Kirriemuir St Hamlyn Heights	2	House	\$850,000	10 Oct 2024
	2/67 Sladen St Hamlyn Heights	2	Flat/Unit/Apartment	\$355,000	26 Sep 2024
T.	2/19 Langibanool Av Hamlyn Heights	3	House	\$837,500	26 Sep 2024
	36 Pride Av Hamlyn Heights	5	House	\$1,360,000	26 Sep 2024
	2/2 Fassifern Ct Hamlyn Heights	1	Flat/Unit/Apartment	\$290,000	25 Sep 2024
	63 Lily St Hamlyn Heights	2	House	\$450,000	23 Sep 2024
	21 Heather St Hamlyn Heights	3	House	\$725,000	23 Sep 2024



Geelong Office 205 Pakington Street, Geelong West (03) 5222 7772

jelliscraig.com.au

Data is current as of PDF generation date 01/02/2025

* Updated Quarterly for the past 12 months

^ Updated daily for the past quarter

~ Updated daily: 33 recent results.

This publication contains data, analytics, statistics and other information supplied by PROPERTYDATAONLINE PTY LTD (PropertyData). The data provided in this publication is of a general nature and should not be construed as specific advice or relied upon in lieu of appropriate professional advice.

PropertyData relies upon data supplied by third parties and while the data is checked and reviewed, PropertyData does not warrant the accuracy or completeness of the information to the full extent permitted by the law and excludes all loss or damage howsoever arising (including through negligence) in connection with the data supplied by PropertyData. The State of Victoria owns the copyright in the Property Sales Data and reproduction of that data in any way without the consent of the State of Victoria will constitute a breach of the Copyright Act 1968 (cth). The State of Victoria does not warrant the accuracy or completeness of the Property Sales Data and any person using or relying upon such information does so on the basis that the State of Victoria accepts no responsibility or liability whatsoever for any errors, faults, defects or omissions in the information supplied.