

HAMLYN HEIGHTS

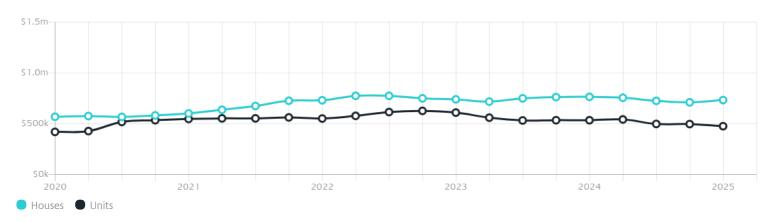
Suburb Report


# Know your neighbourhood.

# **Property Prices**

Median House Price <sup>*</sup>		Median Unit Price	Median Unit Price <sup>*</sup>		
Median	Quarterly Price Change	Median	Quarterly Price Change		
\$733k	3.09%↑	\$476k	-4 <b>.</b> 22%↓		

#### Quarterly Price Change<sup>\*</sup>





# Surrounding Suburbs

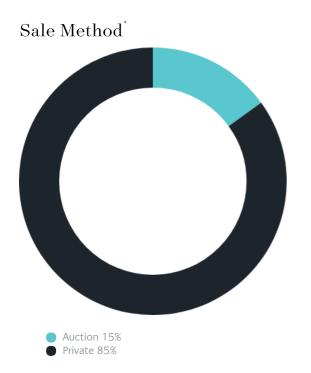
 $Median \ House \ Sale \ Price^{^*}$ 

Manifold Heights \$1,260,000	
Newtown \$1,127,500	
Geelong \$915,000	
Geelong West \$850,000	
Hamlyn Heights \$733,000	
Herne Hill \$700,000	
Bell Post Hill \$655,000	
North Geelong \$648,500	
Bell Park \$615,000	

#### Median Unit Sale $\operatorname{Price}^{^*}$

Geelong \$690,000	
Newtown \$572,500	
Bell Park \$550,000	
Geelong West \$502,500	
Hamlyn Heights \$476,000	
Bell Post Hill \$430,000	
Herne Hill \$370,000	
North Geelong \$370,000	

### Sales Snapshot



Auction Clearance Rate  $^{*}$  75%

Median Days on Market

24 days

Average Hold Period<sup>\*</sup>

7.2 years

Insights

Dwelling Type <sup>^</sup> Houses 84% Units 16%	Ownership <sup>^</sup> Owned Outright 37% Mortgaged 36% Rented 26%		
Population	Median Asking Rent per week *		
6,518	\$483		
Median Age <sup>^</sup>	${\rm Rental}\ {\rm Yield}^{^*}$		
38 years	3.48%		
	Median Household Size		
	2.3 people		

### Sold Properties<sup>\*</sup>

### Discover a snapshot of the most recent results for this suburb, to view the full 12 months of sales history, please go to jelliscraig.com.au/suburbinsights

Address		Bedrooms	Туре	Price	Sold
CEPPE (	19 Belcher St Hamlyn Heights	3	House	\$715,000	20 Jun 2025
	10 Sycamore St Hamlyn Heights	3	House	\$886,000	14 Jun 2025
	1 Gladstone St Hamlyn Heights	3	House	\$730,000	14 Jun 2025
	2/66 Vines Rd Hamlyn Heights	3	Townhouse	\$585,000	13 Jun 2025
	11 Murray St Hamlyn Heights	5	House	\$1,395,000	12 Jun 2025
	17-18 Mossgiel Ct Hamlyn Heights	4	House	\$955,000	07 Jun 2025
	1 Arthur St Hamlyn Heights	3	House	\$745,000	31 May 2025
	34 Kalimna St Hamlyn Heights	5	House	\$810,000	28 May 2025
	3/15 Shannon Av Hamlyn Heights	2	Flat/Unit/Apartment	\$615,000	21 May 2025
	3/3 Kinnordy Ct Hamlyn Heights	1	Unit	\$290,000	14 May 2025
	1/86 Vines Rd Hamlyn Heights	3	Townhouse	\$635,000	09 May 2025
	6 Tahara St Hamlyn Heights	3	House	\$700,000	09 May 2025

# Sold Properties<sup>~</sup>

Address		Bedrooms	Туре	Price	Sold
	15 Synnott St Hamlyn Heights	3	House	\$650,000	07 May 2025
	1/70 Vines Rd Hamlyn Heights	3	Strata Unit/Flat	\$695,000	06 May 2025
	25 Paul St Hamlyn Heights	2	Townhouse	\$625,000	03 May 2025
	28 Quamby Av Hamlyn Heights	3	House	\$680,000	01 May 2025
	6 Woorayl St Hamlyn Heights	2	Townhouse	\$550,000	30 Apr 2025
	86 Sladen St Hamlyn Heights	3	House	\$700,000	29 Apr 2025
	17b Stoddart St Hamlyn Heights	2	House	\$620,000	17 Apr 2025
	4 Griffen St Hamlyn Heights	3	House	\$672,500	16 Apr 2025
	26 Weeroona Av Hamlyn Heights	3	House	\$830,000	09 Apr 2025
	25 Calvert St Hamlyn Heights	3	House	\$725,000	31 Mar 2025
	3 Macarthur Av Hamlyn Heights	2	House	\$530,000	31 Mar 2025
	2/29 Griffen St Hamlyn Heights	2	Townhouse	\$550,000	28 Mar 2025

P

# Sold Properties<sup>\*</sup>

Address		Bedrooms	Туре	Price	Sold
	16 Sycamore St Hamlyn Heights	3	House	\$656,207	28 Mar 2025
	39 Paul St Hamlyn Heights	3	House	\$756,000	27 Mar 2025
	2/147 Vines Rd Hamlyn Heights	2	Strata Unit/Flat	\$601,000	26 Mar 2025
	22 Fairlie St HAMLYN HEIGHTS	3	House	\$737,000	25 Mar 2025
TEK	8 Waymouth St Hamlyn Heights	2	House	\$635,000	25 Mar 2025
	2/11 Waiora Av Hamlyn Heights	3	Strata Unit/Flat	\$610,000	21 Mar 2025
	5/47 Sladen St Hamlyn Heights	2	Unit	\$350,000	19 Mar 2025
	2/15 Sheridan St Hamlyn Heights	2	Townhouse	\$572,000	18 Mar 2025
	1/11 Waiora Av Hamlyn Heights	3	Strata Unit/Flat	\$570,000	17 Mar 2025
	10 Rowe St Hamlyn Heights	3	House	\$831,000	14 Mar 2025
	21 Acacia St Hamlyn Heights	5	House	\$890,000	13 Mar 2025
	13 Tyrone St Hamlyn Heights	4	House	\$762,500	11 Mar 2025



Geelong Office 205 Pakington Street, Geelong West (03) 5222 7772

jelliscraig.com.au

Data is current as of PDF generation date 01/07/2025

\* Updated Quarterly for the past 12 months

^ Updated daily for the past quarter

~ Updated daily: 33 recent results.

This publication contains data, analytics, statistics and other information supplied by PROPERTYDATAONLINE PTY LTD (PropertyData). The data provided in this publication is of a general nature and should not be construed as specific advice or relied upon in lieu of appropriate professional advice.

PropertyData relies upon data supplied by third parties and while the data is checked and reviewed, PropertyData does not warrant the accuracy or completeness of the information to the full extent permitted by the law and excludes all loss or damage howsoever arising (including through negligence) in connection with the data supplied by PropertyData. The State of Victoria owns the copyright in the Property Sales Data and reproduction of that data in any way without the consent of the State of Victoria will constitute a breach of the Copyright Act 1968 (cth). The State of Victoria does not warrant the accuracy or completeness of the Property Sales Data and any person using or relying upon such information does so on the basis that the State of Victoria accepts no responsibility or liability whatsoever for any errors, faults, defects or omissions in the information supplied.