Jellis Craig

HAMPTON EAST

Suburb Report

Know your neighbourhood.



Property Prices

Median House Price

Median Unit Price

Median

Quarterly Price Change

Median

Quarterly Price Change

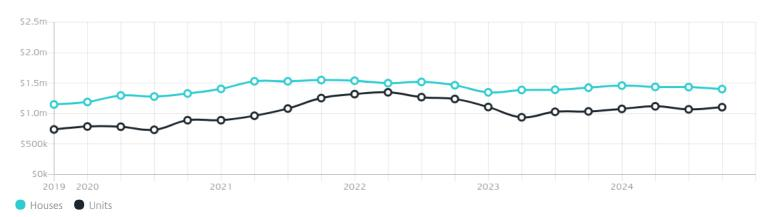
\$1.40m


-2.26% \

\$1.11m

3.27% **↑**

Quarterly Price Change





1

Surrounding Suburbs

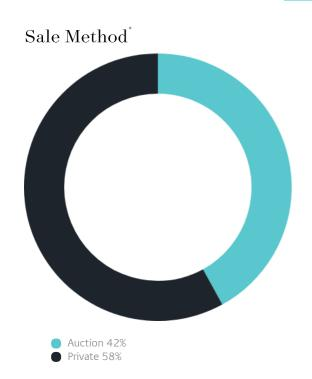
Median House Sale Price

Hampton \$2,495,000
Sandringham \$2,170,000
Mckinnon \$1,795,000
Ormond \$1,792,000
Bentleigh \$1,600,000
South Melbourne \$1,545,000
Bentleigh East \$1,467,500
Highett \$1,420,500
Hampton East \$1,402,500
Moorabbin \$1,252,500

Median Unit Sale Price

Bentleigh East \$1,235,000	
Hampton East \$1,105,000	
Hampton \$952,500	
Bentleigh \$858,000	
Sandringham \$850,000	
Mckinnon \$810,000	
Moorabbin \$808,500	
Highett \$717,500	
Ormond \$620,000	
South Melbourne \$550,000	

Sales Snapshot



Auction Clearance Rate

80%

Median Days on Market

44 days

Average Hold Period*

6.3 years

Insights

Dwelling Type

● Houses 57% ● Units 43%

Ownership

Owned Outright 30% Mortgaged 37% Rented 33%

Population [^]

5,069

Median Asking Rent per week*

\$800

Population Growth

8.10%

Rental Yield*

2.87%

Median Age[^]

40 years

Median Household Size

2.4 people

Sold Properties

Discover a snapshot of the most recent results for this suburb, to view the full 12 months of sales history, please go to jelliscraig.com.au/suburbinsights

Address		Bedrooms	Туре	Price	Sold
	2/2 Kinross St Hampton East	3	Unit	\$1,100,000	15 Jan 2025
· · · · · · · · · · · · · · · · · · ·	3/1 King St HAMPTON EAST	2	Unit	\$595,000	20 Dec 2024
	6/17 Keiller St Hampton East	2	Apartment	\$640,000	22 Nov 2024
	25 Nepean Av Hampton East	3	House	\$1,230,000	16 Nov 2024
	2 Parkview Cr Hampton East	2	House	\$1,095,000	16 Nov 2024
	5b Apex Av Hampton East	4	Townhouse	\$1,895,000	15 Nov 2024
	6 King St Hampton East	4	House	\$1,907,500	11 Nov 2024
	48 Keith St Hampton East	3	Townhouse	\$1,170,000	02 Nov 2024
	120 Wickham Rd Hampton East	4	House	\$1,725,500	26 Oct 2024
	3/2 King St Hampton East	3	Townhouse	\$1,286,500	26 Oct 2024
	21 Besant St Hampton East	4	Townhouse	\$1,572,000	23 Oct 2024
	1/2 Flowerdale Rd Hampton East	3	Unit	\$1,050,000	23 Oct 2024

Sold Properties^a

Address		Bedrooms	Туре	Price	Sold
	28 Lonsdale Av HAMPTON EAST	2	House	\$1,026,000	23 Oct 2024
	1 Lonsdale Av Hampton East	2	House	\$1,100,000	21 Oct 2024
	5 Kelly Av Hampton East	3	House	\$1,651,000	19 Oct 2024
	8a Short St Hampton East	2	Townhouse	\$965,000	17 Oct 2024
	1/11 Highbury Av Hampton East	3	House	\$1,400,000	17 Oct 2024
	2/5 Eldon Ct Hampton East	2	Strata Unit/Flat	\$1,212,500	15 Oct 2024
	26 Widdop Cr Hampton East	3	House	\$1,180,000	12 Oct 2024
	23 Evans Av Hampton East	3	House	\$1,200,000	10 Oct 2024
	1/105A Wickham Rd Hampton East	4	Townhouse	\$1,325,000	02 Oct 2024
17	3/134 Wickham Rd Hampton East	2	Unit	\$720,000	23 Sep 2024
	10 Daff Av Hampton East	4	House	\$1,910,000	17 Sep 2024
	21 Summit Av Hampton East	3	House	\$1,470,000	14 Sep 2024

Sold Properties^a

Address		Bedrooms	Туре	Price	Sold
	21/21 Roydon St Hampton East	2	Flat/Unit/Apartment	\$455,000	12 Sep 2024
1	95a Wickham Rd HAMPTON EAST	4	Townhouse	\$1,285,000	11 Sep 2024
	41B Wickham Rd Hampton East	4	House	\$1,435,000	09 Sep 2024
SOLD	35a Keith St Hampton East	3	House	\$1,122,000	07 Sep 2024
	1 Oswald Thomas Av Hampton East	3	House	\$1,640,000	07 Sep 2024
	20 Charming St Hampton East	3	House	\$3,500,000	06 Sep 2024
	2 Oconnor Cr Hampton East	3	House	\$1,360,000	26 Aug 2024
	20 Seafoam St Hampton East	3	House	\$1,646,000	24 Aug 2024
	30a Charming St Hampton East	3	Townhouse	\$1,190,000	17 Aug 2024
	9a Warland Rd HAMPTON EAST	3	Townhouse	\$1,430,000	12 Aug 2024
	25 Carrington St Hampton East	4	House	\$2,362,000	11 Aug 2024
	60 Apex Av Hampton East	4	House	\$2,200,000	10 Aug 2024



Brighton Office Level 1, 181 Bay Street, Brighton 03 9194 1200

jelliscraig.com.au

Data is current as of PDF generation date 01/02/2025

- * Updated Quarterly for the past 12 months
- ^ Updated daily for the past quarter
- ~ Updated daily: 33 recent results.

This publication contains data, analytics, statistics and other information supplied by PROPERTYDATAONLINE PTY LTD (PropertyData). The data provided in this publication is of a general nature and should not be construed as specific advice or relied upon in lieu of appropriate professional advice.

PropertyData relies upon data supplied by third parties and while the data is checked and reviewed, PropertyData does not warrant the accuracy or completeness of the information to the full extent permitted by the law and excludes all loss or damage howsoever arising (including through negligence) in connection with the data supplied by PropertyData. The State of Victoria owns the copyright in the Property Sales Data and reproduction of that data in any way without the consent of the State of Victoria will constitute a breach of the Copyright Act 1968 (cth). The State of Victoria does not warrant the accuracy or completeness of the Property Sales Data and any person using or relying upon such information does so on the basis that the State of Victoria accepts no responsibility or liability whatsoever for any errors, faults, defects or omissions in the information supplied.