# Jellis Craig

HAMPTON EAST

# Suburb Report

Know your neighbourhood.



### Property Prices

Median House Price

Median Unit Price

Median

Quarterly Price Change

Median

Quarterly Price Change

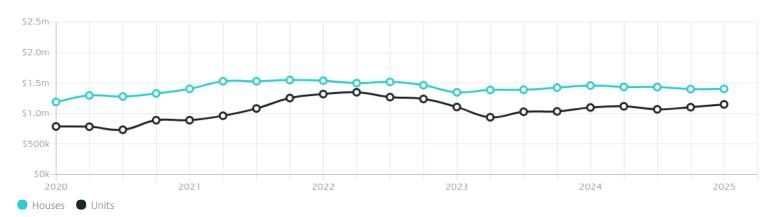
\$1.41m


0.17% ↑

\$1.15m

4.16% 1

#### Quarterly Price Change





1

### Surrounding Suburbs

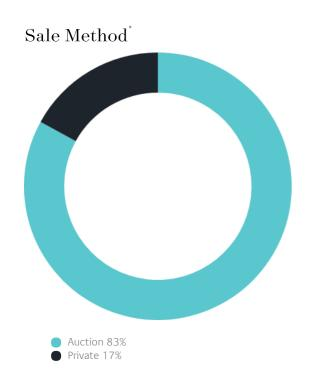
#### Median House Sale Price

Hampton \$2,475,000
Sandringham \$2,100,000
Ormond \$1,820,000
Mckinnon \$1,802,500
Bentleigh \$1,620,990
South Melbourne \$1,565,000
Bentleigh East \$1,450,000
Highett \$1,435,000
Hampton East \$1,405,000
Moorabbin \$1,245,000

#### Median Unit Sale Price

Bentleigh East \$1,215,000
Hampton East \$1,151,000
Hampton \$950,000
Sandringham \$875,000
Bentleigh \$854,000
Moorabbin \$819,250
Mckinnon \$800,000
Highett \$702,500
Ormond \$608,000
South Melbourne \$545,000

### Sales Snapshot



Auction Clearance Rate

63.16%

Median Days on Market

37 days

Average Hold Period\*

6.3 years

### Insights

Dwelling Type

● Houses 57% ● Units 43%

Ownership

Ourped Outricht 20% • Mort

Owned Outright 30% Mortgaged 37% Rented 33%

Population <sup>^</sup>

5,069

Median Asking Rent per week<sup>\*</sup>

\$875

Population Growth

8.10%

Rental Yield\*

2.87%

Median Age<sup>^</sup>

40 years

Median Household Size

2.4 people

# Sold Properties

Discover a snapshot of the most recent results for this suburb, to view the full 12 months of sales history, please go to jelliscraig.com.au/suburbinsights

Address		Bedrooms	Туре	Price	Sold
	17 Widdop Cr Hampton East	4	House	\$2,750,000	24 Apr 2025
	7 Sybil St Hampton East	4	House	\$1,050,000	12 Apr 2025
	9 Stonehaven Cr Hampton East	3	House	\$1,690,000	05 Apr 2025
	1/15a Burt Cr Hampton East	2	Townhouse	\$975,000	31 Mar 2025
	41 Lonsdale Av Hampton East	3	House	\$1,459,000	28 Mar 2025
	14a Carrington St Hampton East	5	Townhouse	\$1,125,000	27 Mar 2025
I id (Parkard	2/16 Evans Av Hampton East	3	Townhouse	\$1,315,000	22 Mar 2025
	15b Stonehaven Cr Hampton East	4	Townhouse	\$1,575,000	21 Mar 2025
	20a Wickham Rd Hampton East	3	House	\$1,050,000	20 Mar 2025
	208/336 South Rd Hampton East	1	Apartment	\$450,000	19 Mar 2025
	25 Lonsdale Av Hampton East	3	Townhouse	\$1,566,000	15 Mar 2025
13 111	4/111 Spring Rd Hampton East	2	Unit	\$861,000	14 Mar 2025

# Sold Properties<sup>2</sup>

Address		Bedrooms	Туре	Price	Sold
	24 Daff Av Hampton East	4	House	\$1,695,000	05 Mar 2025
	3 Little Av Hampton East	2	House	\$1,315,000	22 Feb 2025
	3 Nepean Av Hampton East	3	House	\$1,450,000	13 Feb 2025
	6b Nepean Av Hampton East	4	Townhouse	\$1,680,000	05 Feb 2025
	10a Kinross St Hampton East	3	Townhouse	\$1,151,000	29 Jan 2025
	2/2 Kinross St Hampton East	3	Unit	\$1,100,000	11 Jan 2025
	3/1 King St HAMPTON EAST	2	Unit	\$595,000	20 Dec 2024
	3 Acheron Ct Hampton East	4	House	\$1,160,000	07 Dec 2024
Sold	18 Highbury Av Hampton East	4	House	\$1,605,000	30 Nov 2024
	6/17 Keiller St Hampton East	2	Apartment	\$640,000	22 Nov 2024
	2 Parkview Cr Hampton East	2	House	\$1,095,000	16 Nov 2024
	25 Nepean Av Hampton East	3	House	\$1,230,000	16 Nov 2024

# Sold Properties<sup>2</sup>

Address		Bedrooms	Туре	Price	Sold
	7 Howitt Av Hampton East	4	House	\$1,750,000	15 Nov 2024
	5b Apex Av Hampton East	4	Townhouse	\$1,895,000	15 Nov 2024
	6 King St Hampton East	4	House	\$1,907,500	11 Nov 2024
	48 Keith St Hampton East	3	Townhouse	\$1,170,000	02 Nov 2024
	120 Wickham Rd Hampton East	4	House	\$1,725,500	26 Oct 2024
	3/2 King St Hampton East	3	Townhouse	\$1,286,500	26 Oct 2024
	29 Kinross St Hampton East	4	House	\$1,805,000	25 Oct 2024
	21 Besant St Hampton East	4	Townhouse	\$1,572,000	23 Oct 2024
	1/2 Flowerdale Rd Hampton East	3	Unit	\$1,050,000	23 Oct 2024
	28 Lonsdale Av HAMPTON EAST	2	House	\$1,026,000	23 Oct 2024
	1 Lonsdale Av Hampton East	2	House	\$1,100,000	21 Oct 2024
FICH	5 Kelly Av Hampton East	3	House	\$1,651,000	19 Oct 2024



Brighton Office Level 1, 181 Bay Street, Brighton 03 9194 1200

jelliscraig.com.au

Data is current as of PDF generation date 01/05/2025

- \* Updated Quarterly for the past 12 months
- ^ Updated daily for the past quarter
- ~ Updated daily: 33 recent results.

This publication contains data, analytics, statistics and other information supplied by PROPERTYDATAONLINE PTY LTD (PropertyData). The data provided in this publication is of a general nature and should not be construed as specific advice or relied upon in lieu of appropriate professional advice.

PropertyData relies upon data supplied by third parties and while the data is checked and reviewed, PropertyData does not warrant the accuracy or completeness of the information to the full extent permitted by the law and excludes all loss or damage howsoever arising (including through negligence) in connection with the data supplied by PropertyData. The State of Victoria owns the copyright in the Property Sales Data and reproduction of that data in any way without the consent of the State of Victoria will constitute a breach of the Copyright Act 1968 (cth). The State of Victoria does not warrant the accuracy or completeness of the Property Sales Data and any person using or relying upon such information does so on the basis that the State of Victoria accepts no responsibility or liability whatsoever for any errors, faults, defects or omissions in the information supplied.