Suburb INSIGHTS





3461 HEPBURN

Data that shapes your suburb.

Property Prices

${\rm Median\ House\ Price}^{^{*}}$

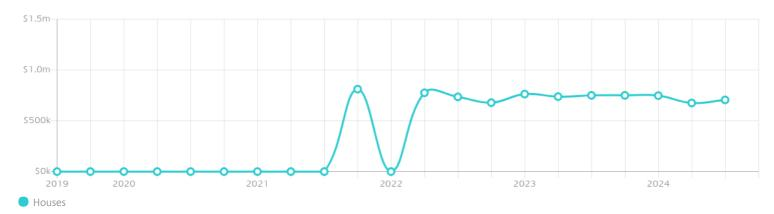
Median


\$705k

Quarterly Price Change



Quarterly Price Change^{*}






Surrounding Suburbs

 $Median \ House \ Sale \ Price^{^*}$

Trentham \$1,150,000	
Daylesford \$890,000	
Hepburn Springs \$865,000	
Hepburn \$747,500	

Sales Snapshot



Average Hold Period^{*} 5.5 years

Insights

Dwelling Type [^]	Ownership Owned Outright 51% Mortgaged 39% Rented 9%
Population [^] 631	Median Asking Rent per week [*] \$460
Population Growth $\hat{}$ 5.34 $\%$	Rental Yield 3.17%
Median Age $\hat{}$ 52 years	Median Household Size $\hat{}$ $2.1\mathrm{people}$

Sold Properties[~]

Discover a snapshot of the most recent results for this suburb, to view the full 12 months of sales history, please go to jelliscraig.com.au/suburbinsights

Address		Bedrooms	Туре	Price	Sold
	18 Western Av Hepburn	3	House	\$680,000	16 Oct 2024
	10a Sixteenth St Hepburn	4	House	\$730,000	12 Sep 2024
	226 Main Rd Hepburn	3	House	\$780,000	06 Sep 2024
	11 Golf Links Rd Hepburn	2	House	\$600,000	13 Jul 2024
	3b Vanina St Hepburn	2	House	\$631,000	05 Jul 2024
İFE	9 Heath Av Hepburn	2	House	\$777,000	03 Jul 2024
	2/244 Main Rd Hepburn	3	House	\$455,000	18 Jun 2024
	228 Main Rd Hepburn	3	House	\$705,000	24 May 2024
	2 Mckinnon Rd Hepburn	3	House	\$601,000	16 May 2024
	8 Fourteenth St Hepburn	3	House	\$550,000	29 Apr 2024
4. J.H.	24 Eighteenth St Hepburn	2	House	\$798,000	22 Mar 2024
	1/242 Main Rd Hepburn	4	House	\$645,000	14 Mar 2024

EFERIEN

Sold Properties[~]

Address		Bedrooms	Туре	Price	Sold
	21 Spa Av Hepburn	4	House	\$775,000	08 Mar 2024
	13 Sixteenth St HEPBURN	3	House	\$745,000	17 Jan 2024
	4 Spa Av Hepburn	3	House	\$600,000	21 Dec 2023
- Sector	182 Main Rd Hepburn	3	House	\$599,000	20 Dec 2023



Daylesford Office 5 Howe Street, Daylesford 03 9989 2525

jelliscraig.com.au

Data is current as of PDF generation date 01/12/2024

* Updated Quarterly for the past 12 months

^ Updated daily for the past quarter

~ Updated daily: 33 recent results.

This publication contains data, analytics, statistics and other information supplied by PROPERTYDATAONLINE PTY LTD (PropertyData). The data provided in this publication is of a general nature and should not be construed as specific advice or relied upon in lieu of appropriate professional advice.

PropertyData relies upon data supplied by third parties and while the data is checked and reviewed, PropertyData does not warrant the accuracy or completeness of the information to the full extent permitted by the law and excludes all loss or damage howsoever arising (including through negligence) in connection with the data supplied by PropertyData. The State of Victoria owns the copyright in the Property Sales Data and reproduction of that data in any way without the consent of the State of Victoria will constitute a breach of the Copyright Act 1968 (cth). The State of Victoria does not warrant the accuracy or completeness of the Property Sales Data and any person using or relying upon such information does so on the basis that the State of Victoria accepts no responsibility or liability whatsoever for any errors, faults, defects or omissions in the information supplied.