Jellis Craig

HERNE HILL

Suburb Report

Know your neighbourhood.



Property Prices

Median House Price

Median Unit Price

Median

Quarterly Price Change

Median

Quarterly Price Change

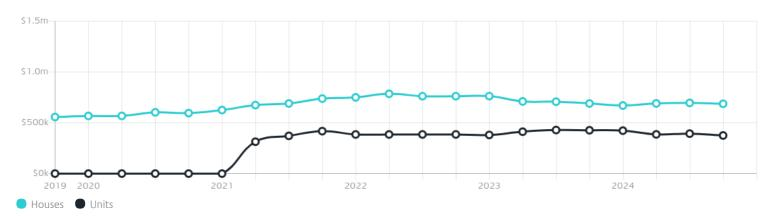
\$687k


-1.29% \

\$375k

-4.62%↓

Quarterly Price Change





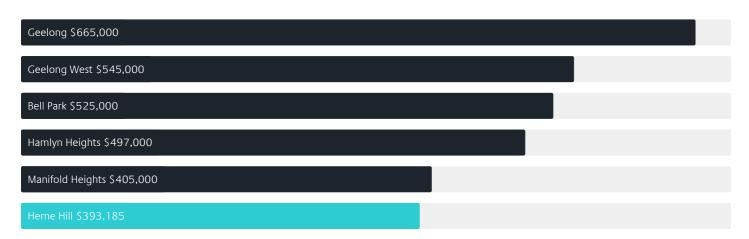
1

Surrounding Suburbs

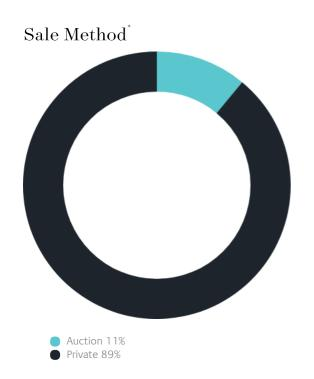
Median House Sale Price



Median Unit Sale Price



Sales Snapshot



Auction Clearance Rate

100%

Median Days on Market

24 days

Average Hold Period^{*}

8.1 years

Insights

Dwelling Type

● Houses 71% ● Units 29%

Ownership[']



Owned Outright 29% Mortgaged 36% Rented 35%

Population

3,507

Median Asking Rent per week

\$460

Median Age[^]

36 years

Rental Yield*

3.37%

Median Household Size

2.1 people

Sold Properties

Discover a snapshot of the most recent results for this suburb, to view the full 12 months of sales history, please go to jelliscraig.com.au/suburbinsights

| Address | | Bedrooms | Туре | Price | Sold |
|---------|----------------------------------|----------|---------------------|-------------|-------------|
| | 5/127 Minerva Rd Herne Hill | 2 | Unit | \$355,000 | 02 Jan 2025 |
| | 1/29 Rix St Herne Hill | 2 | Unit | \$381,000 | 17 Dec 2024 |
| | 5/16 Stafford St Herne Hill | 1 | Unit | \$340,000 | 09 Dec 2024 |
| | 1/31 Ashbourne St Herne Hill | 3 | Unit | \$530,000 | 04 Dec 2024 |
| | 22 Mccurdy Rd Herne Hill | 3 | House | \$621,000 | 02 Dec 2024 |
| | 1/8 Heytesbury St HERNE HILL | 1 | Unit | \$340,000 | 29 Nov 2024 |
| | 2/1 Everett Cl Herne Hill | 2 | Unit | \$415,000 | 28 Nov 2024 |
| | 6/20 Heytesbury St Herne Hill | 2 | Flat/Unit/Apartment | \$305,000 | 25 Nov 2024 |
| | 2/388 Autumn St Herne Hill | 2 | Flat/Unit/Apartment | \$557,000 | 21 Nov 2024 |
| | 8 Maurice St Herne Hill | 3 | House | \$672,000 | 16 Nov 2024 |
| -AATO | 324 Autumn St HERNE HILL | 4 | House | \$1,675,000 | 12 Nov 2024 |
| | 17 Kedleston Rd Herne Hill | 3 | House | \$640,000 | 08 Nov 2024 |

Sold Properties

| Address | | Bedrooms | Туре | Price | Sold |
|---------|----------------------------------|----------|------------------|-----------|-------------|
| | 2 Oak St Herne Hill | 2 | House | \$530,000 | 06 Nov 2024 |
| | 6 Joyce Pde Herne Hill | 3 | House | \$702,500 | 06 Nov 2024 |
| | 2 Heytesbury St Herne Hill | 3 | House | \$700,000 | 04 Nov 2024 |
| | 1 Kedleston Rd Herne Hill | 3 | House | \$621,000 | 30 Oct 2024 |
| | 1 Great Britain St Herne Hill | 3 | House | \$627,000 | 27 Oct 2024 |
| | 19 Maurice St Herne Hill | 3 | House | \$830,000 | 22 Oct 2024 |
| | 17 Matlock St Herne Hill | 3 | House | \$540,000 | 21 Oct 2024 |
| | 12 Hunt Rd Herne Hill | 3 | House | \$975,000 | 16 Oct 2024 |
| | 3/291 Church St Herne Hill | 1 | House | \$250,000 | 16 Oct 2024 |
| | 8/75 Heytesbury St Herne Hill | 1 | Strata Unit/Flat | \$275,000 | 16 Oct 2024 |
| | 17a Ashbourne St Herne Hill | 2 | House | \$650,000 | 15 Oct 2024 |
| | 10 Ingrid Ct Herne Hill | 4 | House | \$975,000 | 09 Oct 2024 |

Sold Properties

| Address | | Bedrooms | Туре | Price | Sold |
|---------|------------------------------------|----------|---------------------|-----------|-------------|
| | 3/26 Wirksworth St Herne Hill | 1 | Unit | \$335,000 | 07 Oct 2024 |
| | 12 Bakewell St Herne Hill | 3 | House | \$665,000 | 05 Oct 2024 |
| | 3/26 Fraser St Herne Hill | 1 | House | \$315,000 | 04 Oct 2024 |
| | 7/8 Heytesbury St HERNE HILL | 1 | Unit | \$280,000 | 03 Oct 2024 |
| | 54 Kedleston Rd Herne Hill | 3 | House | \$686,500 | 03 Oct 2024 |
| | 3 / 20 Heytesbury St Herne Hill | 1 | Flat/Unit/Apartment | \$310,000 | 03 Oct 2024 |
| | 1/3 Colville Ct Herne Hill | 2 | Unit | \$416,000 | 18 Sep 2024 |
| | 1a Maurice St Herne Hill | 2 | Townhouse | \$585,000 | 17 Sep 2024 |
| | 22 Buxton Rd Herne Hill | 2 | House | \$705,000 | 17 Sep 2024 |
| | 21 Karoomba Av Herne Hill | 3 | House | \$894,000 | 13 Sep 2024 |
| | 300 Autumn St Herne Hill | 2 | House | \$565,000 | 13 Sep 2024 |
| | 2/3 Matlock St Herne Hill | 2 | Unit | \$390,000 | 09 Sep 2024 |



Geelong Office 205 Pakington Street, Geelong West (03) 5222 7772

jelliscraig.com.au

Data is current as of PDF generation date 01/02/2025

- * Updated Quarterly for the past 12 months
- ^ Updated daily for the past quarter
- ~ Updated daily: 33 recent results.

This publication contains data, analytics, statistics and other information supplied by PROPERTYDATAONLINE PTY LTD (PropertyData). The data provided in this publication is of a general nature and should not be construed as specific advice or relied upon in lieu of appropriate professional advice.

PropertyData relies upon data supplied by third parties and while the data is checked and reviewed, PropertyData does not warrant the accuracy or completeness of the information to the full extent permitted by the law and excludes all loss or damage howsoever arising (including through negligence) in connection with the data supplied by PropertyData. The State of Victoria owns the copyright in the Property Sales Data and reproduction of that data in any way without the consent of the State of Victoria will constitute a breach of the Copyright Act 1968 (cth). The State of Victoria does not warrant the accuracy or completeness of the Property Sales Data and any person using or relying upon such information does so on the basis that the State of Victoria accepts no responsibility or liability whatsoever for any errors, faults, defects or omissions in the information supplied.