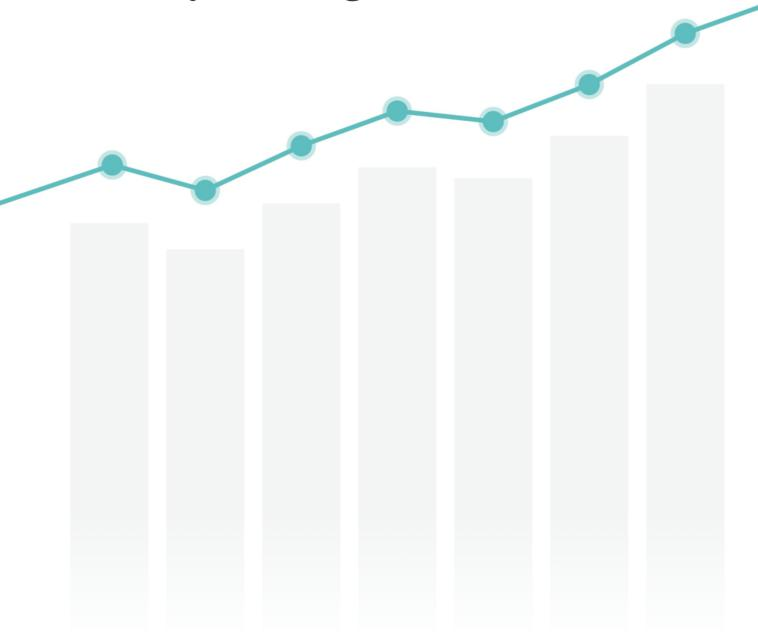
Jellis Craig

KALORAMA

Suburb Report

Know your neighbourhood.



Property Prices

Median House Price

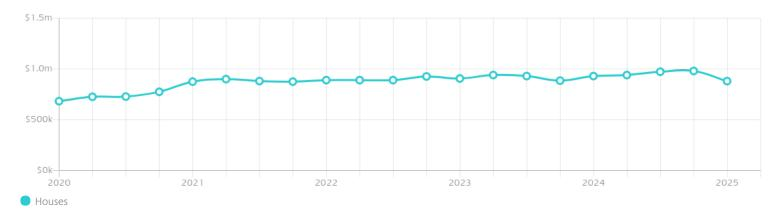
Median

Quarterly Price Change

\$880k

-10.20% \

Quarterly Price Change





1

Surrounding Suburbs


Median House Sale Price

Kilsyth South \$1,200,000
Croydon Hills \$1,155,600
Montrose \$947,500
Mount Dandenong \$900,000
Kalorama \$880,000
Mooroolbark \$873,000
The Basin \$867,500
Lilydale \$867,000
Mount Evelyn \$851,000
Kilsyth \$800,000

Median Unit Sale Price

Kilsyth \$696,500			
Mooroolbark \$644,000			
Lilydale \$610,000			

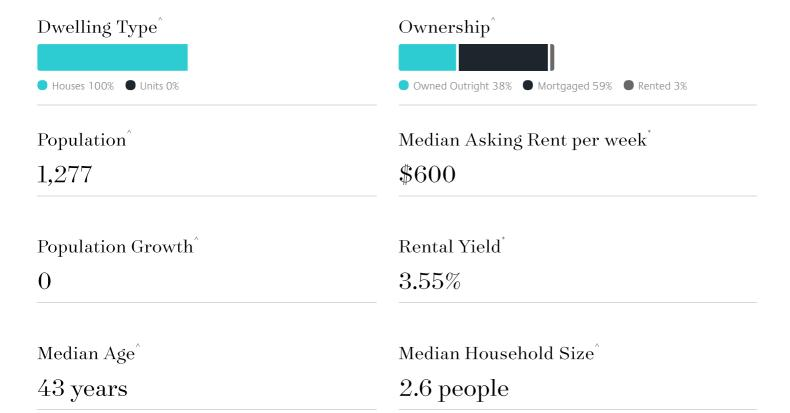
Sales Snapshot



Average Hold Period^{*}

4.7 years

Insights



Sold Properties

Discover a snapshot of the most recent results for this suburb, to view the full 12 months of sales history, please go to jelliscraig.com.au/suburbinsights

Address		Bedrooms	Туре	Price	Sold
	1274 Mt Dandenong Tourist Rd Kalorama	4	House	\$835,000	31 Jan 2025
	80 Inverness Rd Kalorama	3	House	\$795,000	29 Jan 2025
	2 Hands Rd Kalorama	2	House	\$710,000	08 Jan 2025
	112 Inverness Rd Kalorama	3	House	\$730,000	26 Dec 2024
	2 Eileen Av Kalorama	3	House	\$770,000	23 Dec 2024
100	62 Barbers Rd Kalorama	4	House	\$785,000	20 Dec 2024
BELLINGS	53 Falls Rd KALORAMA	5	House	\$1,450,000	05 Oct 2024
	5 Panorama Rd Kalorama	4	House	\$420,000	26 Sep 2024
The second second	1213 Mount Dandenong Tourist Rd Kalorama	4	House	\$980,000	16 Aug 2024
	1213 Mt Dandenong Tourist Rd Kalorama	4	House	\$980,000	16 Aug 2024
	50 Barbers Rd Kalorama	4	House	\$990,000	20 Jul 2024
	5 Bonza Vw Kalorama	3	House	\$725,000	18 Jun 2024

KALORAMA SUBURB REPORT

Sold Properties

Address		Bedrooms	Туре	Price	Sold
	13 Barbers Rd Kalorama	8	House	\$2,650,000	17 Jun 2024
	14 Jeeves Av Kalorama	3	House	\$790,000	12 Jun 2024
	39 Barbers Rd Kalorama	4	House	\$1,005,500	24 May 2024
	1 Kalorama Tce Kalorama	4	House	\$965,000	18 May 2024



jelliscraig.com.au

Data is current as of PDF generation date 01/05/2025

- * Updated Quarterly for the past 12 months
- ^ Updated daily for the past quarter
- ~ Updated daily: 33 recent results.

This publication contains data, analytics, statistics and other information supplied by PROPERTYDATAONLINE PTY LTD (PropertyData). The data provided in this publication is of a general nature and should not be construed as specific advice or relied upon in lieu of appropriate professional advice.

PropertyData relies upon data supplied by third parties and while the data is checked and reviewed, PropertyData does not warrant the accuracy or completeness of the information to the full extent permitted by the law and excludes all loss or damage howsoever arising (including through negligence) in connection with the data supplied by PropertyData. The State of Victoria owns the copyright in the Property Sales Data and reproduction of that data in any way without the consent of the State of Victoria will constitute a breach of the Copyright Act 1968 (cth). The State of Victoria does not warrant the accuracy or completeness of the Property Sales Data and any person using or relying upon such information does so on the basis that the State of Victoria accepts no responsibility or liability whatsoever for any errors, faults, defects or omissions in the information supplied.