Jellis Craig



Suburb Report

Know your neighbourhood.



Property Prices

Median House Price

Median Unit Price

Median

Quarterly Price Change

Median

Quarterly Price Change

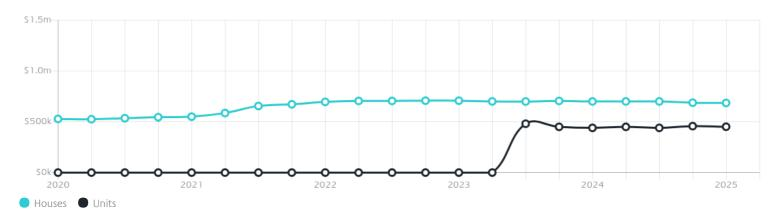
\$685k


-0.36% \

\$451k

-1.31% 🗸

Quarterly Price Change



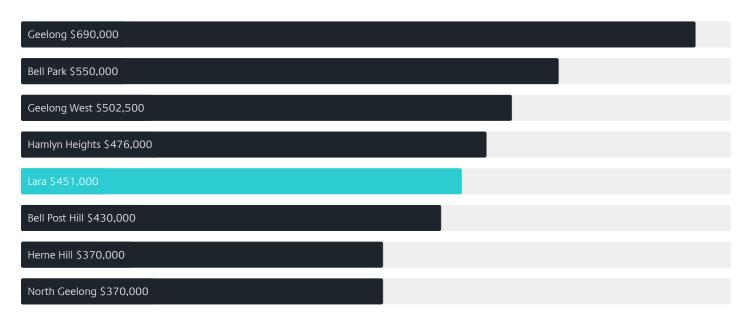


Surrounding Suburbs

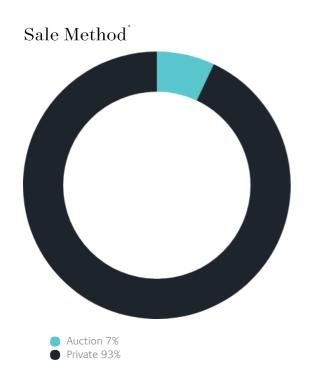
Median House Sale Price

| Manifold Heights \$1,260,000 | |
|------------------------------|--|
| Geelong \$915,000 | |
| Geelong West \$850,000 | |
| Hamlyn Heights \$733,000 | |
| Herne Hill \$700,000 | |
| Lara \$685,000 | |
| Bell Post Hill \$655,000 | |
| North Geelong \$648,500 | |
| Bell Park \$615,000 | |

Median Unit Sale Price



Sales Snapshot



Auction Clearance Rate

50%

Median Days on Market

54 days

Average Hold Period^{*}

6.5 years

Insights

Dwelling Type

Houses 90%
Units 10%

Ownership

Owned Outright 33% Mortgaged 49% Rented 18%

Population [^]

19,014

Median Asking Rent per week*

\$550

Median Age[^]

37 years

Rental Yield*

4.1%

Median Household Size

2.7 people

Sold Properties^a

Discover a snapshot of the most recent results for this suburb, to view the full 12 months of sales history, please go to jelliscraig.com.au/suburbinsights

| Address | | Bedrooms | Туре | Price | Sold |
|--|--------------------------|----------|-----------|-----------|-------------|
| | 1/16 Benjamin Dr Lara | 3 | House | \$570,000 | 30 May 2025 |
| | 4 Gillean Pl Lara | 3 | House | \$610,000 | 30 May 2025 |
| | 48 Patullos Rd Lara | 3 | House | \$668,000 | 28 May 2025 |
| | 5b Newell St Lara | 2 | Townhouse | \$560,000 | 26 May 2025 |
| To the state of th | 5 Birdwood Ct Lara | 3 | House | \$690,000 | 22 May 2025 |
| | 3/23 Rennie St Lara | 3 | Unit | \$510,000 | 21 May 2025 |
| | 6 Yellow Av Lara | 5 | House | \$875,000 | 21 May 2025 |
| | 32 Botanical Dr Lara | 4 | House | \$640,000 | 20 May 2025 |
| | 12 Wingara Dr LARA | 3 | House | \$620,000 | 19 May 2025 |
| | 18 Windsor Ct Lara | 3 | House | \$625,000 | 19 May 2025 |
| | 6 Joshua Ct Lara | 4 | House | \$830,000 | 14 May 2025 |
| | 27 Weerana Way Lara | 4 | House | \$762,000 | 13 May 2025 |

Sold Properties

| Address | | Bedrooms | Туре | Price | Sold |
|---------|------------------------------|----------|-------|-------------|-------------|
| | 19 Springwater Dr Lara | 4 | House | \$825,000 | 10 May 2025 |
| | 21 Andrea Ct LARA | 3 | House | \$675,000 | 08 May 2025 |
| | 10 Fairway Dr Lara | 4 | House | \$1,050,000 | 07 May 2025 |
| | 32 Curletts Rd Lara | 5 | House | \$560,000 | 07 May 2025 |
| | 40 Ohallorans Rd Lara | 4 | House | \$692,000 | 06 May 2025 |
| | 6 Derwent St Lara | 3 | House | \$670,000 | 06 May 2025 |
| | 62-64 Reflections Cr Lara | 4 | House | \$675,000 | 05 May 2025 |
| | 495 Bacchus Marsh Rd Lara | 6 | House | \$1,270,000 | 01 May 2025 |
| | 37 Coridale Blvd Lara | 4 | House | \$885,000 | 01 May 2025 |
| | 30 Leafy St Lara | 4 | House | \$684,000 | 30 Apr 2025 |
| | 33 Citius Cl LARA | 3 | House | \$687,500 | 29 Apr 2025 |
| | 12 Shelduck Ct Lara | 4 | House | \$700,000 | 24 Apr 2025 |

Sold Properties

| Address | | Bedrooms | Туре | Price | Sold |
|---------|----------------------------|----------|-------|-----------|-------------|
| | 8 Hackberry Cl Lara | 4 | House | \$662,500 | 23 Apr 2025 |
| | 29 Majestic Way Lara | 4 | House | \$665,000 | 23 Apr 2025 |
| | 19 Farndale Dr Lara | 4 | House | \$675,000 | 17 Apr 2025 |
| | 14 Rubena Cr Lara | 4 | House | \$740,000 | 17 Apr 2025 |
| | 5 Foot Ct LARA | 4 | House | \$768,000 | 15 Apr 2025 |
| | 1 Newell St Lara | 3 | House | \$640,000 | 15 Apr 2025 |
| 304mt | 13 Skipper St Lara | 0 | Land | \$250,000 | 15 Apr 2025 |
| | 20 Wetherby Cirt Lara | 4 | House | \$680,000 | 14 Apr 2025 |
| | 56 Grand Lakes Way Lara | 4 | House | \$865,000 | 11 Apr 2025 |
| | 13 Sherwood Gr Lara | 3 | House | \$660,000 | 11 Apr 2025 |
| | 6 Newell St Lara | 3 | House | \$562,000 | 08 Apr 2025 |
| | 6 Benjamin Dr Lara | 4 | House | \$645,000 | 08 Apr 2025 |



Geelong Office 205 Pakington Street, Geelong West (03) 5222 7772

jelliscraig.com.au

Data is current as of PDF generation date 01/06/2025

- * Updated Quarterly for the past 12 months
- ^ Updated daily for the past quarter
- ~ Updated daily: 33 recent results.

This publication contains data, analytics, statistics and other information supplied by PROPERTYDATAONLINE PTY LTD (PropertyData). The data provided in this publication is of a general nature and should not be construed as specific advice or relied upon in lieu of appropriate professional advice.

PropertyData relies upon data supplied by third parties and while the data is checked and reviewed, PropertyData does not warrant the accuracy or completeness of the information to the full extent permitted by the law and excludes all loss or damage howsoever arising (including through negligence) in connection with the data supplied by PropertyData. The State of Victoria owns the copyright in the Property Sales Data and reproduction of that data in any way without the consent of the State of Victoria will constitute a breach of the Copyright Act 1968 (cth). The State of Victoria does not warrant the accuracy or completeness of the Property Sales Data and any person using or relying upon such information does so on the basis that the State of Victoria accepts no responsibility or liability whatsoever for any errors, faults, defects or omissions in the information supplied.