

MARIBYRNONG

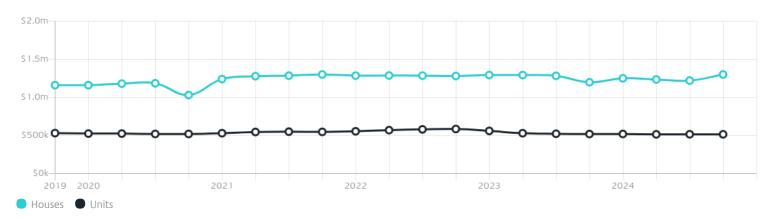
Suburb Report


Know your neighbourhood.

Property Prices

Median House Price		Median Unit Pri	Median Unit Price [*]		
Median	Quarterly Price Change	Median	Quarterly Price Change		
\$1.30m	6.55%↑	\$515k	-0.19%↓		

Quarterly Price Change^{*}





Surrounding Suburbs

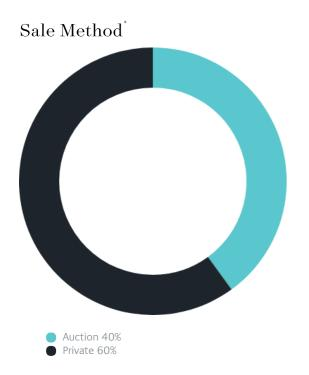
${\rm Median\ House\ Sale\ Price}^{^{*}}$

Travancore \$1,718,500	
Moonee Ponds \$1,590,000	
Ascot Vale \$1,368,000	
Brunswick West \$1,300,000	
Maribymong \$1,300,000	
Seddon \$1,167,500	
Kensington \$1,152,000	
Flemington \$1,100,000	
Footscray \$1,013,000	

${\rm Median}\ {\rm Unit}\ {\rm Sale}\ {\rm Price}^{^*}$

Kensington \$581,100
Moonee Ponds \$580,000
Ascot Vale \$527,500
Seddon \$517,500
Maribymong \$515,000
Brunswick West \$495,000
Footscray \$465,000
Flemington \$396,500
Travancore \$370,000

Sales Snapshot



Auction Clearance Rate 50%

Median Days on Market

41 days

Average Hold Period^{*}

6.8 years

Insights

Dwelling Type [^] Houses 34% Units 66%	Ownership [^] Owned Outright 28% • Mortgaged 37% • Rented 35%
Population	Median Asking Rent per week [*]
12,573	\$600
Population Growth $$	${\rm Rental} \; {\rm Yield}^{^*}$
2.92%	2.56%
$\mathbf{Median}\ \mathbf{Age}^{}$	Median Household Size
36 years	2.4 people

Sold Properties[~]

Discover a snapshot of the most recent results for this suburb, to view the full 12 months of sales history, please go to jelliscraig.com.au/suburbinsights

Address		Bedrooms	Туре	Price	Sold
	17 Rimfire Wlk Maribyrnong	3	Townhouse	\$655,000	21 Jan 2025
	3/37 Middle Rd MARIBYRNONG	2	Townhouse	\$697,000	17 Jan 2025
	215/41-45 Edgewater Blvd Maribyrnong	1	House	\$350,000	13 Jan 2025
	1/125 Raleigh Rd MARIBYRNONG	2	Apartment	\$482,000	10 Jan 2025
	215/45 Edgewater Blvd Maribyrnong	1	Apartment	\$350,000	10 Jan 2025
	6/8 Middle Rd Maribyrnong	2	Apartment	\$410,000	08 Jan 2025
	31/14 Horizon Dr Maribyrnong	2	Townhouse	\$632,500	07 Jan 2025
	403/60 Edgewater Blvd Maribyrnong	2	Apartment	\$560,000	21 Dec 2024
THE	104/334 Gordon St Maribyrnong	1	Apartment	\$296,500	14 Dec 2024
	309/2 La Scala Av Maribyrnong	2	Unit	\$550,000	12 Dec 2024
	207B/2 Wests Rd Maribyrnong	2	Apartment	\$545,000	10 Dec 2024
0	29/4 Wests Rd MARIBYRNONG	2	Apartment	\$435,000	10 Dec 2024

1 9

Sold Properties^{*}

Address		Bedrooms	Туре	Price	Sold
	31 Adori St Maribyrnong	4	Townhouse	\$900,000	09 Dec 2024
	1004/72 Wests Rd Maribyrnong	2	Apartment	\$485,000	09 Dec 2024
	106/12 Thomas Holmes St Maribyrnong	2	Apartment	\$500,000	06 Dec 2024
	4/52 Wests Rd Maribyrnong	2	Townhouse	\$420,000	06 Dec 2024
	11 Parade Sq Maribyrnong	2	Unit	\$575,000	06 Dec 2024
	3 Valnere St Maribyrnong	4	House	\$1,421,000	05 Dec 2024
	31 Eveline Av Maribyrnong	3	House	\$875,000	05 Dec 2024
	18 Wapiti St Maribyrnong	3	Townhouse	\$800,000	04 Dec 2024
	304/45 Edgewater Blvd Maribyrnong	2	Apartment	\$515,000	01 Dec 2024
	29 Chifley Dr Maribyrnong	3	House	\$1,475,000	29 Nov 2024
	213/55 Cumberland Dr Maribyrnong	2	Strata Unit/Flat	\$720,000	28 Nov 2024
	316/55 Cumberland Dr Maribyrnong	2	Apartment	\$645,000	27 Nov 2024

Sold Properties^{*}

Address		Bedrooms	Туре	Price	Sold
	44 Village Way MARIBYRNONG	3	Townhouse	\$650,000	25 Nov 2024
	304/7 Thomas Holmes St Maribyrnong	1	Apartment	\$310,000	23 Nov 2024
	105/8 Horizon Dr Maribyrnong	2	Apartment	\$515,000	21 Nov 2024
	1/52 Middle Rd Maribyrnong	2	Townhouse	\$550,000	20 Nov 2024
BOULTAN SE	513/45 Edgewater Blvd Maribyrnong	1	Apartment	\$360,000	19 Nov 2024
	308/54 La Scala Av Maribyrnong	2	Apartment	\$545,000	19 Nov 2024
	201/12 Thomas Holmes St Maribyrnong	2	Unit	\$510,000	19 Nov 2024
	5/31 Warrs Rd Maribyrnong	2	Townhouse	\$605,000	16 Nov 2024
	10/10 Horizon Dr Maribyrnong	3	Apartment	\$680,000	15 Nov 2024
	202/44 Skyline Dr Maribyrnong	1	Strata Unit/Flat	\$345,000	14 Nov 2024
	16 Waterford Av Maribyrnong	3	House	\$790,000	12 Nov 2024
	2 Merlyn St Maribyrnong	3	House	\$1,100,000	12 Nov 2024



Kensington Office 291 Racecourse Road, Kensington 03 8378 0500

jelliscraig.com.au

Data is current as of PDF generation date 01/02/2025

* Updated Quarterly for the past 12 months

^ Updated daily for the past quarter

~ Updated daily: 33 recent results.

This publication contains data, analytics, statistics and other information supplied by PROPERTYDATAONLINE PTY LTD (PropertyData). The data provided in this publication is of a general nature and should not be construed as specific advice or relied upon in lieu of appropriate professional advice.

PropertyData relies upon data supplied by third parties and while the data is checked and reviewed, PropertyData does not warrant the accuracy or completeness of the information to the full extent permitted by the law and excludes all loss or damage howsoever arising (including through negligence) in connection with the data supplied by PropertyData. The State of Victoria owns the copyright in the Property Sales Data and reproduction of that data in any way without the consent of the State of Victoria will constitute a breach of the Copyright Act 1968 (cth). The State of Victoria does not warrant the accuracy or completeness of the Property Sales Data and any person using or relying upon such information does so on the basis that the State of Victoria accepts no responsibility or liability whatsoever for any errors, faults, defects or omissions in the information supplied.