# Suburb INSIGHTS



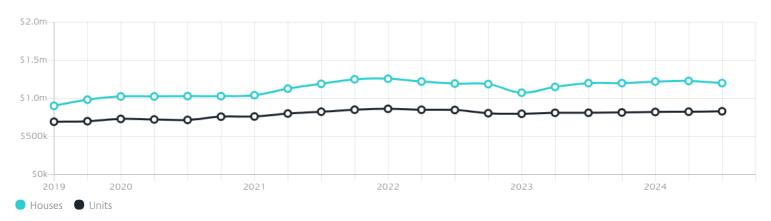
3132 MITCHAM


Data that shapes your suburb.

## Property Prices

Median House Price		Median Unit Price	
Median	Quarterly Price Change	Median	Quarterly Price Change
\$1.20m	-2.28%↓	\$830k	0.60%↑

#### Quarterly Price Change<sup>\*</sup>





# Surrounding Suburbs

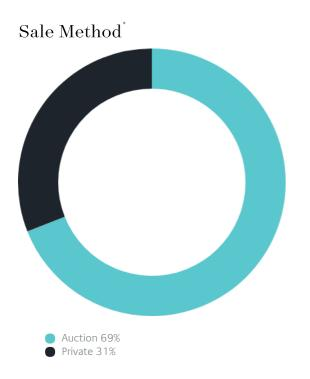
#### $Median \ House \ Sale \ Price^{^*}$

Donvale \$1,656,000	
Doncaster East \$1,630,000	
Vermont South \$1,526,500	
Blackburn \$1,523,500	
Blackburn South \$1,372,500	
Blackburn North \$1,255,000	
Vermont \$1,250,000	
Nunawading \$1,230,000	
Forest Hill \$1,230,000	
Mitcham \$1,200,000	

#### ${\rm Median}\ {\rm Unit}\ {\rm Sale}\ {\rm Price}^{^*}$

Vermont \$965,000
Blackburn North \$950,000
Doncaster East \$944,000
Vermont South \$935,000
Blackburn South \$905,000
Donvale \$850,000
Mitcham \$830,000
Nunawading \$825,000
Forest Hill \$799,000
Blackburn \$731,000

### Sales Snapshot



Auction Clearance Rate<sup>\*</sup> 72.84%

Median Days on Market

26 days

Average Hold Period<sup>\*</sup>

8.0 years

### Insights

Dwelling Type <sup>^</sup> Houses 63% Units 37%	Ownership <sup>^</sup> Owned Outright 37% Mortgaged 38% Rented 24%
Population	Median Asking Rent per week
16,795	\$595
Population $\operatorname{Growth}^{}$	Rental Yield <sup>*</sup>
4.01%	2.59%
Median Age <sup>^</sup>	Median Household Size
39 years	2.5 people

### Sold Properties<sup>~</sup>

### Discover a snapshot of the most recent results for this suburb, to view the full 12 months of sales history, please go to jelliscraig.com.au/suburbinsights

Address		Bedrooms	Туре	Price	Sold
	3/34 Warnes Rd Mitcham	3	Unit	\$850,000	27 Nov 2024
Topsker	20 Mcdowall St Mitcham	5	House	\$1,285,000	26 Nov 2024
	421B/1 Colombo St Mitcham	1	Apartment	\$275,000	25 Nov 2024
	3/15 Harrison St Mitcham	2	Unit	\$800,000	23 Nov 2024
	3/482-484 Mitcham Rd Mitcham	2	Unit	\$648,000	23 Nov 2024
	16/12 Irvine St Mitcham	2	Unit	\$691,000	18 Nov 2024
	8 Sunninghill Ct Mitcham	4	House	\$1,200,000	16 Nov 2024
	431B/1 Colombo St Mitcham	2	Apartment	\$385,000	16 Nov 2024
	26 Collina St Mitcham	4	House	\$1,110,000	15 Nov 2024
	38 Lucknow St Mitcham	3	House	\$1,310,000	13 Nov 2024
	9/64-70 Doncaster East Rd Mitcham	3	Townhouse	\$825,000	12 Nov 2024
	18 Glen Rd Mitcham	5	House	\$2,113,000	09 Nov 2024

1°D

### Sold Properties<sup>\*</sup>

Address		Bedrooms	Туре	Price	Sold
<b>B</b> B	3/33 Carween Av Mitcham	2	Unit	\$700,000	09 Nov 2024
	2/34 Carween Av Mitcham	3	Unit	\$990,000	09 Nov 2024
	14 Creek Rd Mitcham	4	House	\$1,365,000	09 Nov 2024
	10/19-21 Doncaster East Rd MITCHAM	3	Townhouse	\$790,000	08 Nov 2024
N.C.	3/2 Walker Av Mitcham	2	Unit	\$637,500	08 Nov 2024
	2/1 Orient Av Mitcham	5	House	\$1,550,000	08 Nov 2024
	4/24 Creek Rd Mitcham	2	Unit	\$585,000	06 Nov 2024
	4/602 Mitcham Rd Mitcham	2	Unit	\$688,000	02 Nov 2024
	3/5-7 Casella St Mitcham	2	Townhouse	\$755,000	01 Nov 2024
The second second	1/33 Orient Av Mitcham	3	Unit	\$1,060,000	29 Oct 2024
	22 Linlithgow St MITCHAM	4	House	\$1,408,000	26 Oct 2024
	14a Quarry Rd Mitcham	3	House	\$1,200,000	26 Oct 2024

### Sold Properties<sup>\*</sup>

Address		Bedrooms	Туре	Price	Sold
	1/87 Rooks Rd MITCHAM	3	House	\$790,000	26 Oct 2024
The second	66-68 Heatherdale Rd Mitcham	4	House	\$1,655,000	26 Oct 2024
	1/42 Glenburnie Rd Mitcham	4	House	\$1,400,000	25 Oct 2024
	4/42 Glenburnie Rd Mitcham	4	Townhouse	\$1,270,000	24 Oct 2024
	7 Davison St Mitcham	4	House	\$1,365,000	24 Oct 2024
	3/42 Glenburnie Rd Mitcham	4	House	\$1,255,000	24 Oct 2024
	219B/1 Colombo St Mitcham	1	Apartment	\$295,000	24 Oct 2024
	20 Haddon Ct Mitcham	4	House	\$1,135,000	21 Oct 2024
	13 Reserve Av Mitcham	4	House	\$1,505,500	20 Oct 2024
	1/63 Orient Av MITCHAM	3	Unit	\$1,157,000	19 Oct 2024
	2/14 Langford Av Mitcham	4	Townhouse	\$1,235,000	17 Oct 2024
	1 Tirana St Mitcham	3	House	\$1,100,000	15 Oct 2024



Whitehorse Office 166 Whitehorse Road, Blackburn 03 9908 5700

jelliscraig.com.au

Data is current as of PDF generation date 01/12/2024

\* Updated Quarterly for the past 12 months

^ Updated daily for the past quarter

~ Updated daily: 33 recent results.

This publication contains data, analytics, statistics and other information supplied by PROPERTYDATAONLINE PTY LTD (PropertyData). The data provided in this publication is of a general nature and should not be construed as specific advice or relied upon in lieu of appropriate professional advice.

PropertyData relies upon data supplied by third parties and while the data is checked and reviewed, PropertyData does not warrant the accuracy or completeness of the information to the full extent permitted by the law and excludes all loss or damage howsoever arising (including through negligence) in connection with the data supplied by PropertyData. The State of Victoria owns the copyright in the Property Sales Data and reproduction of that data in any way without the consent of the State of Victoria will constitute a breach of the Copyright Act 1968 (cth). The State of Victoria does not warrant the accuracy or completeness of the Property Sales Data and any person using or relying upon such information does so on the basis that the State of Victoria accepts no responsibility or liability whatsoever for any errors, faults, defects or omissions in the information supplied.